



# 82 Compensated

### **SPECIFICATIONS**

- 316L SS Pressure Sensor
- 19mm Diameter Package
- 0 100mV Output
- Absolute and Gage
- Temperature Compensated

The 82 compensated is a 19 mm small profile, media compatible, piezoresistive silicon pressure sensor packaged in a 316L stainless steel housing. The 82 compensated can be configured for o-ring mounting or threaded process fittings and is designed for OEM applications where compatibility with corrosive media is required.

The sensing package utilizes silicone oil to transfer pressure from the 316L stainless steel diaphragm to the sensing element. A ceramic substrate is attached to the package that contains lasertrimmed resistors for temperature compensation and offset correction. An additional laser-trimmed resistor is included which can be used to adjust an external differential amplifier and provide span interchangeability to within  $\pm 1\%$ .

Please refer to the 82 uncompensated and constant voltage datasheets for more information on different features of the 82.

# FEATURES

- O-Ring Mount/Threaded Process Fittings
- -40<sup>o</sup>C to +125<sup>o</sup>C Operating Temperature Range
- ±0.2% Pressure Non Linearity
- 1.0% Interchangeable Span
- (provided by gain set resistor)
- Solid State Reliability

### **APPLICATIONS**

- Medical Instruments
- Process Control
- Fresh & Waste Water Measurements
- Partial Vacuum Gas Measurement
- Pressure Transmitters
- Tank Level Systems (RV & Industrial)

### STANDARD RANGES

Range	psia	psig
0 to 1		•
0 to 5	*	<b>*</b>
0 to 15	*	•
0 to 30	*	*
0 to 50	*	•
0 to 100	*	*
0 to 300	*	•
0 to 500	•	•

# PERFORMANCE SPECIFICATIONS

### Supply Current: 1.5mA

Ambient Temperature: 25°C (unless otherwise specified)

	001PSI		005PSI			≥015PSI			UNITS	NOTEO	
PARAMETERS	MIN	TYP	MAX	MIN	TYP	МАХ	MIN	TYP	МАХ	UNITS	NOTES
Span	50	100	150	50	100	150	75	100	150	mV	1
Zero Pressure Output	-2	0	2	-2	0	2	-1	0	1	mV	
Pressure Non Linearity	-0.3		0.3	-0.2		+0.2	-0.1		0.1	%Span	2
Pressure Hysteresis	-0.10	±0.02	0.10	-0.10	±0.02	0.10	-0.05	±0.02	0.05	%Span	
Repeatability		±0.02			±0.02			±0.02		%Span	
Input Resistance	2.5	5.0	6.5	2.5	5.0	6.5	3.8		5.8	KΩ	
Output Resistance	4.0		7.0	4.0		7.0	4.0		6.0	KΩ	
Thermal Hysteresis – Span	-0.25	±0.05	0.25	-0.25	±0.05	0.25	-0.25	±0.05	+0.25	%Span	3
Thermal Hysteresis – Offset	-0.25	±0.05	0.25	-0.25	±0.05	0.25	-0.25	±0.05	+0.25	%Span	3
Temperature Error – Span	-1.0		1.0	-1.0		1.0	-0.75		0.75	%Span	3
Temperature Error – Offset	-1.0		1.0	-1.0		1.0	-0.5		0.5	%Span	3, 9
Long Term Stability – Span		±0.10			±0.10			±0.10		%Span	4
Long Term Stability – Offset		±0.25			±0.25			±0.10		%Span	4
Supply Current	0.5	1.5	2.0	0.5	1.5	2.0	0.5	1.5	2.0	mA	
Insulation Resistance (50Vdc)	50			50			50			MΩ	5
Output Noise (10Hz to 1KHz)		1			1			1		uV p-p	
Response Time (10% to 90%)		0.1			0.1			0.1		ms	
Pressure Overload			10x			Зx			Зx	Rated	6
Pressure Burst			12x			4x			4x	Rated	
Operating Temperature	-20		+70	-20		+70	-40		+125	°C	
Compensated Temperature	0		+50	0		+70	-20		+85	°C	
Storage Temperature	-50		+125	-50		+125	-50		+125	°C	7
Media – Pressure Port	Liquids and Gases compatible with 316L Stainless Steel and Buna-N										8
Media – Reference Port	Compatible with Silicon, Pyrex, Gold, Fluorosilicone RTV and 316L Stainless Steel										

### Notes

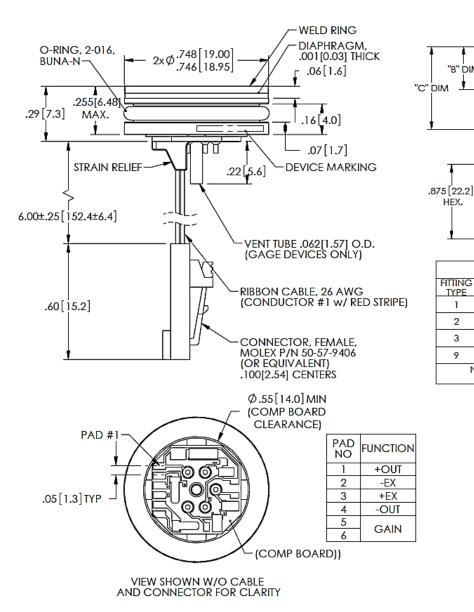
- Ratiometric to supply current. 1.
- 2. Best fit straight line.

Maximum temperature error within the compensated temperature range with respect to 25°C. 3.

- Long term stability over a one year period with constant current and temperature. 4.
- 5. Minimum resistance between case and pins.
- 10 psi maximum for 1 psi devices. 6.
- Maximum temperature range for product with standard cable and connector is -20°C to +105°C. 7.
- Gage units not recommended for high vacuum applications. For high vacuum applications consult factory. 8.
- Temperature Error Offset for 15psi is -0.75 to 0.75 and >15psi is -0.5 to 0.5. 9.

# **DIMENSIONS**

Dimensions are in inches [mm]





PROCESS FITTING OPTIONS

n 60

FITTING TABLE

'A' DIM

1/4-18 NPT

1/8-27 NPT

7/16-20 UNF

1/4-19 BSP

NOTE: FITTING TYPE '1' ASSEMBLT SHOWN ALL DIMS ARE FOR REFERENCE.

MEMS

P/N

IC-7152

IC-D00510

IC-D00511

IC-D00512

"B" DIM

1

HEX.

FITTING

TYPE

1 2

3

9

'A' DIM SEE FITTING TABLE

'C' DIM

.98[24.9]

.95[24.1]

.80[20.3]

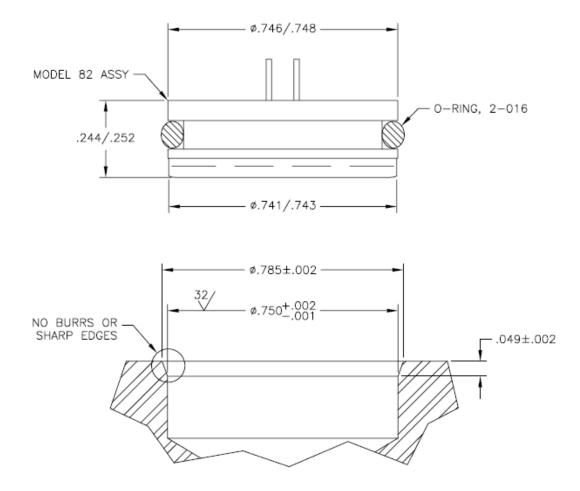
'B' DIM

.50[12.7]

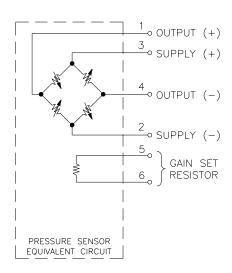
.47[11.9]

.33[8.4]

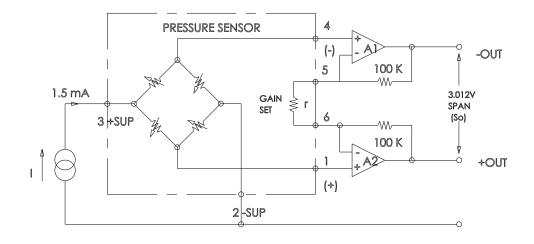
.45[11.4] .93[23.3]



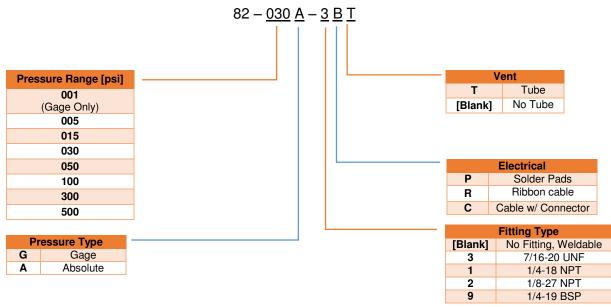
CONNECTIONS



# APPLICATION SCHEMATIC



### ORDERING INFORMATION



Refer to Fitting Table for more information

#### **NORTH AMERICA**

Measurement Specialties, Inc., a TE Connectivity Company Tel: 800-522-6752 Email: <u>customercare.frmt@te.com</u>

### EUROPE

Measurement Specialties (Europe), Ltd., a TE Connectivity Company Tel: +31 73 624 6999 Email: customercare.lcsb@te.com

#### ASIA

Measurement Specialties (China), Ltd., a TE Connectivity Company Tel: 0400-820-6015 Email: customercare.shzn@te.com

#### TE.com/sensorsolutions

Measurement Specialties, Inc., a TE Connectivity company.

Measurement Specialties, TE Connectivity, TE Connectivity (logo) and EVERY CONNECTION COUNTS are trademarks. All other logos, products and/or company names referred to herein might be trademarks of their respective owners.

The information given herein, including drawings, illustrations and schematics which are intended for illustration purposes only, is believed to be reliable. However, TE Connectivity makes no warranties as to its accuracy or completeness and disclaims any liability in connection with its use. TE Connectivity's obligations shall only be as set forth in TE Connectivity's Standard Terms and Conditions of Sale for this product and in no case will TE Connectivity be liable for any incidental, indirect or consequential damages arising out of the sale, resale, use or misuse of the product. Users of TE Connectivity products should make their own evaluation to determine the suitability of each such product for the specific application.

© 2015 TE Connectivity Ltd. family of companies All Rights Reserved.



Page 7

# **Mouser Electronics**

Authorized Distributor

Click to View Pricing, Inventory, Delivery & Lifecycle Information:

TE Connectivity:

<u>82-030G-C</u> <u>82-030A-C</u> <u>82CV-015G-R</u> <u>82CV-005G-R</u> <u>82CV-100A-R</u> <u>82CV-300G-R</u> <u>82-050G-RT</u> <u>82-015G-C</u> <u>82-300A-C</u> <u>82-300G-C</u> <u>82-100G-C</u> <u>82-005G-RT</u> <u>82-015G-R</u>