

Ultra Low Jitter PLL Crystal Oscillator 5.0 x 3.2mm

2.5V/3.3V CMOS XO

JX501



5.0 x 3.2mm Ceramic SMD

Product Features

- Very low phase jitter 0.8ps RMS typical
- Thicker crystal for improved reliability
- Low supply current 45mA max.
- Industrial Temperature Range
- Pb-free & RoHS compliant
- Fast lead time

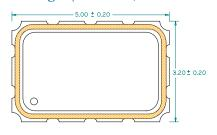
Product Description

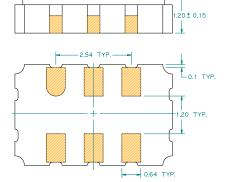
The JX501 XO series is a high performance CMOS crystal oscillator family with very low jitter performance. It supports various options including wider frequency range, 2.5V/3.3V voltage, and various stabilities. It is designed to meet the clock source specifications for communication systems, and other high performance equipment.

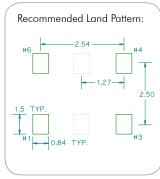
Applications

- Networking systems
- Servers and storage systems
- Profession video equipments
- Test and measurement
- FPGA/ASIC clock generation

Package: (Scale: none, Dimensions are in mm)








*Note: pads 2 and 5 are optional (shown as dotted lines). XO's are designed to fit on industry standard, 4 pad layouts.

Pin Functions:

Pin	Function				
1	OE Function				
2	N/C				
3	Ground				
4	Output				
5	N/C				
6	$V_{ m DD}$				

^{*}Extended high frequency power decoupling is recommended (see test circuit for minimum recommendation). To ensure optimal performance, do not route RF traces beneath the

Part Ordering Information:



JX501

SaRonix-eCera [™] is a Pericom® Semiconductor company • US: +1-408-435-0800 TW: +886-3-4518888





Ultra Low Jitter PLL Crystal Oscillator 5.0 x 3.2mm

Electrical Performance

Parameter	Min.	Тур.	Max.	Units	Notes		
Output Frequency	10		212.5	MHz			
C 1 V I	3.135	3.3	3.465	X7	C		
Supply Voltage	2.375	2.5	2.5 2.625 V	V	See ordering options		
Supply Current, Output Enabled			45	mA			
Supply Current, Output Disabled only			20	mA			
Frequency Stability			±50	ppm	See ordering options		
Operating Temperature Range	-40		+85	°C	See ordering options		
Output Logic 0, V _{OL}			0.4	V			
Output Logic 1, V _{OH}	V _{DD} -0.4			V			
Output Load			15	pF			
Duty Cycle	45		55	%	Measured 50% V _{DD}		
Rise and Fall Time		800	1600	ps	Measured 20/80% of waveform		
Jitter, Phase RMS (1-σ)		0.8		ps	12kHz to 20 MHz frequency band		
Jitter, pk-pk $V_{DD} = 3.3V$		20	40	ng.	100 000 randam mariada		
Jitter, pk-pk $V_{DD} = 2.5V$		40	50	ps	100,000 random periods		

- Stability includes all combinations of operating temperature, load changes, rated input (supply) voltage changes, initial calibration tolerance (25°C), aging (1 year at 25°C average effective ambient temperature), shock and vibration.
- For specifications othere than those listed, please contact sales.

Output Enable / Disable Function

Parameter	Min.	Тур.	Max.	Units	Notes
Input Voltage (pin 1), Output Enable	0.7 V _{DD}			V	or open
Input Voltage (pin 1), Output Disable (low power standby)			0.3 V _{DD}	V	Output is Hi-Z
Internal Pullup Resistance		51		$k\Omega$	
Output Disable Delay			200	ns	
Output Enable Delay			200	ns	
Start up Time			10	ms	

Absolute Maximum Ratings

Parameter	Min.	Тур.	Max.	Units	Notes
Storage Temperature	-55		+125	°C	

For the latest product information visit: http://www.pericom.com/products/crystals-and-crystal-oscillators/hiflex-xo/?part=JX501

For test circuit go to: http://www.pericom.com/pdf/sre/tc_6pcmos.pdf

For soldering reflow profile and reliability test ratings go to: http://www.pericom.com/pdf/sre/reflow.pdf

For tape and reel information go to: http://www.pericom.com/pdf/sre/tr_5032_xo.pdf



JX501

10/30/12

Mouser Electronics

Authorized Distributor

Click to View Pricing, Inventory, Delivery & Lifecycle Information:

Diodes Incorporated: JX5011C0056.000000