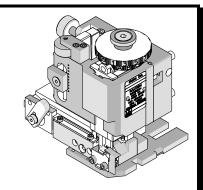


FineAdjust Applicator Applicator Tooling Specification Sheet Order No. 63901-7100



FEATURES

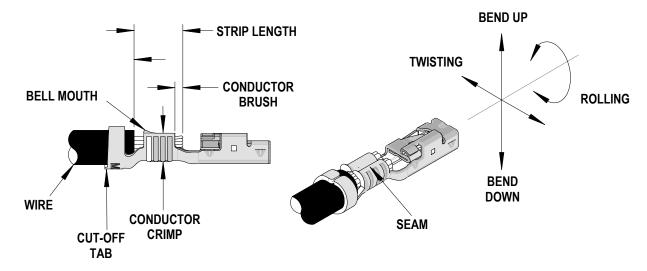
- Quick punch removal with the push of a button for fast and easy tooling change
- Applicator designed to industry standard mounting and shut height 135.80mm (5.346")
- Quick set-up time; plus the crimp height, track and feed adjustments can be set without removing the applicator from the press
- Fine adjustment allows users to achieve target with little effort by adjusting in increments of .015mm (.0006") for conductor crimp height and .063mm (.0025") for insulation height
- Independent adjustment rings allow users to quickly adjust the conductor or insulation crimp height without affecting each other
- Directly adapts to most automatic wire processing machines

SCOPE

Products: 2.80mm (.110") Pitch UCC2 Receptacle Terminal, 1.50-2.50 mm² metric wire.

Terminal	Terminal	Wire Size	and Type	×Insulatio	n Diameter	Strip L	Strip Length	
Series No.	Order No.	mm²	Type	mm	ln.	mm	ln.	
98898	98898-1019	1.50	IR	2.10-3.00	.082118	4.50	.177	
30030	30030-1013	2.50	IR	2.10-3.00	.082118	4.50	.177	
★ See crimp specification for the individual Insulation Diameter.								

DEFINITION OF TERMS



Doc No. ATS-639017100 Release Date: 11-21-09 **UNCONTROLLED COPY** Page 1 of 5

Revision: B Revision Date: 11-21-09

CRIMP SPECIFICATION

Terminal Series No.	Bell n	nouth	Cut-off Tak	Maximum	▶ Condu	Conductor Brush		
Terminal Series No.	mm	ln.	mm	ln.	mm	ln.		
98898 0.05-1.00		.002039	0.30	.012	0.20-1.50	.008059		
Not to exceed above the conductor crimp height.								

Terminal	Bend up Bend down		Twist	Roll	Punch Width (Ref)			ef)	Seam	
Series No.	Degree		Degree		Conductor		Insulation		Seam shall not be	
Series No.					mm	ln	mm	ln	open and no wire allowed	
98898	3	3	5	3	2.50	.098	4.50	.177	out of the crimping area	

After crimping, the crimp profiles should measure the following:

	Wire Size		Condu	Pull Force Minimum			
Terminal Series No.	Wile Size	Crimp Height		Crimp Wi	dth (Ref.)	Full Force Williamum	
	mm ²	mm	ln.	mm	ln.	N	Lb.
98898	1.50	1.75-1.85	.069073	2.50	.089	155.0	34.85
30030	2.50	1.95-2.05	.077081	2.50	.089	235.0	52.83

							Insul	ation		
Terminal Series No.	Wire Size	×Insulatio	n Diameter	Single Wire Seal		Crimp Height (Ref)		Crimp Width (Ref.)		
	mm²	mm	ln.	Order No.	Color	mm	ln.	mm	ln.	
98898	1.50	2.00-2.80	.079110	0984921175	0094021175 Cross	Green	4.35-4.65	.171183	4.50-4.70	.177185
	2.50	2.00-2.80	.079110		Green	4.35-4.65	.171183	4.50-4.70	.177185	

▶ Tool Qualification Notes:

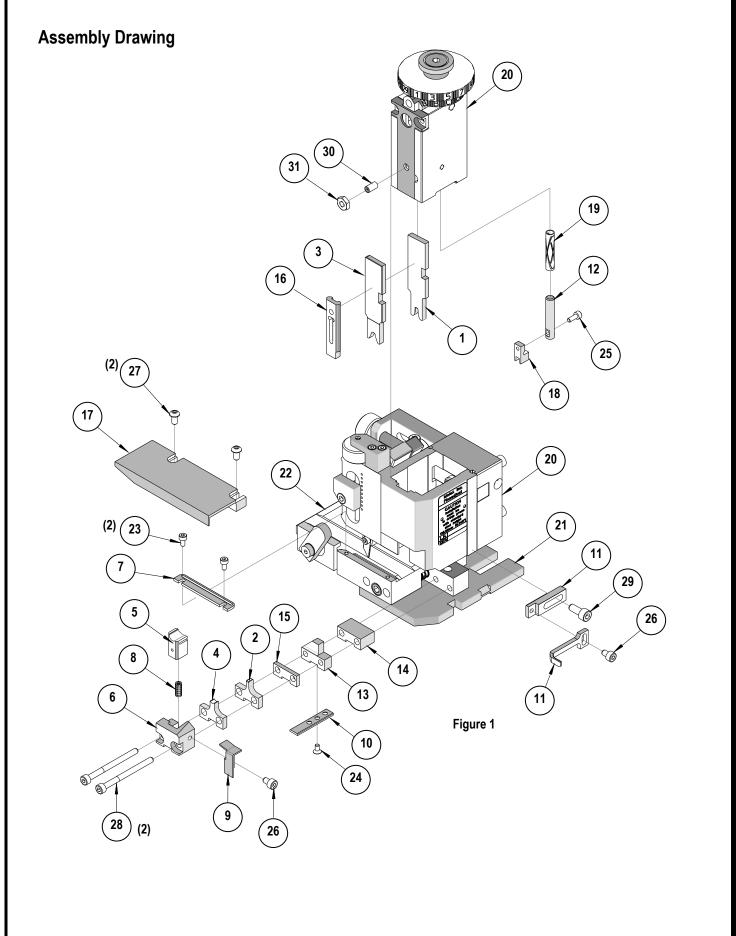
- 1. Pull Force should be measured with no influence from the insulation crimp.
- 2. The above specifications are guidelines to an optimum crimp.

UNCONTROLLED COPY Doc No. ATS-639017100 Page 2 of 5 Release Date: 11-21-09 Revision: B

PARTS LIST

	Fine Adjust Applicator 63901-7100								
Item	Order No Engineering No. Description								
		Perish	nable Tooling	·					
	63901-7170	63901-7170	Tool Kit (All "Y" Items)	REF					
1	63457-0067	63457-0067	Conductor Punch	1 Y					
2	63455-0092	63455-0092	Conductor Anvil	1 Y					
3	63454-0110	63454-0110	Insulation Punch	1 Y					
4	63456-0074	63456-0074	Insulation Anvil	1 Y					
5	63443-0037	63443-0037	Cut-Off Plunger	1 Y					
6	63443-0038	63443-0038	Front Plunger Retainer	1 Y					
			Components						
7	11-18-4083	60707-8	Feed Guide	1					
8	11-24-1067	4996-4	Cut-off Plunger Spring	1					
9	63443-0009	63443-0009	Scrap Chute	1					
10	63443-0024	63443-0024	Key	1					
11	63443-0090	63443-0090	Wire Stop	1					
12	63443-0093	63443-0093	Shank	1					
13	63443-1716	63443-1716 18.60mm Height Spacer		1					
14	63443-2214	63443-2214	14.00mm Spacer	1					
15	63443-2301	63443-2301	3.05mm Spacer	1					
16	63443-2804	63443-2804	Front Plunger Striker	1					
17	63443-6130	63443-6130	Rear Cover	1					
18	63443-7113	63443-7113	Terminal Hold Down	1					
19	63600-3378	63600-3378	Hold Down Spring	1					
			Frame						
20	63800-4901	63800-4901	Тор	1					
21	63801-3281	63801-3281	Base	1					
22	63801-4650	63801-4650	Track	1					
			ardware	T					
23	N/A	N/A	M3 by 6 Long SHCS	2**					
24	N/A	N/A	M3 by 6 Long FHCS	1**					
25	N/A	N/A	M3 by 8 Long SHCS	1**					
26	N/A	N/A	M4 by 6 Long SHCS	2**					
27	N/A	N/A	M4 by 12 Long BHCS	2**					
28	N/A	N/A	M4 by 50 Long SHCS	2**					
29	N/A	N/A	M5 by 12 Long SHCS	1**					
30	N/A	N/A	#10-32 by 3/8"Long Flat Point SSS	1**					
31	N/A	N/A	#10-32 Hex Jam Nut	1**					
**	** Available from an industrial supply company such as MSC (1-800-645-7270).								

UNCONTROLLED COPY Page 3 of 5 Doc No. ATS-639017100 Release Date: 11-21-09 Revision: B



Doc No. ATS-639017100 Revision: B Release Date: 11-21-09 Revision Date: 11-21-09

NOTES

- 1. Molex recommends an extra perishable tooling kit be maintained at your facility.
- 2. Verify tooling alignment by manually cycling the press and Applicator before crimping under power. Check that all screws are tight.
- 3. Slugs, Terminals, Dirt and Oil should be kept clear of work area.
- 4. Wear safety glasses at all times.
- 5. For recommended maintenance refer to the FineAdjust Manual.

CAUTION: This applicator should only be used in a press with a shut height of 135.80 mm (5.346"). Tooling damage could result at a lower setting.

CAUTION: To prevent injury never operate this Applicator without the guards supplied with the press or wire-processing machine in place. Reference the press or wire processing manufacturer's instruction manual.

CAUTION: Molex crimp specifications are valid only when used with Molex terminals, applicators and tooling.

Americas Headquarters Lisle, Illinois 60532 U.S.A. 1-800-78MOLEX amerinfo@molex.com Far East North Headquarters Yamato, Kanagawa, Japan 81-462-65-2324 feninfo@molex.com Far East South Headquarters
Jurong, Singapore
65-6-268-6868
fesinfo@molex.com

European Headquarters Munich, Germany 49-89-413092-0 eurinfo@molex.com Corporate Headquarters 2222 Wellington Ct. Lisle, IL 60532 U.S.A. 630-969-4550 Fax: 630-969-1352

Visit our Web site at http://www.molex.com

Doc No. ATS-639017100 Release Date: 11-21-09 **UNCONTROLLED COPY** Page 5 of 5 Revision: B Revision Date: 11-21-09

Mouser Electronics

Authorized Distributor

Click to View Pricing, Inventory, Delivery & Lifecycle Information:

Molex:

63443-7113 63901-7170