RMPG06A, RMPG06B, RMPG06D, RMPG06G, RMPG06J, RMPG06K



www.vishay.com

Vishay General Semiconductor

Miniature Fast Switching Plastic Rectifier



PRIMARY CHARACTERISTICS							
I _{F(AV)}	1.0 A						
V _{RRM}	50 V, 100 V, 200 V, 400 V, 600 V, 800 V						
I _{FSM}	40 A						
t _{rr}	150 ns, 200 ns, 250 ns						
V _F	1.3 V						
I _R	5.0 µA						
T _J max.	150 °C						
Package	MPG06						
Diode variation	Single die						

FEATURES

- Glass passivated pellet chip junction
- Fast switching for high efficiency
- Low leakage current, typical I_{R} less than 0.1 μA
- High forward surge capability
- Solder dip 275 °C max. 10 s, per JESD 22-B106 COMPLIANT
- AEC-Q101 qualified
- Material categorization: for definitions of compliance please see <u>www.vishay.com/doc?99912</u>

TYPICAL APPLICATIONS

For use in fast switching rectification of power supply, inverters, converters, and freewheeling diodes for consumer, automotive, and telecommunication.

MECHANICAL DATA

Case: MPG06, molded epoxy over passivated chip

Molding compound meets UL 94 V-0 flammability rating Base P/N-E3 - RoHS-compliant, commercial grade Base P/NHE3_X - RoHS-compliant and AEC-Q101 qualified ("_X" denotes revision code e.g. A, B,)

Terminals: Matte tin plated leads, solderable per J-STD-002 and JESD 22-B102

E3 suffix meets JESD 201 class 1A whisker test, HE3 suffix meets JESD 201 class 2 whisker test

Polarity: Color band denotes cathode end

MAXIMUM RATINGS ($T_A = 25 \text{ °C}$ unless otherwise noted)								
PARAMETER	SYMBOL	RMPG06A	RMPG06B	RMPG06D	RMPG06G	RMPG06J	RMPG06K	UNIT
Maximum repetitive peak reverse voltage	V _{RRM}	50	100	200	400	600	800	V
Maximum RMS voltage	V _{RMS}	35	70	140	280	420	560	V
Maximum DC blocking voltage	V _{DC}	50	100	200	400	600	800	V
Maximum average forward rectified current 0.375" (9.5 mm) lead length at $T_A = 25 \text{ °C}$	I _{F(AV)}	1.0						A
Peak forward surge current 8.3 ms single half sine-wave superimposed on rated load	I _{FSM}	м 40						А
Operating junction and storage temperature range	T _J , T _{STG}	G -55 to +150						°C

(Pb)

RoHS

RMPG06A, RMPG06B, RMPG06D, RMPG06G, RMPG06J, RMPG06K

www.vishay.com

Vishay General Semiconductor

ELECTRICAL CHARACTERISTICS ($T_A = 25 \text{ °C}$ unless otherwise noted)										
PARAMETER	TEST CONDITIONS SY		SYMBOL	RMPG06A	RMPG06B	RMPG06D	RMPG06G	RMPG06J	RMPG06K	UNIT
Maximum instantaneous forward voltage	1.0 A		V _F	1.3					v	
Maximum DC reverse current		T _A = 25 °C		5.0						
at rated DC blocking voltage		T _A = 125 °C	I _R		50					μA
Typical reverse recovery time	I _F = 0.5 I _{rr} = 0.2	A, I _R = 1.0 A, 5 A	t _{rr}	150 200 250				250	ns	
Typical junction capacitance	4.0 V, 1	MHz	CJ	6.6				pF		

THERMAL CHARACTERISTICS ($T_A = 25 \text{ °C}$ unless otherwise noted)								
PARAMETER SYMBOL RMPG06A RMPG06B RMPG06D RMPG06G RMPG06J RMPG06K						RMPG06K	UNIT	
Typical thermal resistance	R _{0JA} ⁽¹⁾	67						°C/W
Typical thermal resistance	R _{0JL} ⁽¹⁾	30						0/11

Note

(1) Thermal resistance from junction to ambient and from junction to lead at 0.375" (9.5 mm) lead length, PCB mounted with 0.22" x 0.22" (5.5 mm x 5.5 mm) copper pads

ORDERING INFORMATION (Example)								
PREFERRED P/N	UNIT WEIGHT (g)	PREFERRED PACKAGE CODE	BASE QUANTITY	DELIVERY MODE				
RMPG06J-E3/54	0.202	54	5500	13" diameter paper tape and reel				
RMPG06J-E3/73	0.202	73	3000	Ammo pack packaging				
RMPG06JHE3_A/54 (1)	0.202	54	5500	13" diameter paper tape and reel				
RMPG06JHE3_A/73 ⁽¹⁾	0.202	73	3000	Ammo pack packaging				

Note

⁽¹⁾ AEC-Q101 qualified

RATINGS AND CHARACTERISTICS CURVES (T_A = 25 °C unless otherwise noted)

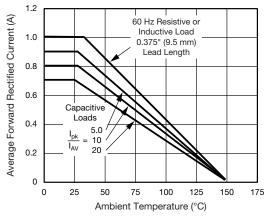


Fig. 1 - Forward Current Derating Curve

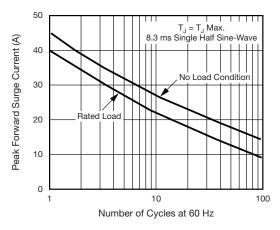


Fig. 2 - Maximum Peak Forward Surge Current

Revision: 20-Apr-16

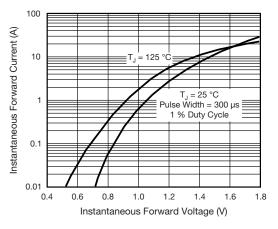
2

Document Number: 88706

For technical questions within your region: <u>DiodesAmericas@vishay.com</u>, <u>DiodesAsia@vishay.com</u>, <u>DiodesEurope@vishay.com</u> THIS DOCUMENT IS SUBJECT TO CHANGE WITHOUT NOTICE. THE PRODUCTS DESCRIBED HEREIN AND THIS DOCUMENT ARE SUBJECT TO SPECIFIC DISCLAIMERS, SET FORTH AT <u>www.vishay.com/doc?91000</u>

RMPG06A, RMPG06B, RMPG06D, RMPG06G, RMPG06J, RMPG06K

Vishay General Semiconductor



www.vishay.com

ISHA

Fig. 3 - Typical Instantaneous Forward Characteristics

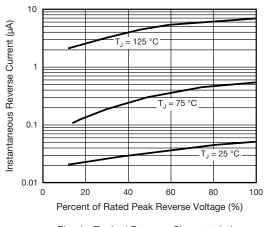


Fig. 4 - Typical Reverse Characteristics

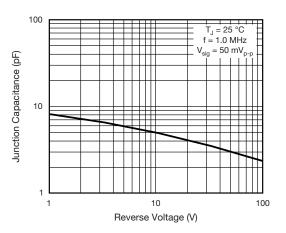


Fig. 5 - Typical Junction Capacitance

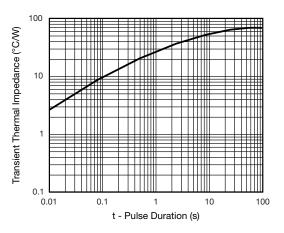
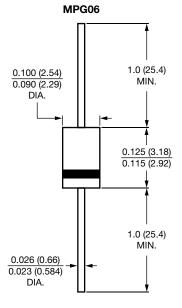


Fig. 6 - Typical Transient Thermal Impedance

PACKAGE OUTLINE DIMENSIONS in inches (millimeters)



Revision: 20-Apr-16 3 Document Number: 88706 For technical questions within your region: <u>DiodesAmericas@vishay.com</u>, <u>DiodesAsia@vishay.com</u>, <u>DiodesEurope@vishay.com</u> THIS DOCUMENT IS SUBJECT TO CHANGE WITHOUT NOTICE. THE PRODUCTS DESCRIBED HEREIN AND THIS DOCUMENT ARE SUBJECT TO SPECIFIC DISCLAIMERS, SET FORTH AT <u>www.vishay.com/doc?91000</u>



Vishay

Disclaimer

ALL PRODUCT, PRODUCT SPECIFICATIONS AND DATA ARE SUBJECT TO CHANGE WITHOUT NOTICE TO IMPROVE RELIABILITY, FUNCTION OR DESIGN OR OTHERWISE.

Vishay Intertechnology, Inc., its affiliates, agents, and employees, and all persons acting on its or their behalf (collectively, "Vishay"), disclaim any and all liability for any errors, inaccuracies or incompleteness contained in any datasheet or in any other disclosure relating to any product.

Vishay makes no warranty, representation or guarantee regarding the suitability of the products for any particular purpose or the continuing production of any product. To the maximum extent permitted by applicable law, Vishay disclaims (i) any and all liability arising out of the application or use of any product, (ii) any and all liability, including without limitation special, consequential or incidental damages, and (iii) any and all implied warranties, including warranties of fitness for particular purpose, non-infringement and merchantability.

Statements regarding the suitability of products for certain types of applications are based on Vishay's knowledge of typical requirements that are often placed on Vishay products in generic applications. Such statements are not binding statements about the suitability of products for a particular application. It is the customer's responsibility to validate that a particular product with the properties described in the product specification is suitable for use in a particular application. Parameters provided in datasheets and / or specifications may vary in different applications and performance may vary over time. All operating parameters, including typical parameters, must be validated for each customer application by the customer's technical experts. Product specifications do not expand or otherwise modify Vishay's terms and conditions of purchase, including but not limited to the warranty expressed therein.

Except as expressly indicated in writing, Vishay products are not designed for use in medical, life-saving, or life-sustaining applications or for any other application in which the failure of the Vishay product could result in personal injury or death. Customers using or selling Vishay products not expressly indicated for use in such applications do so at their own risk. Please contact authorized Vishay personnel to obtain written terms and conditions regarding products designed for such applications.

No license, express or implied, by estoppel or otherwise, to any intellectual property rights is granted by this document or by any conduct of Vishay. Product names and markings noted herein may be trademarks of their respective owners.

Mouser Electronics

Authorized Distributor

Click to View Pricing, Inventory, Delivery & Lifecycle Information:

Vishay:

 RMPG06B-E3/3
 RMPG06B-E3/4
 RMPG06B-E3/51
 RMPG06B-E3/53
 RMPG06B-E3/54
 RMPG06BHE3/54
 RMPG06D-E3/100
 RMPG06D-E3/23
 RMPG06D-E3/3
 RMPG06D-E3/4
 RMPG06D-E3/50

 RMPG06D-E3/51
 RMPG06D-E3/53
 RMPG06D-E3/54
 RMPG06D-E3/53
 RMPG06D-E3/54
 RMPG06D-E3/50
 RMPG06D-E3/53
 RMPG06D-E3/53
 RMPG06D-E3/53
 RMPG06D-E3/53
 RMPG06D-E3/53
 RMPG06D-E3/53
 RMPG06D-E3/53
 RMPG06D-E3/53
 RMPG06D-E3/53
 RMPG06G-E3/53
 RMPG06G-E3/53
 RMPG06G-E3/53
 RMPG06G-E3/53
 RMPG06G-E3/54
 RMPG06G-E3/53
 RMPG06G-E3/53