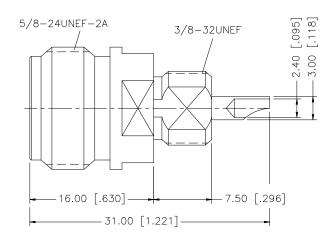
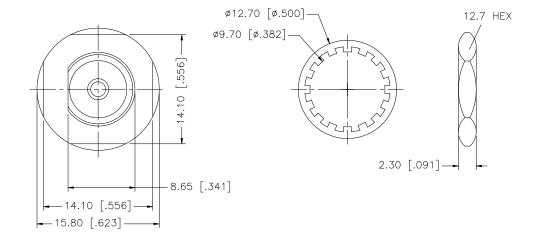
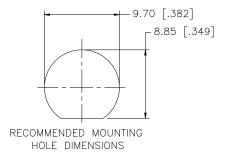
REV.	DATE	ECR NO.	DESCRIPTION		
NC	08/14/00	_	INITIAL RELEASE		
А	04/08/08	_	REVISE BODY PLATING TO NEXCOTE, UPDATE DRAWING FORMAT		







					U
8					IN
7					
6					
5	HEX NUT	BRASS	NICKEL	1	
4	LOCK WASHER	BRASS	NICKEL	1	
3	CONTACT PIN	PHOS. BRONZE	GOLD	1	
2	INSULATOR	TEFLON	NATURAL	1	
1	BODY	BRASS	NEXCOTE	1	. 1
	DESCRIPTION	MATERIAL	FINISH	QTY	

UNLESS OTHERWISE SPECIFIED DIMENSIONS ARE IN MILLIMETERS. DIMENSIONS IN [ ] ARE IN INCHES AND FOR CUSTOMER REFERANCE ONLY.

## UNLESS OTHERWISE SPECIFIED TOLERANCES FOR MILLIMETERS ARE: 0.5 - 8mm ± 0.20mm 8 - 30mm ± 0.40mm 30 - 120mm ± 0.50mm

unless otherwise specified tolerances for inches are:
.020 - .315 = ± 0.007

.020315 .315 - 1.180 1.180 - 4.724	$= \pm 0.015$ "
DO NOT SCAL	E DRAWING

APPROVALS	DATE
DRAWN GRS	04/08/08
CHECKED	
ISSUED	
SHEET 1 OF 1	
CAD FILE	
C:/172/17	2270.DWG

## **Amphenol Connex**

SCALE NA

PART DESCRIPTION

N FEMALE BULKHEAD

RNC MOUNTING HOLE

	BNC	MOUNTING	HOLE
PART NO.			

_			1/22/0	
	DWG. NO.	172270.DWG		REV.

## **Mouser Electronics**

**Authorized Distributor** 

Click to View Pricing, Inventory, Delivery & Lifecycle Information:

 $\frac{\text{Amphenol}}{\frac{172270}{}}$