
# **2500 & 4000 Volt RF Capacitors for Medical Imaging Coils, Plasma Generators, VHF/UHF Power Amplifiers and Antenna Tuning with Nonmagnetic Option**



## Highlights

- No thermal cracking
- FR4 compatible and wave solderable
- Extremely high Q above 50 MHz
- Nonmagnetic option available
- Ultra stable: no change with (t), (V) and (f)
- Excellent for tuning and impedance matching
- High flashover level
- Withstands 2 mm bend test
- Better than porcelain

The flexible aluminum silicate dielectric eliminates cracking and permits soldering to 260 °C. These high voltage, RF capacitors need no voltage derating at temperatures up to 125 °C and voltages to 4000 Vdc. Exceptionally low ESR and superior thermal qualities set the MCH/MCHN chip capacitors apart from ordinary RF capacitors.

#### Applications

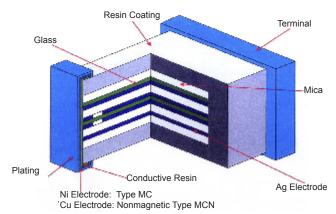
- MRI Coils
- RF Ablation Systems
- Transmitters
- RF Generators
- Antenna Tuning
- Lasers
- RF Power Amplifiers
- MRI Generators

# Specifications

Capacitance Range & Rated Voltage	10 – 220 pF at 4kVdc and 270 – 1000 pF at 2500 Vdc (other ratings available)					
Capacitance Tolerance	±5% standard (±2% available)					
Operating Temperature Range	–55 °C to +125 °C (with no voltage derating)					
Case Size	3838 (9.7 x 9.7 mm)					
Temperature Characteristics	Temp. Coefficient	Cap Drift				
	0 to +50 ppm/°C	±(0.05%+0.1 pF)				
RoHS Compliant						

# **Engineering Design Kits**

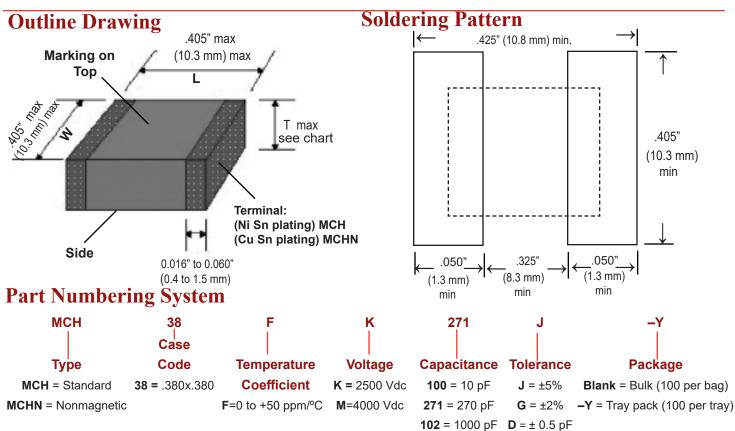
#### High Q, Low ESR Multilayer Construction for RF Power Applications



MCH2500VKIT8, MCH4000VKIT10 Nonmagnetic MCHN2500VKIT9, MCHN4000VKIT11



2500 V kits 5 each of 8 values 270 to 1000 pF 4000 V kits 5 each of 10 values  $10-220\ pF$ 



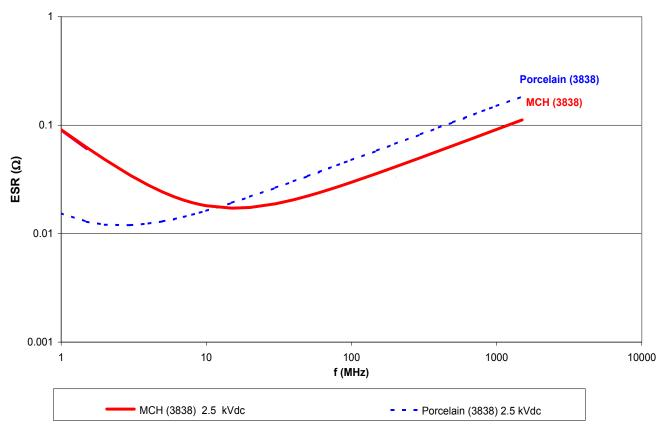
#### **Ratings (additional ratings available)**

Сар	Catalog	Voltage	Length	Width	T max
(pF)	Part Number*	(Vdc)	Inches (mm)	Inches (mm)	Inches (mm)
10	MCH38FM100D-Y				
12	MCH38FM120J-Y				
15	MCH38FM150J-Y				0.080 (2.03 mm)
18	MCH38FM180J-Y				
22	MCH38FM220J-Y				
27	MCH38FM270J-Y				
33	MCH38FM330J-Y				
39	MCH38FM390J-Y				
47	MCH38FM470J-Y	4000 Vdc			0.120 (3.05 mm)
56	MCH38FM560J-Y				
68	MCH38FM680J-Y		0.380	0.380	
82	MCH38FM820J-Y		+0.025 / -0	+0.025 / -0	
100	MCH38FM101J-Y		(9.65 mm	(9.65 mm	
120	MCH38FM121J-Y		+0.65 /- 0)	+0.65 / -0)	0.160 (4.06 mm)
150	MCH38FM151J-Y				
180	MCH38FM181J-Y				0.240 (6.10 mm)
220	MCH38FM221J-Y				0.240 (0.10 mm)
270	MCH38FK271J-Y				
330	MCH38FK331J-Y	2500 Vdc			0.160 (4.06 mm)
390	MCH38FK391J-Y				
470	MCH38FK471J-Y				
560	MCH38FK561J-Y				
680	MCH38FK681J-Y				0.240 (6.10 mm)
820	MCH38FK821J-Y				
1000	MCH38FK102J-Y				0.270 (6.86 mm)

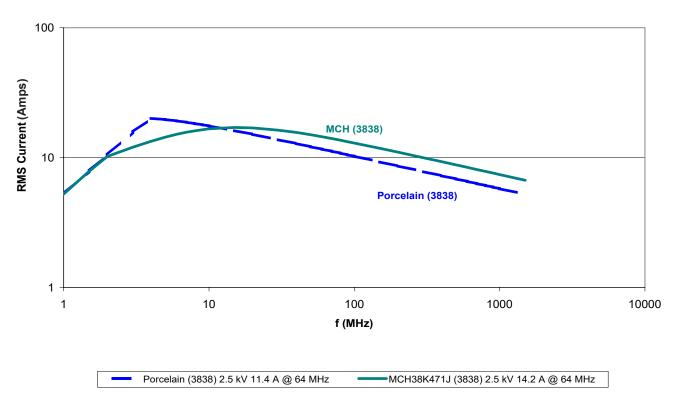
\*For nonmagnetic version change P/N prefix to MCHN

# **Typical Performance Data**

ESR vs. Frequency for 470 pF

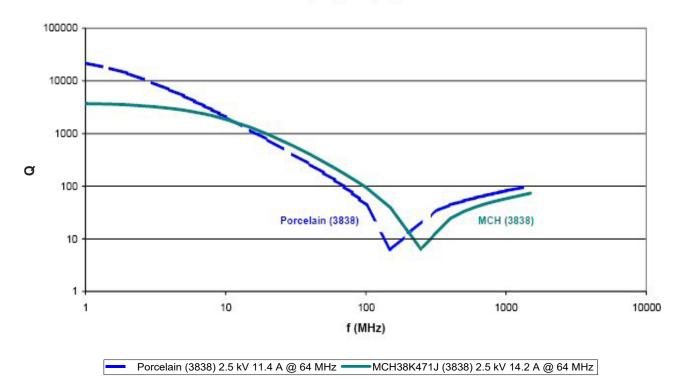


Current Rating (IRMS) for 470 pF at 60 °C Rise

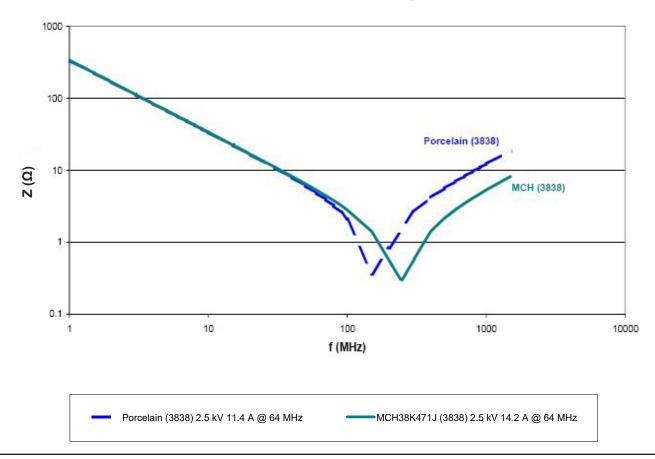


## **Typical Performance Data**

Q vs. Frequency 470 pF @ 25 °C

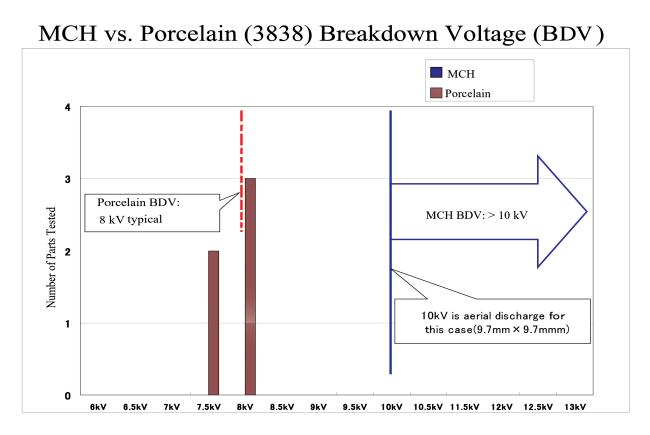


Impedance vs. Frequency for 470 pF @ 25 °C



CDE Cornell Dubilier • 1605 E. Rodney French Blvd. • New Bedford, MA 02744 • Phone: (508)996-8561 • Fax: (508)996-3830 • www.cde.com

## **Typical Performance Data**



#### **Environmental Specifications**

Storage Method:	+40 °C ±2 °C @ 90% to 95% RH, 500 hrs. Measure after 24 hrs, cap is ±3% of initial, DF ≤150% of original, IR $3x10^4$ MΩ, no visual damage Store at 0 to +40 °C at ≤60% RH, use within 6 months of receipt, if 6 months is exceeded, check solderability	Dielectric Strength: Dissipation Factor (DF): Insulation Resistance:	<ul> <li>1.5 x Rated Voltage for 5 seconds</li> <li>4000 Vdc:</li> <li>1.2 x Rated Voltage for 5 seconds</li> <li>≤0.1% @ 1 MHz and</li> <li>≤5 Vrms</li> </ul>
-----------------	--	--	---

#### **Mechanical Specifications**

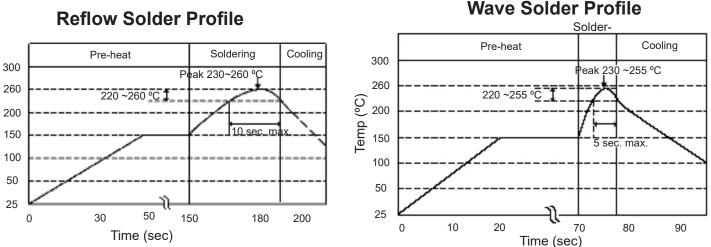
#### **Bending Test:**

Mount the capaci-tor as shown below and press the ram bar until a 2.0 mm deflection is achieved. There will be no visual damage and the capacitors will meet the limits of methods JIS 5102 8.11 and AEC-Q200-005 without cracking or visual damage.

# Bending length 45mm 45mm

capacitor

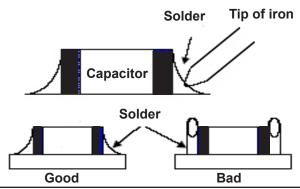
#### **Soldering Specifications**



#### **Reflow Solder Profile**

#### Hand Soldering Method

- SnPb or SnAgCu recommended solder
- Do not use strong acid type flux with RM or RMS
- Soldering iron tip temperature should be 280 °C to 350 °C  $\leq$  5 sec.
- 80 Watt iron or less
- Iron tip should not touch chip terminals



CDE Cornell Dubilier • 1605 E. Rodney French Blvd. • New Bedford, MA 02744 • Phone: (508)996-8561 • Fax: (508)996-3830 • www.cde.com 10-10-2007

Notice and Disclaimer: All product drawings, descriptions, specifications, statements, information and data (collectively, the "Information") in this datasheet or other publication are subject to change. The customer is responsible for checking, confirming and verifying the extent to which the Information contained in this datasheet or other publication is applicable to an order at the time the order is placed. All Information given herein is believed to be accurate and reliable, but it is presented without any guarantee, warranty, representation or responsibility of any kind, expressed or implied. Statements of suitability for certain applications are based on the knowledge that the Cornell Dubilier company providing such statements ("Cornell Dubilier") has of operating conditions that such Cornell Dubilier company regards as typical for such applications, but are not intended to constitute any guarantee, warranty or representation regarding any such matter – and Cornell Dubilier specifically and expressly disclaims any guarantee, warranty or representation concerning the suitability for a specific customer application, use, storage, transportation, or operating environment. The Information is intended for use only by customers who have the requisite experience and capability to determine the correct products for their application. Any technical advice inferred from this Information or otherwise provided by Cornell Dubilier with reference to the use of any Cornell Dubilier products is given gratis (unless otherwise specified by Cornell Dubilier), and Cornell Dubilier assumes no obligation or liability for the advice given or results obtained. Although Cornell Dubilier strives to apply the most stringent quality and safety standards regarding the design and manufacturing of its products, in light of the current state of the art, isolated component failures may still occur. Accordingly, customer applications which require a high degree of reliability or safety should employ suitable designs or other safeguards (such as installation of protective circuitry or redundancies or other appropriate protective measures) in order to ensure that the failure of an electrical component does not result in a risk of personal injury or property damage. Although all product-related warnings, cautions and notes must be observed, the customer should not assume that all safety measures are indicated in such warnings, cautions and notes, or that other safety measures may not be required.

# **Mouser Electronics**

Authorized Distributor

Click to View Pricing, Inventory, Delivery & Lifecycle Information:

#### Cornell Dubilier:

MCH38FK471J MCHN38FK331J MCH38FK391J MCH38FK271J MCH38FK331J MCHN38FK391J MCH38FK681J MCHN38FK271J MCH38FK102J MCH38FM100D MCH38FM101J MCH38FM470J MCH38FK561J MCH38FK821J MCH38FM120J MCH38FM121J MCH38FM150J MCH38FM151J MCH38FM180J MCH38FM181J MCH38FM220J MCH38FM221J MCH38FM270J MCH38FM330J MCH38FM390J MCH38FM560J MCH38FM680J MCH38FM820J MCHN38FK102J MCHN38FK471J MCHN38FK561J MCHN38FK681J MCHN38FK821J MCHN38FM100D MCHN38FM101J MCHN38FM120J MCHN38FM121J MCHN38FM150J MCHN38FM151J MCHN38FM180J MCHN38FM181J MCHN38FM220J MCHN38FM221J MCHN38FM270J MCHN38FM330J MCHN38FM390J MCHN38FM470J MCHN38FM560J MCHN38FM680J MCHN38FM820J MCH38FK102J-Y MCHN38FM820J-Y MCH38FM100D-Y MCHN38FM330J-Y MCH38FM150J-Y MCHN38FK471J-Y MCHN38FM180J-Y MCH38FM181J-Y MCH38FM390J-Y MCH38FK391J-Y MCH38FK561J-Y MCHN38FK391J-Y MCHN38FK271J-Y MCHN38FK681J-Y MCHN38FM101J-Y MCH38FM221J-Y MCHN38FM120J-Y MCH38FK331J-Y MCHN38FM270J-Y MCHN38FM150J-Y MCH38FM151J-Y MCHN38FM470J-Y MCHN38FM121J-Y MCH38FM121J-Y MCH38FM470J-Y MCHN38FM680J-Y MCHN38FK331J-Y MCH38FK681J-Y MCHN38FM221J-Y MCH38FM270J-Y MCHN38FK561J-Y MCHN38FM181J-Y MCHN38FK102J-Y MCHN38FM151J-Y MCH38FM680J-Y MCH38FM101J-Y MCH38FK271J-Y MCH38FM120J-Y MCH38FM180J-Y MCH38FM820J-Y MCH38FM330J-Y MCHN38FM220J-Y MCH38FM560J-Y MCH38FK471J-Y MCHN38FM390J-Y MCH38FM220J-Y MCHN38FK821J-Y MCHN38FM100D-Y MCH38FK821J-Y MCHN38FM560J-Y