SMT Power Inductors

Flat Coils – PG0871NL series





- Current Rating: up to 28Apk
- Inductance Range: 0.46uH to 10.5uH
- **Height:** 6.4mm Max
- 🗣 Footprint: 7.6mm x 7.4mm Max

Electrical Specifications @ 25°C — Operating Temperature – 40°C to +130°C ¹								
Part Number	Inductance @Irated ² (µH TYP)	Irated ³ (A)	Controlled Electical Specs		Saturation Current Isat ⁵ (A TYP)		Heating Current ⁶	Core Loss ⁷
			DCR ⁴ (mΩ) ±8%	Inductance @ OAdc (µH ± 20%)	25°C	100°C	idc (A TYP)	Factor (K2)
PG0871.461NL	0.42	24.0	1.5	0.46	28.0	25.0	24.0	14.196
PG0871.681NL	0.64	19.0	2.3	0.68	24.5	20.0	19.0	10.647
PG0871.821NL	0.71	19.0	2.3	0.82	21.0	18.0	19.0	10.647
PG0871.102NL	0.80	17.5	2.3	1.00	17.5	15.5	19.0	10.647
PG0871.152NL	1.20	13.5	4.4	1.5	14	12.5	13.5	8.517
PG0871.222NL	2.00	9.5	7.6	2.20	12.0	10.5	9.5	7.098
PG0871.332NL	3.00	7.1	13.5	3.30	10.5	9.5	7.1	5.324
PG0871.472NL	4.50	6.7	17.0	4.70	9.3	8.0	6.7	4.259
PG0871.682NL	6.40	5.8	20.0	6.80	7.8	6.5	5.8	3.549
PG0871.922NL	8.80	4.9	30.0	9.20	6.7	5.5	4.9	3.042
PG0871.103NL	9.50	4.7	31.5	10.50	6.3	5.3	4.7	2.839

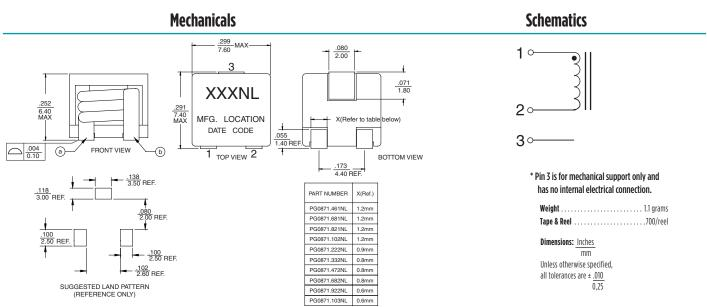
NOTES:

- 1. Actual temperature of the component during system operation(ambient plus temperature rise) must be within the standard operating range.
- 2. Inductance at Irated is a typical inductance value for the component taken at rated current.
- 3. The rated current as listed is either the saturation current (@ 25°C) or the heating current depending on which value is lower.
- 4. The DCR of the part is measured at an ambient temperature of 20°C±3°C from point a and b as shown below on the mechanical drawing.
- 5. The saturation current, Isat, is the current at which the component inductance drop by 20% (typical) at an ambient temperature of 25°C. This current is determined by placing the component in the specified ambient environment and applying a short duration pulse current (to eliminate self-heating effect) to the component.
- 6. The heating current, Idc, is the DC current required to raise the component temperature by approximately 40°C. The heating current is determined by mounting the component on a typical pcb and applying current for 30 minutes. The temperature is measured by placing the thermocouple on top of the unit under test. Take note that the components' performance varies depending on the system condition. IT is suggested that the component be tested at the system level, to verify the temperature rise of the component during system operation.
- Core loss approximation is based on published core data: Core Loss = K1 * (f)¹³²⁴ * (△B)^{2.422} in mW K1 = 71.56 E-4 △B = K2 * Vusec in mT f = switching frequency in MHz K1 & K2 = core loss factors V = Voltage across the component in V Vusec = V * D /f D = Duty cycle
- 8. Unless otherwise specified, all testing is made at 100kHz, 0.1Vac
- Optional Tape & Reel packaging can be ordered by adding a "T" suffix to the part number (i.e. PG0871.222NL becomes PG0871.222NLT). Pulse complies to industry standard tape and reel specification EIA481. The tape and reel for this product has a width(W=16.0mm), pitch(Po=12.0mm) and depth (Ko=6.8 mm).
- 10. The core is a conductive material so care should be taken when mounting this component over an exposed via or if the voltage across the terminals exceeds 24V. Trickle current through the core material may generate additional losses and potential overheating. Please contact Pulse to discuss an alternative solution if required.

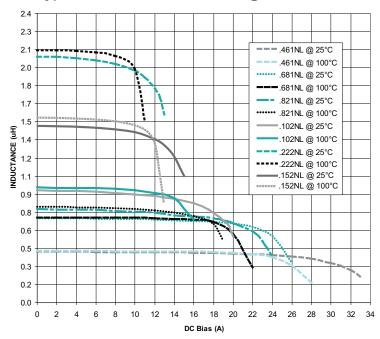
SMT Power Inductors

Flat Coils - PG0871NL series





Typical Inductance vs DC Bias @25°C and 100°C



For More Information

Pulse Worldwide					
Headquarters					
12220 World Trade Drive					
San Diego, CA 92128					
U.S.A.					

TEL: 858 674 8100

Pulse Europe Pulse China Headquarters Pulse Electronics GmbH Am B402, Shenzhen Academy of Aerospace Technology Bldg. Rottland 12 58540 Meinerzhagen 10th Kejinan Road High-Tech Zone Germany Nanshan District Shenzhen, PR China 518057

> Tel: 86 755 33966678 Fax: 86 755 33966700

Room 2704/2705 Super Ocean Finance Ctr. 2067 Yan An Road West Shanghai 200336 China

Pulse North China

Tel: 86 21 62787060

Pulse South Asia 135 Joo Seng Road #03-02 PM Industrial Bldg. Singapore 368363

Tel: 65 6287 8998

Pulse North Asia

3F, No. 198 Zhongyuan Road Zhongli City Taoyuan County 320 Taiwan R. O. C.

Tel: 886 3 4356768 Fax: 886 3 4356823 (Pulse) Fax: 886 3 4356820 (FRE)

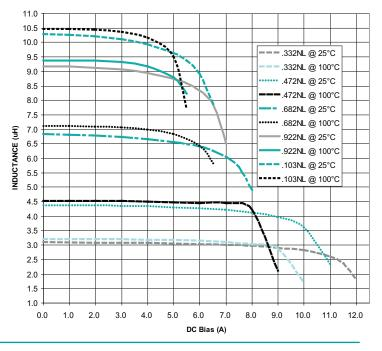
P682.F (08/16)

FAX: 858 674 8262 Fax: 49 2354 777 168 Fax: 86 2162786973 Fax: 65 6287 8998 Performance warranty of products offered on this data sheet is limited to the parameters specified. Data is subject to change without notice. Other brand and product names mentioned herein may be trademarks or registered trademarks of their respective owners. © Copyright, 2016. Pulse Electronics, Inc. All rights reserved.

2

Tel: 49 2354 777 100

Typical Inductance vs DC Bias @25°C and 100°C



Mouser Electronics

Authorized Distributor

Click to View Pricing, Inventory, Delivery & Lifecycle Information:

Pulse:

<u>PG0871.922NLT</u> <u>PG0871.152NLT</u> <u>PG0871.461NLT</u> <u>PG0871.821NLT</u> <u>PG0871.682NLT</u> <u>PG0871.103NLT</u> PG0871.681NLT PG0871.332NLT PG0871.222NLT PG0871.102NLT PG0871.472NLT