

Features

- Carbon element
- Metal housing
- 15-60 mm travel
- Single and dual gang
- Center detent option
- RoHS compliant*



PTA Series - Low Profile Slide Potentiometer

Electrical Characteristics

Taper.....Linear, audio
Standard Resistance Range
......1 K ohms to 1 M ohms

Standard Resistance Tolerance.....±20 % Residual Resistance

......500 ohms or 1 % max. Insulation Resistance

...... Min. 100 megohms at 250 V DC

Environmental Characteristics

Operating Temperature

Power Rating, Linear 15 mm0.05 W (0.025 W Dual Gang)

`	
20 mm	
30 mm	0.2 W (0.1 W
45 mm	
60 mm	0.25 W (0.125 W

Power Rating, Audio

	/V (0.015 W Dual Gang)
20 mm	0.05 W (0.025 W)
30 mm	0.1 W (0.05 W)
45 mm	0.125 W (0.06 W)
60 mm	0.125 W (0.06 W)

Maximum Operating Voltage, Linear

15 mm	100 V DC
20-60 mm	200 V DC
Maximum Operating Volta	age, Audio
15 mm	50 V DC
20-60 mm	150 V DC

Withstand Voltage, Audio

Mechanical Characteristics

Operating Force	30 to 250 g-cm
Stop Strength	5 kg-cm min.
Sliding Life	15,000 cycles
Soldering Condition	•

......300 °C max. within 3 seconds Travel15, 20, 30, 45, 60 mm

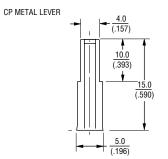
Lever Style & Product Dimensions

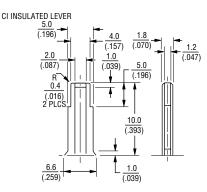
Actuator Styles
DP METAL LEVER

3.0
(.118)
45
15.0
(.039)

5.0
(.039)


(.259)





DIMENSIONS: $\frac{MM}{(INCHES)}$

How To Order



Other styles available.



WARNING Cancer and Reproductive Harm - www.P65Warnings.ca.gov

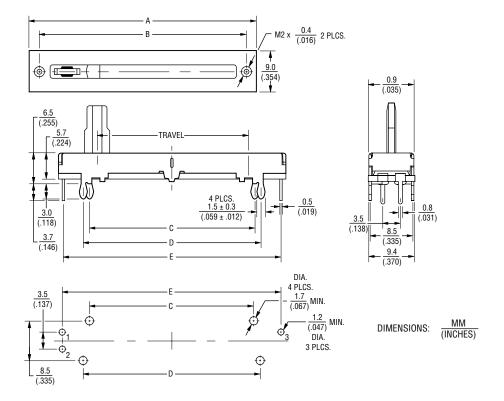
Applications

- Audio/TV sets
- Amplifiers/mixers/drum machines/synthesizers
- PCs/monitors
- Appliances

PTA Series - Low Profile Slide Potentiometer

Product Dimensions

PTAxx43



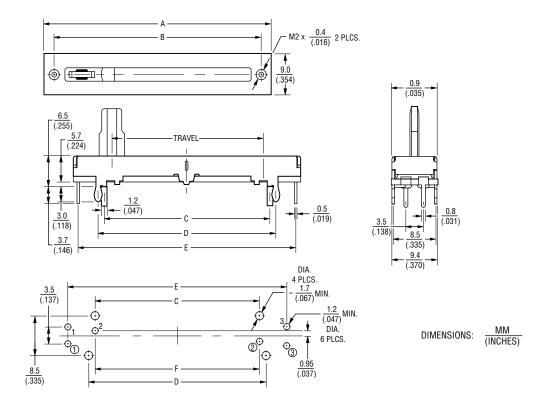
Single Gang Dimensions

Model	Α	В	С	D	E	Travel
PTA1543	30 (1.18)	<u>26</u> (1.02)	17.8 (.700)	<u>20.2</u> (.795)	<u>28.5</u> (1.12)	<u>15</u> (.59)
PTA2043	35	31	22.8	<u>25.2</u>	33	20
	(1.37)	(1.22)	(.897)	(.992)	(1.29)	(.787)
PTA3043	45	<u>41</u>	32.8	35.2	43.5	30
	(1.77)	(1.61)	(1.29)	(1.38)	(1.71)	(1.18)
PTA4543	<u>60</u>	<u>56</u>	47.8	<u>50.2</u>	<u>58.5</u>	45
	(2.36)	(2.20)	(1.88)	(1.97)	(2.30)	(1.77)
PTA6043	75	71	<u>62.8</u>	65.2	73.5	60
	(2.95)	(2.79)	(2.47)	(2.56)	(2.89)	(2.36)

Schematic

Product Dimensions

PTAxx44



Dual Gang Dimensions

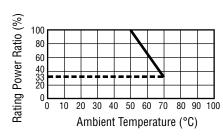
		1	i				r
Model	Α	В	С	D	E	F	Travel
PTA1544	30 (1.18)	<u>26</u> (1.02)	17.8 (.700)	20.2 (.795)	28.5 (1.12)	18 (.708)	<u>15</u> (.59)
PTA2044	35	31	<u>22.8</u>	<u>25.2</u>	33	23	<u>20</u>
	(1.37)	(1.22)	(.897)	(.992)	(1.29)	(.905)	(.787)
PTA3044	45	41	32.8	35.2	43.5	33	30
	(1.77)	(1.61)	(1.29)	(1.38)	(1.71)	(1.29)	(1.18)
PTA4544	<u>60</u>	<u>56</u>	47.8	<u>50.2</u>	<u>58.5</u>	48	45
	(2.36)	(2.20)	(1.88)	(1.97)	(2.30)	(1.88)	(1.77)
PTA6044	75	71	<u>62.8</u>	65.2	73.5	63	<u>60</u>
	(2.95)	(2.79)	(2.47)	(2.56)	(2.89)	(2.48)	(2.36)

Schematic

PTA Series - Low Profile Slide Potentiometer

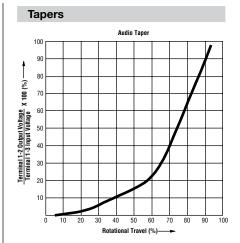
BOURNS®

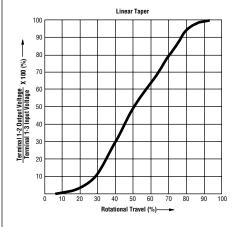
Derating Curve



Standard Resistance Table

Resistance (Ohms)	Resistance Code
1,000	102
2,000	202
5,000	502
10,000	103
20,000	203
50,000	503
100,000	104
200,000	204
500,000	504
1,000,000	105





Legal Disclaimer Notice



This legal disclaimer applies to purchasers and users of Bourns® products manufactured by or on behalf of Bourns, Inc. and its affiliates (collectively, "Bourns").

Unless otherwise expressly indicated in writing, Bourns® products and data sheets relating thereto are subject to change without notice. Users should check for and obtain the latest relevant information and verify that such information is current and complete before placing orders for Bourns® products.

The characteristics and parameters of a Bourns® product set forth in its data sheet are based on laboratory conditions, and statements regarding the suitability of products for certain types of applications are based on Bourns' knowledge of typical requirements in generic applications. The characteristics and parameters of a Bourns® product in a user application may vary from the data sheet characteristics and parameters due to (i) the combination of the Bourns® product with other components in the user's application, or (ii) the environment of the user application itself. The characteristics and parameters of a Bourns® product also can and do vary in different applications and actual performance may vary over time. Users should always verify the actual performance of the Bourns® product in their specific devices and applications, and make their own independent judgments regarding the amount of additional test margin to design into their device or application to compensate for differences between laboratory and real world conditions.

Unless Bourns has explicitly designated an individual Bourns® product as meeting the requirements of a particular industry standard (e.g., ISO/TS 16949) or a particular qualification (e.g., UL listed or recognized), Bourns is not responsible for any failure of an individual Bourns® product to meet the requirements of such industry standard or particular qualification. Users of Bourns® products are responsible for ensuring compliance with safety-related requirements and standards applicable to their devices or applications.

Bourns® products are not recommended, authorized or intended for use in nuclear, lifesaving, life-critical or life-sustaining applications, nor in any other applications where failure or malfunction may result in personal injury, death, or severe property or environmental damage. Unless expressly and specifically approved in writing by two authorized Bourns representatives on a case-by-case basis, use of any Bourns® products in such unauthorized applications might not be safe and thus is at the user's sole risk. Life-critical applications include devices identified by the U.S. Food and Drug Administration as Class III devices and generally equivalent classifications outside of the United States.

Bourns expressly identifies those Bourns® standard products that are suitable for use in automotive applications on such products' data sheets in the section entitled "Applications." Unless expressly and specifically approved in writing by two authorized Bourns representatives on a case-by-case basis, use of any other Bourns® standard products in an automotive application might not be safe and thus is not recommended, authorized or intended and is at the user's sole risk. If Bourns expressly identifies a sub-category of automotive application in the data sheet for its standard products (such as infotainment or lighting), such identification means that Bourns has reviewed its standard product and has determined that if such Bourns® standard product is considered for potential use in automotive applications, it should only be used in such sub-category of automotive applications. Any reference to Bourns® standard product in the data sheet as compliant with the AEC-Q standard or "automotive grade" does not by itself mean that Bourns has approved such product for use in an automotive application.

Bourns® standard products are not tested to comply with United States Federal Aviation Administration standards generally or any other generally equivalent governmental organization standard applicable to products designed or manufactured for use in aircraft or space applications. Bourns expressly identifies Bourns® standard products that are suitable for use in aircraft or space applications on such products' data sheets in the section entitled "Applications." Unless expressly and specifically approved in writing by two authorized Bourns representatives on a case-by-case basis, use of any other Bourns® standard product in an aircraft or space application might not be safe and thus is not recommended, authorized or intended and is at the user's sole risk.

The use and level of testing applicable to Bourns® custom products shall be negotiated on a case-by-case basis by Bourns and the user for which such Bourns® custom products are specially designed. Absent a written agreement between Bourns and the user regarding the use and level of such testing, the above provisions applicable to Bourns® standard products shall also apply to such Bourns® custom products.

Users shall not sell, transfer, export or re-export any Bourns® products or technology for use in activities which involve the design, development, production, use or stockpiling of nuclear, chemical or biological weapons or missiles, nor shall they use Bourns® products or technology in any facility which engages in activities relating to such devices. The foregoing restrictions apply to all uses and applications that violate national or international prohibitions, including embargos or international regulations. Further, Bourns® products and Bourns technology and technical data may not under any circumstance be exported or re-exported to countries subject to international sanctions or embargoes. Bourns® products may not, without prior authorization from Bourns and/or the U.S. Government, be resold, transferred, or re-exported to any party not eligible to receive U.S. commodities, software, and technical data.

To the maximum extent permitted by applicable law, Bourns disclaims (i) any and all liability for special, punitive, consequential, incidental or indirect damages or lost revenues or lost profits, and (ii) any and all implied warranties, including implied warranties of fitness for particular purpose, non-infringement and merchantability.

For your convenience, copies of this Legal Disclaimer Notice with German, Spanish, Japanese, Traditional Chinese and Simplified Chinese bilingual versions are available at:

Web Page: http://www.bourns.com/legal/disclaimers-terms-and-policies

PDF: http://www.bourns.com/docs/Legal/disclaimer.pdf

Mouser Electronics

Authorized Distributor

Click to View Pricing, Inventory, Delivery & Lifecycle Information:

Bourns:

PTA6043-2010CIB103 PTA6043-2015DPB254 PTA4553-2215DPB502 PTA1544-2010CIA104 PTA2043-2010CIB104 PTA2043-2010CIB254 PTA2043-2010DPA103 PTA2043-2010DPB103 PTA2043-2015DPB102 PTA2043-2015DPB103 PTA2043-2215CPB104 PTA2044-2015CPB103 PTA2044-2015CPD103 PTA3043-2010CIB103 PTA3043-2010CIB104 PTA3043-2010CPB503 PTA3043-2015DPB504 PTA3043-2210CIB103 PTA3044-2015CPB104 PTA3044-2015CPB504 PTA4543-2010CIB102 PTA4543-2010CIB103 PTA4543-2015CPA103 PTA4543-2015CPB102 PTA4543-2015CPB103 PTA4543-2015CPB202 PTA4543-2015DPB202 PTA4543-2210CIB103 PTA4543-2215DPB202 PTA4544-2010CIB103 PTA4553-2015CPB204 PTA4553-2210CIB103 PTA4553-2210DPB103 PTA4553-2215CIB103 PTA4553-2215CPB103 PTA6043-2010CIA203 PTA6043-2010CIA503 PTA6043-2010CIB203 PTA6043-2010CIB503 PTA6043-2015CPA223 PTA6043-2015CPB102 PTA6043-2015CPB103 PTA6043-2015DPB502 PTA6043-2215DPB103 PTA6044-2015CPA223 PTA6044-2015DPB103 PTA4553-2015DPB502 PTA0143-2010CIB103 PTA3043-2010CIB102 PTA4543-2010CIB502 PTA6043-2010CIB502 PTA1543-2010CIB103 PTA1543-2010CIB203 PTA1543-2010CIB502 PTA1543-2010DPB103 PTA1543-2215CIB503 PTA2043-2010CIA104 PTA3043-2010CIA503 PTA3043-2010CIB503 PTA3043-2015DPB202 PTA1543-2015CPB103 PTA1544-2015CIA103 PTA1544-2015CPA104 PTA2043-2010CIB103 PTA2043-2015CPB103 PTA2043-2015CPB503 PTA3043-2010CIB203 PTA3043-2015CPB103 PTA4543-2010CPB103 PTA4543-2015DPA103 PTA4543-2015DPB103 PTA4544-2010DPA103 PTA4544-2015DPA103 PTA4553-2010CIB103 PTA4553-2015CPB103 PTA4553-2210DPB104 PTA6043-2015DPA103 PTA6043-2015DPB103 PTA6044-2015DPA103 PTA6044-2015DPB502 PTA4553-2010ClB105 PTA4543-2015DPA504 PTA3043-2010CIB502 PTA4544-2015CIA103 PTA4553-2015DPB102 PTA3043-2010CPB103 PTA1543-2015CIA103 PTA4553-2015CPA103 PTA2043-2210DPB103 PTA6043-2215CPB502 PTA1543-2015CIB103 PTA4553-2015CPB502 PTA3043-2010CIA502 PTA3043-2015CPB502 PTA1543-2215CIB203 PTA4543-2215DPB502 PTA1543-2015CPB502 PTA4543-2015CPB104 PTA4543-2215CPB103 PTA3044-2010DPB503