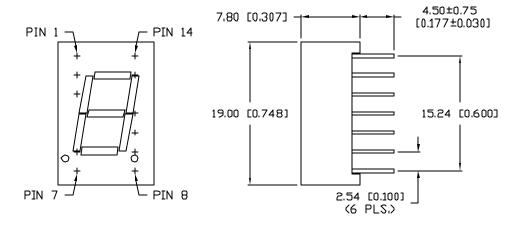
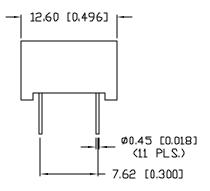
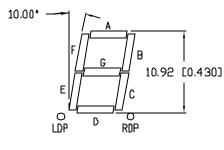
UNCONTROLLED DOCUMENT







CHARACTER DETAIL

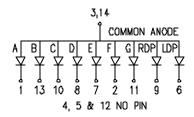
(X)	PART NUMBER		REV.
	LDS-A412RI		А
REV.	E.C.N. NUMBER AND REVISION COMMENTS	DATE	
Α	E.C.N. #10BRDR. & REDRAWN.	5-1	1-99

ELECTRO-OPTICAL CHARACTERISTICS TA=25°C I _f =1DmA							
PARAMETER	MIN	TYP	MAX	UNITS	TEST COND		
PEAK WAVELENGTH		565 (GREEN	۱)	nm			
FORWARD VOLTAGE		2.2	2.Б	٧f			
REVERSE VOLTAGE	5.0			٧r	I _Γ =100μΑ		
axial intensity		3900		Ьοц	$I_f = 10 \text{mA}$		
EMITTED COLOR:	GREEN						
FACE COLOR:	GRAY						
SEGMENT COLOR: MILKY WHITE DIFFUSED							

LIMITS OF SAFE OPERATION AT 25°C PER CHIP

MAX	UNITS
150	mA
25	mA
105	mW
- 1,2	mW/°C
- 40 TO +85	.7℃
+ 260	.7℃
	3 SEC. MAX
	150 25 105 – 1.2 – 40 TO + 85

* t<10µS



UNCONTROLLED DOCUMENT

*UNLESS OTHERWISE SPECIFIED TOLERANCE IS ±0.25mm (±0.010")

REV. PART NUMBER LDS-A412RI

0.43" SINGLE DIGIT, SEVEN SEGMENT DISPLAY, 565nm GREEN CHIPS, GRAY FACE WITH WHITE SEGMENTS, COMMON ANODE.

CONFIDENTIAL INFORMATION
THE INFORMATION CONTINUED IN THIS DOCUMENT IS THE PROPERTY OF
LUMEX INC. EXCEPT AS SPECIFICALLY AUTHORIZED IN WRITING BY LUMEX
INC. THE HOLDER OF THIS DOCUMENT SHALL KEEP ALL INFORMATION
CONTAINED HEREIN COMPIDENTIAL AND SHALL PROTIEST SAME IN WHOLE OR IN PART FROM DISCLOSURE AND DISSEMINATION TO ALL THIRD PARTIES.

RELIABILITY NOTE

OUR MANY YEARS OF EXPERIENCE DATA ACCUMULATION INDICATE THAT SOLDER HEAT IS A MAJOR CAUSE OF EARLY AND FUTURE FAILURE. PLEASE PAY ATTENTION TO YOUR SOLDERING PROCESS.

LUME	K
INCORPORATED	

290 E. HELLEN ROAD PALATINE, ILLINOIS 60067 PHONE: 1-847-359-2790 WEB: HTTP://WWW.LUMEX.COM

DRAWN BY:	CHECKED	BY;	APPROVED	BY;	DATE;	1-17-97
					PAGE:	1 OF 1
BC					SCALE:	N/A

Mouser Electronics

Authorized Distributor

Click to View Pricing, Inventory, Delivery & Lifecycle Information:

Lumex: LDS-A412RI