

Ultra Compact and Versatile Filtered Power Entry Module



- Single stage filter
- Ultra compact design
- Rated currents up to 10 A
- dual-fuse holder
- Fuses Ø5x20 mm
- 2-pole rocker switch
- I Good attenuation performance
- Faston or spring cage terminals



Check the video of our IEC Inlet Filters FN 9280 and FN 9290 on Youtube!

Performance indicators

Attenuation performance



Technical specifications

Maximum continuous operating voltage	250 VAC, 50/60 Hz			
Rated currents	1 to 10 A @ 40°C max.			
Operating frequency	DC to 400 Hz			
Leakage current	Standard: <500 uA at 250 VAC/50 Hz Medical: <5 uA at 250 VAC/50 Hz			
High potential test voltage	P -> PE 2000 VAC for \n\r 2 sec (standard types) P -> PE 2500 VAC for 2 sec (B types) P -> N 760 VAC for 2 sec			
Design corresponding to	UL 1283, CSA 22.2 No. 8 1986, EN 60939, EN 60950, EN 60601-1, UL 544, EN 60320			
Flammability corresponding to	UL 94 V-2 or better			
Temperature range (operation and storage)	- 25°C to +85°C (25/85/21)			
Protection category	IP 40 according to IEC 60529 (front side)			
Terminals	IP 20 spring cage safe against finger touch			
Spring cage wire range	0.2 –1.5 mm2 / 24 –16 AWG single or flexible wire			
MTBF @ 40°C/230 V (Mil-HB-217F)	>1,000,000 hours			
Switch ratings				
Rocker switch	2-pole, dark not illuminated, Marking I - 0			
USA (UL) and Canada (C-UL)	10 A, 125 VAC; 10 A, 250 VAC; 1/3 HP			
Europe (ENEC)	10 A (4 A), 250 VAC**			
Mechanical life	50,000 cycles			
Electrical specifications	Inrush current 82 A 6,000 on-off operations according to UL 1054 10,000 on-off operations according to ENEC			
Fuse holder	2 fuses (Ø5 x 20 mm) max. 250 V (certified to IEC 60127-6)			

^{* 10} A version is 8 A UL and CSA approved

Approvals













(CQC except HI-types; Patent US 20110227692/US 8766761; CN ZL201080069589.0)

Choosing FN 9280/90 product line brings you the rapid availability of a standard filter associated with the necessary safety acceptances and a high attenuation performance. For higher attenuation performance the FN 9290 family with a dual stage filter and identical panel cut-out can be used.

Standard IEC connector filters are a practical solution to pass EMI system approval in a short time. A wide selection of amperage ratings, mounting possibilities and also filters for medical applications are designed to offer you the best solution.

Features and benefits

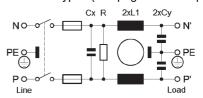
- Good conducted attenuation performance, based on chokes with high saturation resistance and excellent thermal behavior
- Deep-drawn iron-sheet housing for best possible shielding against magnetic fields
- Rear/front flange mounting or snap-in versions
- Dual and additional spare fuse holder
- 2-pole rocker switch
- I Faston or spring cage terminals
- Medical version (B Type) according IEC/EN 60601-1
- All versions according IEC/EN 62368-1

Typical applications

- I Portable electrical and electronic equipment
- Consumer goods
- EDP and office equipment
- Single-phase and switch-mode power supplies
- Test and measurement equipment
- Medical electrical devices (MD) and In-Vitro-Diagnostics (IVD) equipment
- Audio/Video, information and communication technologies

Typical electrical schematic

Standard types (see page 3 for all options):



^{**} Value in () relates to the inductive current charge: $\cos \gamma = 0.65$


Filter selection table

Filter*	Rated current	Leakage current**	Inc	ductance	ctance Capacitance		Resistance	Output		Weight
	@ 40°C	@ 250 VAC /50 Hz	L1	L2	Cx	Су	R	со	nnections	
		(@ 120 VAC /60 Hz)								
	[A]	[mA]	[mH]	[mH]	[nF]	[nF]	[kOhm]	j		[g]
FN 9280-1	1	0.31 (0.18)	10.9	0	220	2.2	1000	-06	-100	101
FN 9280-2	2	0.31 (0.18)	4.4	0	220	2.2	1000	-06	-100	102
FN 9280-4	4	0.31 (0.18)	1.7	0	220	2.2	1000	-06	-100	105
FN 9280-6	6	0.31 (0.18)	0.78	0	220	2.2	1000	-06	-100	104
FN 9280-10	10	0.31 (0.18)	0.32	0	220	2.2	1000	-06	-100	106
FN 9280 B-1	1	0.00	10.9	0	220	0	1000	-06	-100	101
FN 9280 B-2	2	0.00	4.4	0	220	0	1000	-06	-100	102
FN 9280 B-4	4	0.00	1.7	0	220	0	1000	-06	-100	105
FN 9280 B-6	6	0.00	0.78	0	220	0	1000	-06	-100	104
FN 9280 B-10	10	0.00	0.32	0	220	0	1000	-06	-100	106
FN 9289-1	1	0.31 (0.18)	10.9	0	220	2.2	1000	-06	-100	101
FN 9289-2	2	0.31 (0.18)	4.4	0	220	2.2	1000	-06	-100	102
FN 9289-4	4	0.31 (0.18)	1.7	0	220	2.2	1000	-06	-100	105
FN 9289-6	6	0.31 (0.18)	0.78	0	220	2.2	1000	-06	-100	104
FN 9289-10	10	0.31 (0.18)	0.32	0	220	2.2	1000	-06	-100	106
FN 9289 B-1	1	0.00	10.9	0	220	0	1000	-06	-100	101
FN 9289 B-2	2	0.00	4.4	0	220	0	1000	-06	-100	102
FN 9289 B-4	4	0.00	1.7	0	220	0	1000	-06	-100	105
FN 9289 B-6	6	0.00	0.78	0	220	0	1000	-06	-100	104
FN 9289 B-10	10	0.00	0.32	0	220	0	1000	-06	-100	106
FN 9280 E-1	1	0.31 (0.18)	10.9	0.4	220	2.2	1000	-06	-100	135
FN 9280 E-2	2	0.31 (0.18)	4.4	0.4	220	2.2	1000	-06	-100	136
FN 9280 E-4	4	0.31 (0.18)	1.66	0.4	220	2.2	1000	-06	-100	137
FN 9280 E-6	6	0.31 (0.18)	0.78	0.4	220	2.2	1000	-06	-100	138
FN 9280 E-10	10	0.31 (0.18)	0.32	0.4	220	2.2	1000	-06	-100	139
FN 9280 EB-1	1	0.00	10.9	0.4	220	0	1000	-06	-100	135
FN 9280 EB-2	2	0.00	4.4	0.4	220	0	1000	-06	-100	136
FN 9280 EB-4	4	0.00	1.66	0.4	220	0	1000	-06	-100	137
FN 9280 EB-6	6	0.00	0.78	0.4	220	0	1000	-06	-100	138
FN 9280 EB-10	10	0.00	0.32	0.4	220	0	1000	-06	-100	139
FN 9289 E-1	1	0.31 (0.18)	10.9	0.4	220	2.2	1000	-06	-100	135
FN 9289 E-2	2	0.31 (0.18)	4.4	0.4	220	2.2	1000	-06	-100	136
FN 9289 E-4	4	0.31 (0.18)	1.66	0.4	220	2.2	1000	-06	-100	137
FN 9289 E-6	6	0.31 (0.18)	0.78	0.4	220	2.2	1000	-06	-100	138
FN 9289 E-10	10	0.31 (0.18)	0.32	0.4	220	2.2	1000	-06	-100	139
FN 9289 EB-1	1	0.00	10.9	0.4	220	0	1000	-06	-100	135
FN 9289 EB-2	2	0.00	4.4	0.4	220	0	1000	-06	-100	136
FN 9289 EB-4	4	0.00	1.66	0.4	220	0	1000	-06	-100	137
FN 9289 EB-6	6	0.00	0.78	0.4	220	0	1000	-06	-100	138
FN 9289 EB-10	10	0.00	0.32	0.4	220	0	1000	-06	-100	139

^{*} To compile a complete part number, please replace the -.. with the required output connection style (e.g. FN 9289-1-06, FN 9282-4-100) ** Maximum leakage current under normal conditions (according to IEC60939-3)

EMC/EMI Products | Schaffner Group | Datasheets | 08 Mar 2019

Product selector



All FN 9280/FN 9290 are equipped with a dual fuse holder with a spare fuse holder.

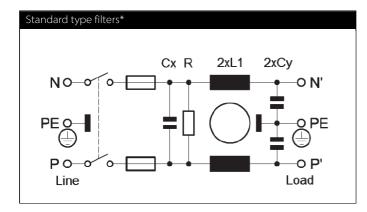
Note: All FN 9280/FN 9280 B/FN 9289/FN 9289 B/FN 9290/FN 9290 B/FN 9299/FN 9299 B are stock types from our distribution partners.

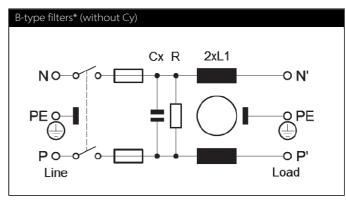
Order Examples:

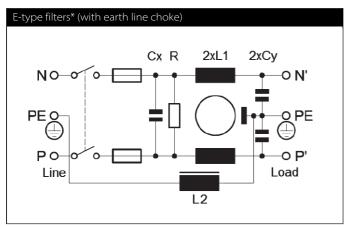
FN 9280 B-6-100: Medical version of single stage, dual fuse EMC/EMI filter, flange set for vertical/horizontal/front/rear mounting, 6 A, spring cage terminals, from stock available

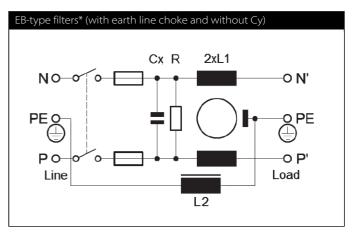
FN 9298-6-06-30: Dual stage, dual fuse EMC/EMI filter, snap-in version, snappers for snap-in panel thickness range > 2.5 to 3.5 mm, snapper on vertical side, 6 A, fast-on terminals, non-stock order type

Accessories: The 4D flanges can be ordered separately. The order number is 427532. Please note that the minimum order quantity is one box of 50 pieces. One item includes both type of flanges (vertical and horizontal).







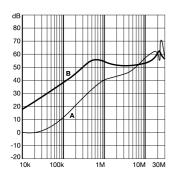


^{*} Fuses are not included

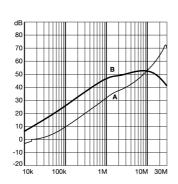
Typical filter attenuation

FN 9280 Series | Per CISPR 17; A=50 Ω /50 Ω sym; B=50 Ω /50 Ω asym

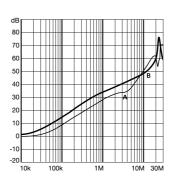
1 A types



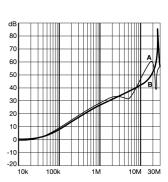
2 A types



4 – 6 A types

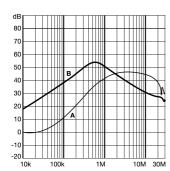


10 A types

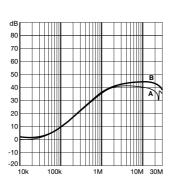


FN 9280 B Series Per CISPR 17; A=50 Ω /50 Ω sym; B=50 Ω /50 Ω asym

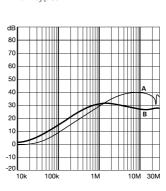
1 A types



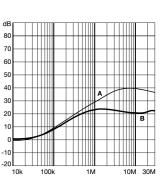
2 A types



4 - 6 A types

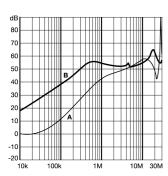


10 A types

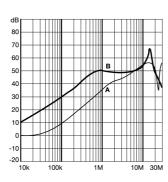


FN 9280 E Series Per CISPR 17; A=50 Ω /50 Ω sym; B=50 Ω /50 Ω asym

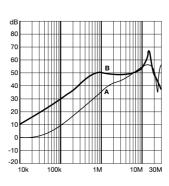
1 A types



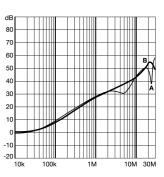
2 A types



4 – 6 A types

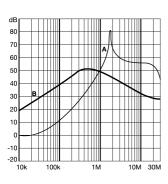


10 A types

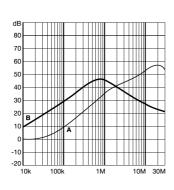


FN 9280 EB Series | Per CISPR 17; A=50 Ω /50 Ω sym; B=50 Ω /50 Ω asym

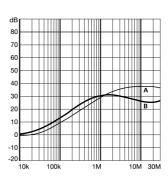
1 A types



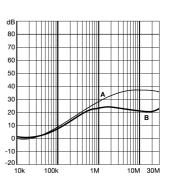
2 A types



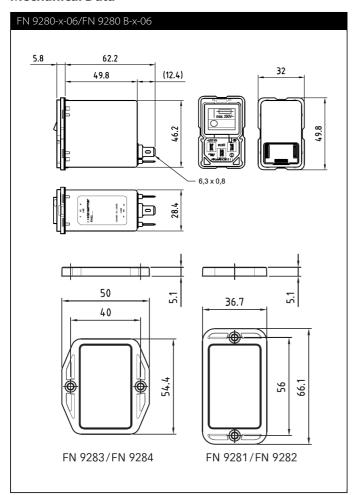
4 – 6 A types

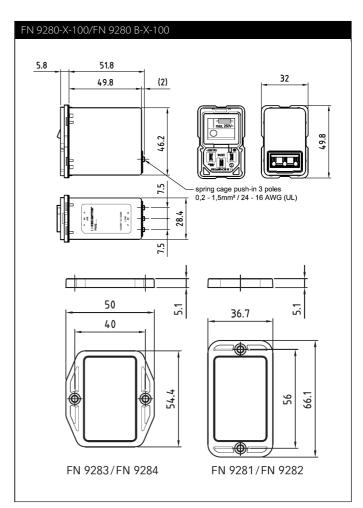


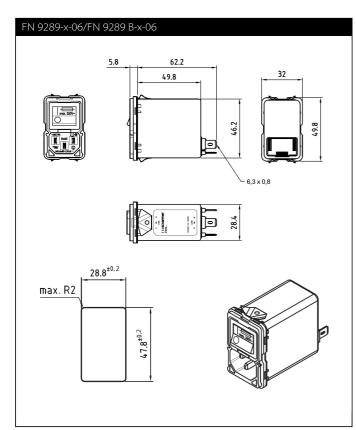
10 A types

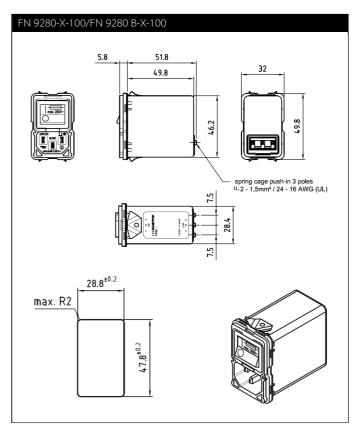


Mechanical Data

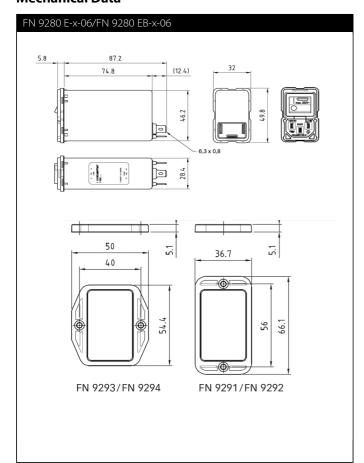


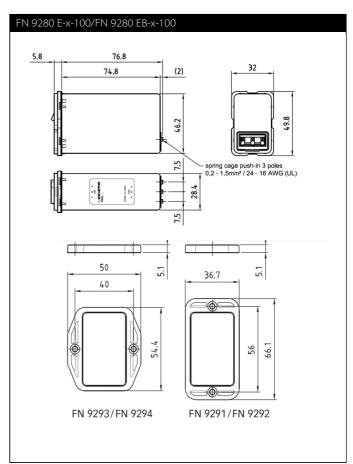


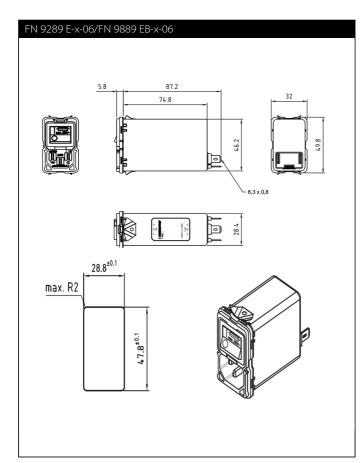


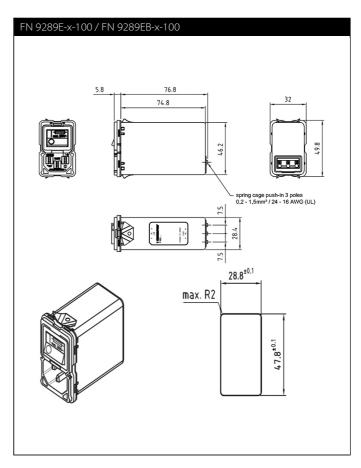


Mechanical Data

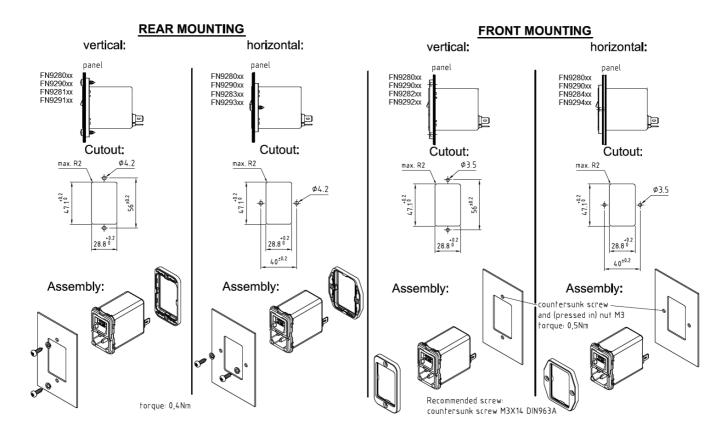








Assembly Instructions

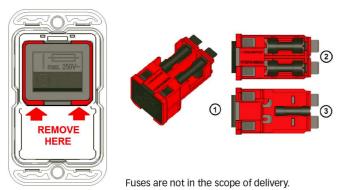


Terminal -100	
clamping range, solid wire / flex wire	0,20 mm² -1,5 mm², AWG24 -AWG16
operating force of slider	max. 40 N
recommended stripped length	8 mm



Push the knob above the terminal to insert the wire.

Removal of the combined switch / fuse holder unit



An additional fuse mark on the switch indicates the fuses holders behind the switch. The red frame shows the outline of the removable unit.

With a simple tool like a Swiss Army knife or a screwdriver No 1 or smaller the unit (1) can be removed from the filter. On the topside (2) behind the switch there are two fuse holders for each live connection. On the bottom side (3) is a clip to carry an additional spare fuse.

Please visit www.schaffner.com to find more details on filter connectors.

8 EMC/EMI Products O8 Mar 2019

Accessories for IEC Inlet Filters and Power Entry Modules

The accessories displayed are a selection of available accessories for IEC Inlet filters and IEC Power entry modules. As they are displayed in a general way there might be variants of the filters where the accessories are not available.

For further information please ask your local Schaffner Sales Partner and visit our homepage https://www.schaffner.com/.

Power Cord with Locking System for Inlet Filters IL 13, IL 13 P, IL 19



Link to Datasheet: <u>Datasheet IEC C13/</u> <u>C19 locking cable</u>

The locking system has a tensile force of typical 200N.

It is recommended to use it with flange mount filters.

Lock Power Cords with IEC Inlets and Filters"

Schaffner power cords with IEC lock guard against accidental disconnection of all electrical appliances with an IEC inlet. No exchange or modification of the IEC inlet or IEC inlet filter system is

needed. Easy retrofit for all electronic equipments and devices IEC C13 Rewireable Connector for individual Power Cord with Locking System



Link to Datasheet: <u>Datasheet IEC C13</u> rewireable

The locking system has a tensile force of typical 300N. It is recommended to use it with flange mount filters. For details refer to our Application Note "Using IEC Lock Power Cords with IEC Inlets and Filters" Schaffner power connector with IEC lock guard against accidental disconnection of all electrical appliances with an IEC inlet. No exchange or modification of the IEC inlet or IEC inlet filter system is needed. Easy retrofit for all electronic equipments and devices.



Headquarters, global innovation and development

Switzerland

Schaffner Group

Nordstrasse 11 4542 Luterbach T+41 32 681 66 26 info@schaffner.com

To find your local partner within Schaffner's global network: www.schaffner.com

© 2018 Schaffner Group

The content of this document has been carefully checked and understood. However, neither Schaffner nor its subsidiaries assume any liability whatsoever for any errors or inaccuracies of this document and the consequences thereof. Published specifications are subject to change without notice. Product suitability for any area of application must ultimately be determined by the customer. In all cases, products must never be operated outside their published specifications. Schaffner does not guarantee the availability of all published products. This disclaimer shall be governed by substantive Swiss law and resulting disputes shall be settled by the courts at the place of business of Schaffner Holding AG. Latest publications and a complete disclaimer can be downloaded from the Schaffner website. All trademarks recognized.



Sales and application centers

China

Schaffner EMC Ltd. Shanghai

T20-3 C, No 565 Chuangye Road, Pudong district 201201 Shanghai T +86 21 3813 9500 cschina@schaffner.com www.schaffner.com.cn

Finland

Schaffner Oy

Sauvonrinne 19 H 08500 Lohja T+358 10 567 2855 finlandsales@schaffner.com

France

Schaffner EMC S.A.S.

16-20 Rue Louis Rameau 95875 Bezons T +33 1 34 34 30 60 F +33 1 39 47 02 28 francesales@schaffner.com

German

Schaffner Deutschland GmbH

Schoemperlenstrasse 12B 76185 Karlsruhe T +49 721 56910 F +49 721 569110 germanysales@schaffner.com

Indi

Schaffner India Pvt. Ltd

REGUS WORLD TRADE CENTRE
WTC, 22nd Floor Unit No 2238, Brigade
Gateway Campus, 26/1, Dr. Rajkumar Road
Malleshwaram (W)
560055 Bangalore
T+91 80 67935355
indiasales@schaffner.com

Italy

Schaffner EMC S.r.l.

Via Ticino, 30 20900 Monza (MB) T +39 039 21 41 070 italysales@schaffner.com

Japan

Schaffner EMC K.K.

1-32-12, Kamiuma, Setagaya-ku 7F Mitsui-seimei Sangenjaya Bldg. 154-0011 Tokyo T +81 3 5712 3650 F +81 3 5712 3651 japansales@schaffner.com www.schaffner.jp

Singapore

Schaffner EMC Pte Ltd.

#05-09, Kg Ubi Ind. Estate 408705 Singapore T +65 6377 3283 F +65 6377 3281 singaporesales@schaffner.com

Snain

Schaffner EMC España

Calle Caléndula 93, Miniparc III, Edificio E El Soto de Moraleja, Alcobendas 28109 Madrid T +34 917 912 900 F +34 917 912 901 spainsales@schaffner.com

Sweder

Schaffner EMC AB

Tegeluddsvägen 76, 2tr 115 28 Stockholm T +46 8 5050 2425 swedensales@schaffner.com www.schaffner.com

Switzerland

Schaffner EMV AG

Nordstrasse 11 4542 Luterbach T+41 32 681 66 26 switzerlandsales@schaffner.com

Taiwan ROC

Schaffner EMV Ltd.

20 Floor-2, No 97, Section 1, XinTai 5th Road 22175 XiZhi District New Taipei City 22175 T +886 2 2697 5500 F +886 2 2697 5533 taiwansales@schaffner.com www.schaffner.com.tw

Thailand

Schaffner EMC Co. Ltd.

Northern Region Industrial Estate 67 Moo 4 Tambon Ban Klang Amphur Muangg P.O. Box 14 51000 Lamphun T +66 53 58 11 04 F +66 53 58 10 19 thailandsales@schaffner.com

United Kingdom

Schaffner Ltd.

5 Ashville Way, Molly Millars Lane Wokingham RG41 2PL Berkshire T +44 118 9770070 F +44 118 9792969 uksales@schaffner.com

USA

Schaffner EMC Inc.

52 Mayfield Avenue Edison, New Jersey T+1 732 225 9533 F+1 732 225 4789 usasales@schaffner.com www.schaffnerusa.com

Schaffner North America

6722 Thirlane Road 24019 Roanoke, Virginia T +1 276 228 7943 F +1 276 228 7953

Schaffner North America

823 Fairview Road 24382 Wytheville, Virginia T +1 276 228 7943 F +1 276 228 7258