


DL2000

High Brightness 6" LED Downlight Module



Overview

Heatron's Innovation Series DL2000 recessed downlight module helps luminaire manufacturers expand their product lines and bring new LED fixtures to market quickly and affordably. The Innovation Series provides OEM's access to an advanced technology platform that has met LM79 approvals and is UL8750 recognized.

The advanced optical system offers a visually comfortable presentation while delivering 2100 lumens using a mere 40 watts of energy. Lighting class LEDs are used in conjunction with a mixing chamber and diffusing lens which shields direct view of LEDs. The reflector design balances the luminaire's brightness and provides a uniform, glare-free appearance.

The downlight module features an integrated cast aluminum thermal design, which efficiently transfers heat away from the LEDs using natural convection and ensures optimal performance and long life.

The DL2000 is designed to last 50,000 hours at L70 and is backed by a 5 year limited warranty.

Transforming Your Vision into Higher Performance Solutions





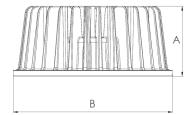


DL2000 6" LED Downlight Module

Mechanical Dimensions

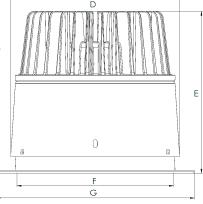
Option 1

Lens, diffuser and retaining ring



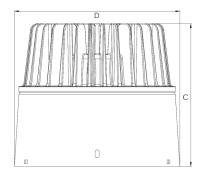
Option 2

Lens, diffuser, lower housing, spring clips and trim ring



Option 3Lens, diffuser and

lower housing



Dimensions	Inches	Millimeters
Α	2.70	68.58
В	Ø 6.15	Ø 156.21
С	5.60	142.24
D	Ø 6.50	Ø 165.10
Е	6.25	158.75
F	Ø 6.00	Ø 152.40
G	Ø 7.64	Ø 194.06
Н	16.89	429.06

Indoor Applications

- Retail
- Commercial
- Hospitality
- Institutions
- Health Care

Key Features

- Light intensity exceeds a 150W incandescent or 32W Watt CFL lamp
- 80 CR
- Optimized thermal management for maximum performance, long life and reliability
- 5 year limited warranty
- Rapid regulatory approval of final luminaire enabled by using a UL
 8750 class II recognized light module
- Contains no mercury

Product Features

Wiring

- Side exit wiring port supplied with 15" armored aluminum BX cable
- Top exit wiring port supplied with 18" 18-gage wire with strain relief

Lens

- Impact-resistant polycarbonate
- High lumen transmission
- Diffusing for uniform illumination

Heat Sink

 High efficiency integrated heat sink effectively transfers heat away from the LED for reliable operation

Weight

• 2.5 lbs. (1.13 kg)

Testing

• Tested in accordance with IESNA LM79 by an independent laboratory

Lifetime

 Estimated Lumen Depreciation (LM80 standard) 70% of initial lumens (L70) at 50,000 hours

LED Module

1. Integrated cast aluminum heat sink

2. Optical mixing chamber with diffuser and lens

- 3. Lower housing
- 4. Trim ring
- 5. Retaining ring

Ordering	g Inforn	nation [Example: JDH					
Internal	Sorios	Internal	Color	Minimum	Beam	Wiring Port	Option	Internal
memai	Selles	memai	Temperature	CRI	Angle	Location	Opilon	memai
JDHT	6R	A14	30 - 3000 K	80	70°	Т Тор	01 - lens, diffuser and retaining ring	NSA
			35 - 3500 K	80		S Side	02 - lens, diffuser, lower housing and trim ring	
			40 - 4000 K	80			03 - lens, diffuser and lower housing	

DL2000 6" LED Downlight Module

Technical Details

Optical Parameters	
CCT (Kelvin)	3000 K, 3500 K, 4000 K
Lumen Values	2100
CRI (min)	80
Beam Angle	70
Floatrical Parameters Ta = 25°C	Naminal Maximum

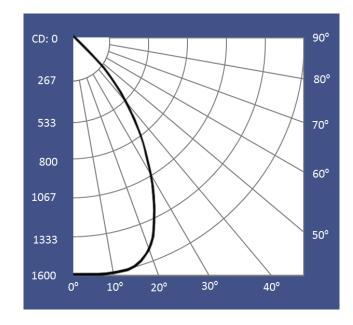
Electrical Parameters Ta = 25°C	Nominal	Maximum
Forward Voltage Volts DC	38.10	40.80
Forward Current Amps	1.05	1.05
Power Consumption Watts (W)	38.10	40.80

Operate with a 1050mA constant current LED driver capable of operating up to 48 Watts. Actual wattage may vary by +/-10%. Driver not supplied by Heatron.

Operating Conditions	Typical	Maximum
Ambient Operating Temperature °C	25°	35°
Case Temperature °C (Tc)		70°
Storage Temperature Range °C	-25° to	+50°

Operation beyond recommended maximum levels may result in a reduction of product performance and lifetime.

Initial Footcandles										
Distance to Illuminated Plane (feet)	Footcandles Beam Center	Vertical Beam Width	Horizontal Beam Width							
A'	24.6	11.2	11.2							
10	15.7	14.0	14.0							
/ 12' \	10.9	16.8	16.8							
14'	8.0	19.6	19.6							
/ 16'	6.2	22.4	22.4							
18'	4.9	25.2	25.2							
20'	3.9	28.0	28.0							
/ 22'	3.3	30.8	30.8							



	nen Sumr Iges at 25	
Zone	Lumens	% of Luminaire
0 - 30	1212	59.8
0 - 40	1740	85.8

Zone	Lumens	/o OI
		Luminaire
0 - 30	1212	59.8
0 - 40	1740	85.8
0 - 60	2021	99.7
0 - 90	2027	100
Luminan	ce Data	

Candela/M ²	
Angle	Average 0°
45°	27651
55°	1232
65°	544
75°	339
85°	126

Candela Distribution						
Angle	Candela					
0°	1573					
5°	1582					
15°	1596					
25°	1353					
35°	845					
45°	357					
55°	13					
65°	4					
75°	2					
85°	0					
90°	0					

Candela Distribution							
Angle	Candela						
0°	1573						
5°	1582						
15°	1596						
25°	1353						
35°	845						
45°	357						
55°	13						
65°	4						
75°	2						
85° 0							
90° 0							
Specifications	subject to change.						

Coeff	Coefficients of Utilization																	
ή	% Effective Ceiling Cavity Reflectance																	
m Cavity Ratio		80	%			70	0%			50%			30%			10%		0%
Room						20%	Effec	tive F	loor (Cavit	y Ref	lecto	ince					
Ro	70	50	30	10	70	50	30	10	50	30	10	50	30	10	50	30	10	0
0	119	119	119	119	116	116	116	116	111	111	111	106	106	106	102	102	102	100
1	113	110	108	105	111	108	106	103	104	102	100	100	99	97	97	96	94	93
2	107	102	97	94	105	100	96	93	97	93	91	94	91	89	91	89	87	85
3	101	94	89	84	99	93	88	84	90	86	82	88	84	81	88	82	80	78
4	95	87	81	77	93	86	80	76	84	79	75	82	78	74	80	76	73	72
5	90	81	75	70	88	80	74	70	78	73	69	76	72	68	75	71	68	66
6	85	75	69	64	83	74	68	64	73	67	63	71	67	63	70	66	62	61
7	80	70	63	59	79	69	63	59	68	62	58	67	62	58	66	61	58	56
8	76	65	59	54	74	65	59	54	64	58	54	63	57	54	62	57	54	52
9	72	61	55	50	70	61	55	50	60	54	50	59	54	50	58	53	50	48
10	68	57	51	47	67	57	51	47	56	50	47	55	50	47	54	50	46	45







About Heatron LED Integration

Heatron LED Integration helps OEMs reduce costs, speed time to market and ensure superior quality and performance. Heatron LED Integration leverages the engineering disciplines of optical, electrical and mechanical design, with expertise in thermal management.

Offering various levels of integration ranging from design and manufacture of component level LED light engines to turnkey lighting solutions, Heatron designs for a broad range of uses, including indoor, outdoor, commercial, industrial, healthcare and transportation lighting applications.

Heatron, Inc. – Transforming Your Vision into Higher Performance Solutions. For more information about Heatron LED Integration, its products, services and manufacturing, visit www.heatron.com

3000 Wilson Avenue Leavenworth, KS 66048-4637 USA 877.553.9070 P: 1.913.651.4420 • F: 1.913.651.5352

www.heatron.com • sales@heatron.com ISO 9001 • Registered by Underwriters Laboratories, Inc.



Mouser Electronics

Authorized Distributor

Click to View Pricing, Inventory, Delivery & Lifecycle Information:

Heatron:

JDHT6R-A1430-8070-S02-NSA JDHT6R-A1435-8070-S02-NSA