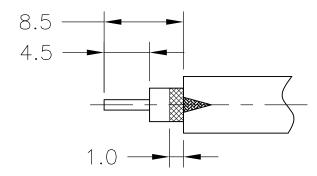
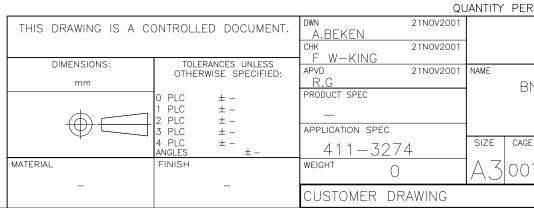
	3		2				1			
THIS DRAWING IS UNPUBLISHED.	RELEASED FOR PUBLICATION - ,					REVISIONS				
C) COPYRIGHT - By -	ALL RIGHTS RESERVED.		-	P LTR		DESCRIPTION		DATE	DWN	APVD
NOTES:				С	REVISE PER	ECO-14-017963		19SEP201	6 LN	RS
<b>^</b>	PER LABELED BAG PACKAGED. LABELED PER TEC-107-115									
Ag PLATING										
COLOR: WHITE										
4 <u>ELECTRICAL CHARACTERISTICS</u> FREQUENCY RANGE: NOMINAL IMPEDANCE: INSULATION RESISTANCE: WORKING VOLTAGE: DIELECTRIC WITHSTAND VOLTAGE: CONTACT RESISTANCE: CENTRE CONTACT: OUTER CONTACT: VSWR @ 4GHz: INSERTION LOSS dB @ x 3 GHz:	DC — 4 GHz 50 Ohm 5000 MOhm 500 Volts RMS at Sea Level 1200 Volts RMS Max 1.00 mOhm Max 1.30:1 Max 0.30 Max		3 4 5 6		) (8) (9)			<u>↓</u>		
<ul> <li>5 <u>MECHANICAL CHARACTERISTICS</u> CABLE RETENTION FORCE: DURABILITY:</li> <li>6 <u>ENVIRONMENTAL CHARACTERISTICS</u> OPERATING TEMPERATURE:</li> <li>7 ALL DIMENSIONS ARE NOMINAL FOR</li> </ul>	170N Min 500 Cycles Min -65 to +165 DegC	- ø14.5					ø3.10	11.0 HEX		
7 ALL DIMENSIONS ARE NOMINAL FOR ONLY UNLESS OTHERWISE STATED	REFERENCE	<u> </u>								
8 FOR USE ON CABLES: RG58C/U, 14	41A/U, URM43, 76, BELDEN 9907		FL	ATS	11,1					
STRAY PACKAGE							- 2.5			



RECOMMENDED STRIPPING DIMENSIONS



В

А

50 OHM —							
AGE CODE	DRAWING NO				RES	TRICTED TO	
0779	<b>C-</b> 14 <sup>-</sup>	78401				—	
		scale 1:1	SHEET	1 OF	1	rev C	

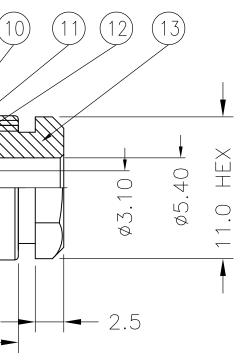
TE Connectivity

BNC STRAIGHT PLUG SOLDER (PS) RG58 50 OHM

E TE

1	1	BRASS	WASHER	12
1	1	BRASS	CLAMP	11
1	1	BRASS	SLEEVE	10
1	1	PTFE	INSULATOR II	9
1	1	BRASS	WASHER	8
1	1	BRASS	CENTER CONTACT	7
1	1	STEEL	SPRING	6
1	1	PHOS BRONZE	RING	5
1	1	SILICONE RUBBER	GASKET	4
1	1	PTFE	INSULATOR I	3
1	1	BRASS	BODY	2
1	1	BRASS	SHELL	1
60	10	MATERIAL	DESCRIPTION	ITEM
$\triangle$	$\overline{\Lambda}$			
ER A	(SSY	PARTS L	IST	

В



## **Mouser Electronics**

Authorized Distributor

Click to View Pricing, Inventory, Delivery & Lifecycle Information:

TE Connectivity: 1-1478401-0