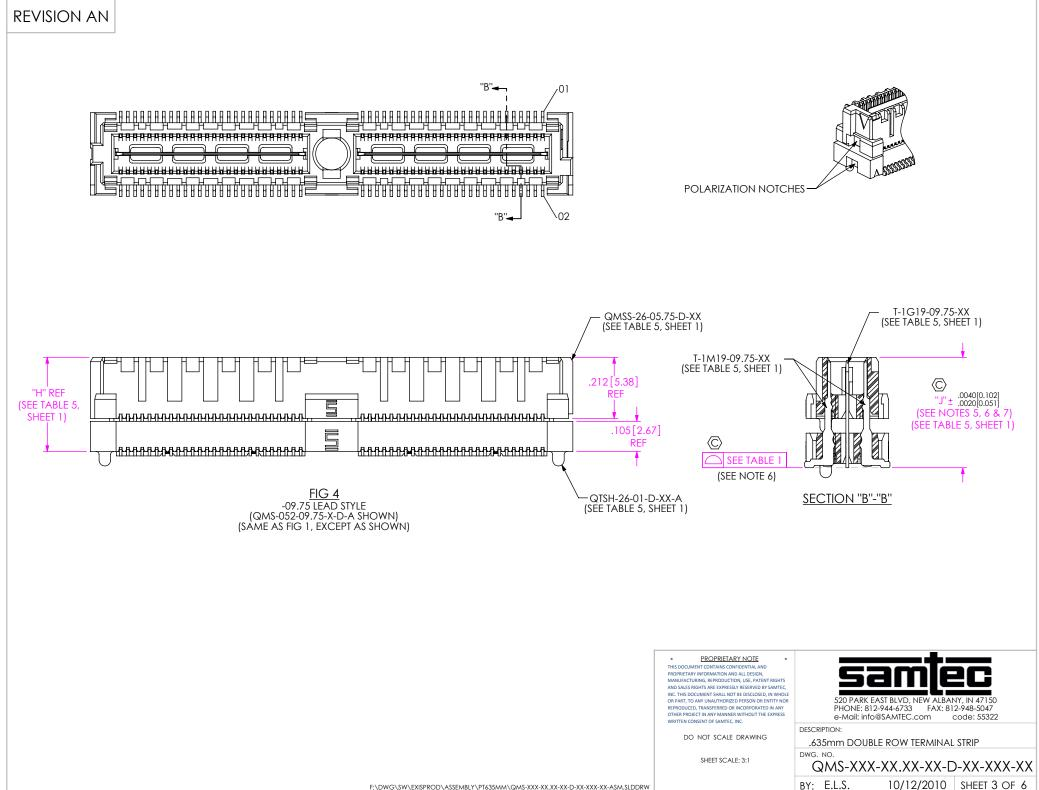


F:\DWG\SW\EXISPROD\ASSEMBLY\PT635MM\QMS-XXX-XX.XX-XX-D-XX-XXX-ASM.SLDDRW



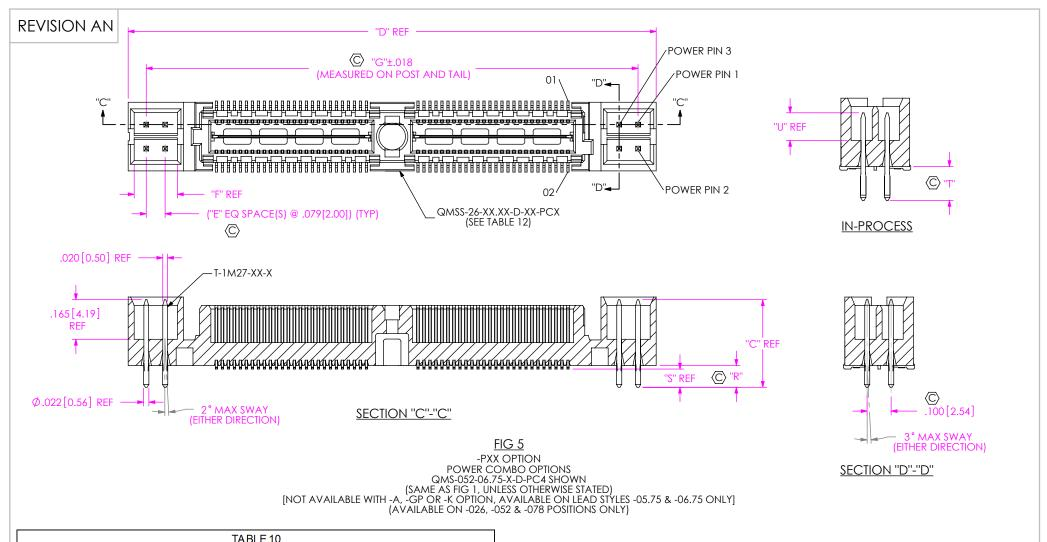


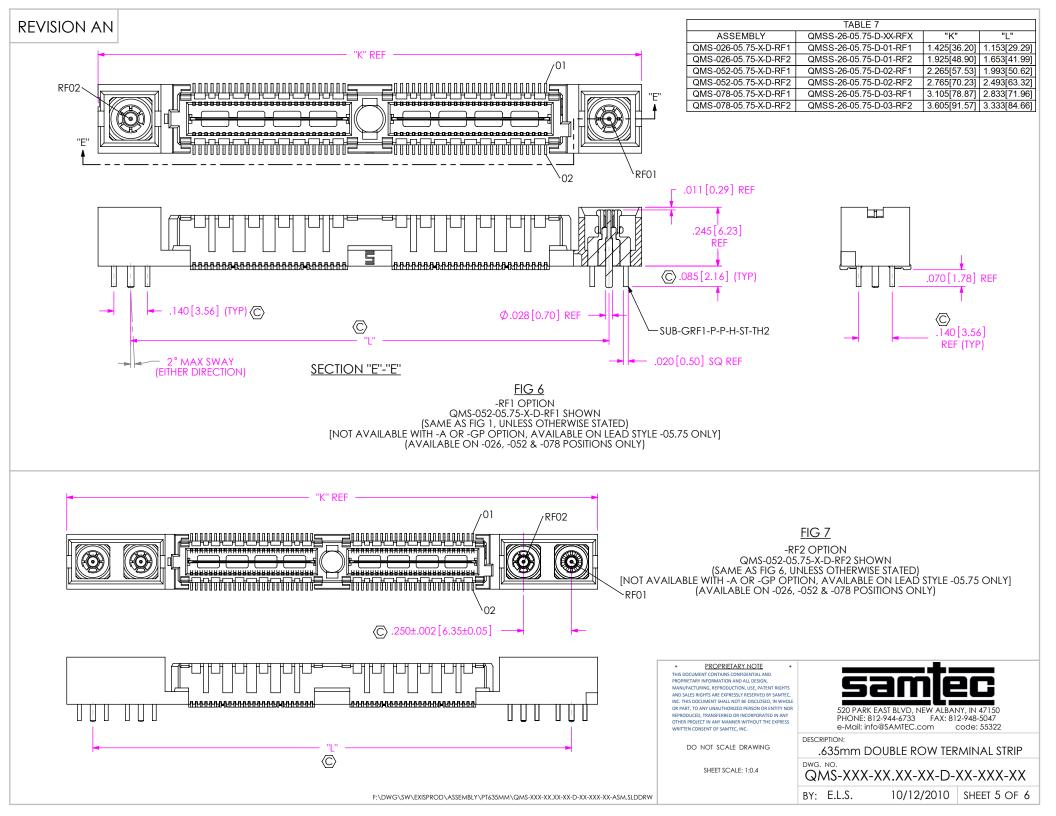
TABLE 12						
LEAD STYLE	POWER OPTION	BODY				
-06.75	PX4	QMSS-26-06.75-D-XX-PC4				
-06.75	PX8	QMSS-26-06.75-D-XX-PC8				
-05.75	PX4	QMSS-26-05.75-D-XX-PC4				
-05.75	PX8	QMSS-26-05.75-D-XX-PC8				

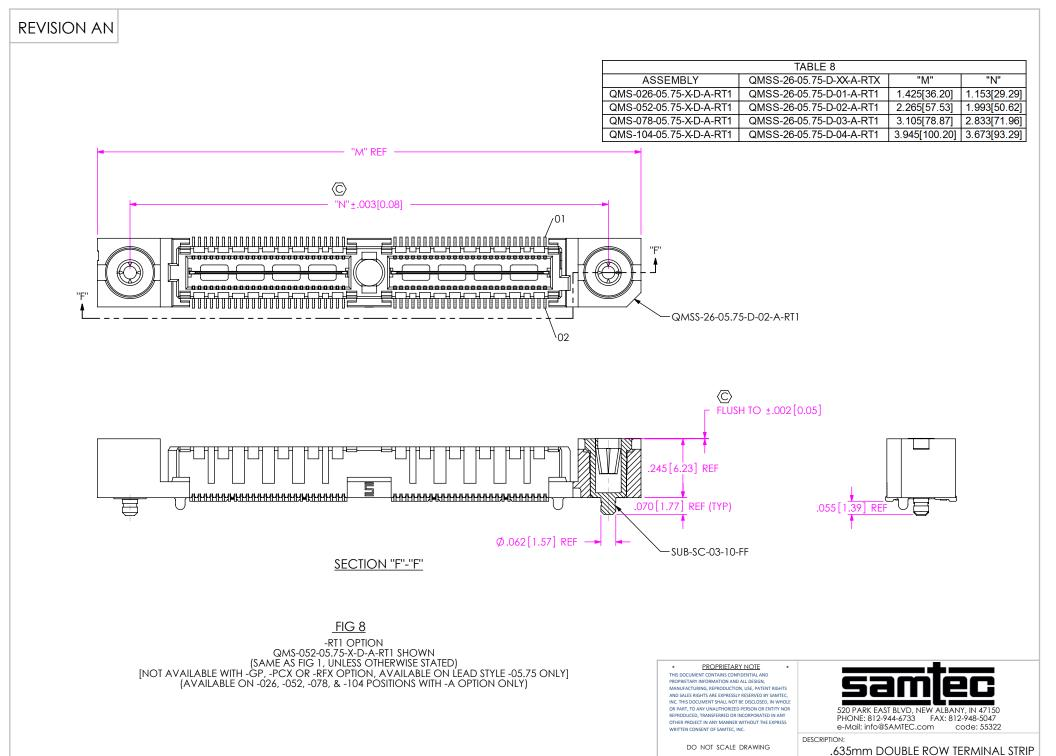
PROPRIETARY NOTE     THIS DOCUMENT CONTAINS CONFIDENTIAL AND PROPRIETARY INFORMATION AND AND LOBSION, MANUFACTURING, REPRODUCTION, USE, PATENT RIGHTS AND SALES BIGGITS ARE EXPRESS IN SWHOLE OR PART, TO ANY UNANTEN MOLSOPORTED IN ANY OTHER PROJECT IN ANY MANNER WITHOUT THE EXPRESS WITTEN CONSENT OF SAMTEC, INC.	520 PARK EAST BLVD, NEW ALBANY, IN 47150 PHONE: 812-944-6733 FAX: 812-948-5047 e-Mail: info@SAMTEC.com code: 55322					
DO NOT SCALE DRAWING	description: .635mm DOUBLE ROW TERMINAL STRIP					
SHEET SCALE: 1:0.4	DWG. NO. QMS-XXX-XX.XX-XX-D-XX-XXX-XX					
	BY: E.L.S. 10/12/2010 SHEET 4 OF 6					

ASSEMBLY	"D"	"E'	"F"	"G"			
QMS-026-XX.XX-X-D-X-PX4	1.360[34.54]	1	.180[4.57]	1.209[30.71]			
QMS-026-XX.XX-X-D-X-PX8	1.675[42.55]	3	.337[8.56]	1.524[38.71]			
QMS-052-XX.XX-X-D-X-PX4	2.200[55.88]	1	.180[4.57]	2.049[52.04]			
QMS-052-XX.XX-X-D-X-PX8	2.515[63.88]	3	.337[8.56]	2.364[60.05]			
QMS-078-XX.XX-X-D-X-PX4	3.040[77.22]	1	.180[4.57]	2.889[73.38]			
QMS-078-XX.XX-X-D-X-PX8	3.355[85.22]	3	.337[8.56]	3.204[81.38]			

TABLE 11										
LEAD STYLE	POWER OPTION	TERMINAL	"C"	"R"	"S"	ידי	"U"			
-06.75	PCX	T-1M27-01-S	.365[9.27]	.091[2.31]	.076[1.93]	.132[3.35]	.124[3.15]			
-06.75	PTX	T-1M27-03-S	.400[10.16]	.126[3.20]	.111[2.82]	.132[3.35]	.159[4.04]			
-05.75	PCX	T-1M27-02-S	.326[8.28]	.086[2.18]	.071[1.80]	.172[4.37]	.079[2.01]			
-05.75	PTX	T-1M27-01-S	.365[9.27]	.125[3.18]	.110[2.79]	.172[4.37]	.118[3.00]			

F:\DWG\SW\EXISPROD\ASSEMBLY\PT635MM\QMS-XXX-XX.XX-D-XX-XXX-ASM.SLDDRW





F:\DWG\SW\EXISPROD\ASSEMBLY\PT635MM\QMS-XXX-XX.XX-XX-D-XX-XXX-XX-ASM.SLDDRW

DWG. NO.

BY: E.L.S.

QMS-XXX-XX.XX-XX-D-XX-XXX-XX

10/12/2010 SHEET 6 OF 6

SHEET SCALE: 1:0.4