Features LED DRIVER

- Universal AC Input
- Constant Current Operation
- Suitable for High Brightness LED Products
- Built-In Active PFC Function
- Overvoltage-, Short Circuit- and Overtemperature Protection
- Built-In 3 in 1 Dimming
- IP67 Rated
- Class 2 Power Unit UL1310

Selection Guide

Part Number	Output Voltage	Rated Power	Rated Current (mA)	Output Voltage Range	Efficiency
	(VDC)	(W)	(IIIA)	(V)	(typ.)
RACD60-1050A _	57	60	<u> 105 - 1050</u>	40 - 57	88%
RACD60-120(A	230 48 500	(₅ 1- ⁹	V 2) (7 - 3 -	§2), E	88%
RACD60-1650A	36	60	165 - 1650	24 - 36	87%
RACD60-2500A	24		250 - 2500	15 - 24	86%
RACD60-4200A	MEV	√ ⁵ î) F	(20 4000	3 - 12	86%

Specifications (measured at 230VAC and 25°C ambient temperature)

Input Frequency Range
240VAC >0.94 277VAC >0.92 THD Full Load, 115VAC 12% max. Full Load, 230VAC 18% max. DC Dimming DC 1-10V PWM Dimming Puls: Hi=10V Low=0V, Duty: 10% - 100%, Fsw 0.5 - 3KHz Resistance Dimming 10K - 100K Ω Current Accuracy ±5% AC Input Current 100-240VAC 0.8A 277VAC 0.4A Inrush Current (Cold Start) 240VAC 70A Leakage Current <0.5mA / 240VAC
277VAC >0.92
THD Full Load, 115VAC Full Load, 230VAC 12% max. DC Dimming DC 1-10V PWM Dimming Puls: Hi=10V Low=0V, Duty: 10% - 100%, Fsw 0.5 - 3KHz Resistance Dimming 10K - 100K Ω Current Accuracy ±5% AC Input Current 100-240VAC 0.8A 277VAC 0.4A Inrush Current (Cold Start) 240VAC 70A Leakage Current <0.5mA / 240VAC
Full Load, 230VAC 18% max. DC Dimming DC 1-10V PWM Dimming Puls: Hi=10V Low=0V, Duty: 10% - 100%, Fsw 0.5 - 3KHz Resistance Dimming 10K - 100K Ω Current Accuracy ±5% AC Input Current 100-240VAC 0.8A 277VAC 0.4A Inrush Current (Cold Start) 240VAC 70A Leakage Current <0.5mA / 240VAC
DC Dimming DC 1-10V PWM Dimming Puls: Hi=10V Low=0V, Duty: 10% - 100%, Fsw 0.5 - 3KHz Resistance Dimming 10K - 100K Ω Current Accuracy ±5% AC Input Current 100-240VAC 0.8A 277VAC 0.4A Inrush Current (Cold Start) 240VAC 70A Leakage Current <0.5mA / 240VAC
PWM Dimming Puls: Hi=10V Low=0V, Duty: 10% - 100%, Fsw 0.5 - 3KHz Resistance Dimming 10K - 100K Ω Current Accuracy ±5% AC Input Current 100-240VAC 0.8A 277VAC 0.4A Inrush Current (Cold Start) 240VAC 70A Leakage Current <0.5mA / 240VAC
$\begin{array}{c ccccccccccccccccccccccccccccccccccc$
Current Accuracy ±5% AC Input Current 100-240VAC 0.8A 277VAC 0.4A Inrush Current (Cold Start) 240VAC 70A Leakage Current <0.5mA / 240VAC
AC Input Current 100-240VAC 277VAC 0.8A 277VAC Inrush Current (Cold Start) 240VAC 70A Leakage Current <0.5mA / 240VAC
277VAC 0.4A Inrush Current (Cold Start) 240VAC 70A Leakage Current <0.5mA / 240VAC
Inrush Current (Cold Start) 240VAC 70A Leakage Current <0.5mA / 240VAC
Leakage Current<0.5mA / 240VACStart-up Time (at Full Load)<2sec
Start-up Time (at Full Load) <2sec
ISOIATION VOITAGE 3.75KVAC / 1 MINUTE
Short Circuit Protection Hiccup
Over Voltage Protection 12V 13.2 - 15.6V
24V 26.4 - 31.2V
36V 39.6 - 46.8V
48V 52.8 - 62.4V
57V 62.7 - 70V
Over Temperature Protection $105 \pm 10^{\circ}$ C, Latch Mode
Vibration 10-500Hz, 2G, 60 Min. along X, Y and Z
Storage Humidity 10% - 90% RH
Operating Humidity 20% - 90% RH Non-Condensing
Weight 420g
Operating Temperature -30°C to +50°C
Storage Temperature -40°C to +60°C
Ripple & Noise 12V, 24V 200mV
(at 20MHz bandwidth using 0.1uF & 47uF capacitor) 36V, 48V, 57V 250mV
IP Rating IP67
Isolation Resistance $100M\Omega / 500VDC$ at 25°C
Dimension (L*W*H) 179*45.1*32.5mm
Design Lifetime 70 x 10 ³ hours max.
MTBF (+25°C) using MIL-HDBK 217F 200 x 10³ hours min.
continued on next page

LIGHTLINE

AC/DC-Converter with 5 year Warranty



60 Watt PFC Single Output



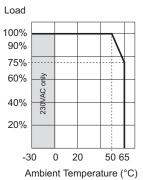


EN 61347-1 Certified EN 61347-2-13 Certified UL8750 Certified

RACD60-A

Derating-Graph

(Ambient Temperature)



Note:

All LED Drivers may not be used without a load. They must be switched on the primary side only. Noncompliance may damage the LED or reduce its lifetime.

Refer to Application Notes



RACD60-A Series

Specifications (measured at 230VAC and 25°C ambient temperature)

Safety Standards LED Lighting Safety Report: E340696 UL8750 LED Lighting Safety (Canada) Report: E340696 cUL8750 Class 2 Power Supply Safety Report: E340696 UL1310 Extra Low-Voltage Class 2 Output Report: E340696 CSA C22.2 No. 223-M91 LED equipment for lighting application Report: E340696 CSA C22.2 No. 250.13-12

EN61347-1 EN61347-2-13 EN61000-3-2 Class C EN61000-3-3 EN61000-4-2,3,4,5,6,8,11

EN61547

EN55015 FCC15

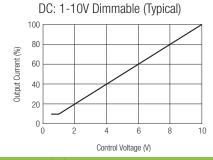
3 in 1 Dimming Control (DC / PWM / Resistance)

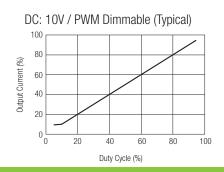
10K-100K Resistor Dimmable (Typical):

Resistor	Single-Driver	10K	20K	30K	40K	50K	60K	70K	80K	90K	100K
	Multi-Driver	10K/N	20K/N	30K/N	40K/N	50K/N	60K/N	70K/N	80K/N	90K/N	100K/N
	lout (%)	10%	20%	30%	40%	50%	60%	70%	80%	90%	100%

The length of extended wire for DIM+/- shall not exeed 20 meters. (wire \leq 20m)

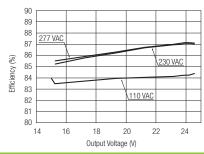
N = The number of dimmer drivers should not exceed 15. ($N \le 15 \text{mS}$)





Typical Characteristics

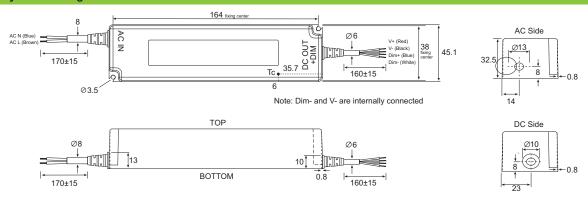
Efficiency vs Load over Vin RACD60-2500A



Maximum Number of LED drivers per circuit breakers

Condition	Circuit Breaker	Circuit Breaker Current				
	Тур	10A	16A	20A	25A	
115VAC, 10hm 90° phase angle	С	12	20	24	31	
230VAC, 10hm	В	13	21	25	32	
90° phase angle	С	21	35	41	51	
		i				
277VAC, 10hm	В	15	24	29	37	
90° phase angle	С	24	40	47	58	

Package Style & Pinning



The product information and specifications are subject to change without prior notice. RECOM products are not authorized for use in safety-critical applications (such as life support) without RECOM's explicit written consent. A safety-critical application is defined as an application where a failure of a RECOM product may reasonably be expected to endanger or cause loss of life, inflict bodily harm or damage property. The buyer shall indemnify and hold harmless RECOM, its affiliated companies and its representatives against any damage claims in connection with the unauthorized use of RECOM products in such safety-critical applications.

Mouser Electronics

Authorized Distributor

Click to View Pricing, Inventory, Delivery & Lifecycle Information:

RECOM:

RACD60-1050A RACD60-1200A RACD60-1650A RACD60-4200A RACD60-2500A