Effective October 2015 Supersedes September 2014

SS-5H 300V Subminiature, radial leaded, time-delay fuses





Product description

- Radial leaded, time delay with high breaking capacity
- Designed to IEC60127-3
- Plastic cap and base, flammability UL 94V0
- Protects against harmful overcurrents in primary and secondary applications
- Small rectangular-leaded design utilizes less board space
- High frequency vibration: MIL-STD-202F, Method 201A
- Halogen free, lead free, RoHS compliant

Applications

Primary and secondary circuit protection:

BUSSMANN SERIES

- Power supplies
- Notebooks and laptops
- · Appliances and white goods
- Lighting ballasts
- Power adapters
- Set top boxes
- LED/LCD televisions and displays
- Air conditioners
- Battery chargers

Agency information

- UL Recognition: File E19180, Guide JDYX2/ JDYX8
- VDE: 40031800
- TUV: J50190080
- CQC: 11012056980
- PSE: JET 1641-31007-1006 (1- 5A); JET 1641-31007-1007 (6.3A)
- KC: SU05011-11001 (1~2.5A); SU05011-11002 (3.15~6.3A)

Ordering

Specify part number and packaging suffix as shown

Part number SS-5H-1A Packaging suffix -AP

Packaging suffixes

250V Version

- -AP (1000 parts Ammo pack, Pitch =12.7mm)
- -BK (200 parts in a polybag, Lead L=4.3 ±0.3mm)
- -BK2 (200 parts in a polybag, Lead L=21 ±3.0mm)

300V Version

- -APH (1000 parts Ammo pack, Pitch =12.7mm)
- -BKH (200 parts in a polybag, Lead L=4.3 ±0.3mm)
- -BK2H (200 parts in a polybag, Lead L=21 ±3.0mm



Electrical characteristics

I <u>.</u>	1.51 min minute	2.11 max minute	2.751 min ms	2.751 max s	4l min ms	4I _n max s	10l min ms	10l _n max ms
1A - 6.3A	60	2	400	10	150	3	20	150

Product specifications

Part number	Voltage rating ¹ AC	Interrupting rating at rated voltage (50Hz) AC (amps)	Typical DC cold resistance ² (m Ω)	Typical melting³ I²t (A2s)	Typical voltage drop⁴ (mV)	VDE ¹	TUV	CURUs ¹	CQC ¹	KC ¹	PSE+ JET ¹
SS-5H-1A	300	100	78	7.4	94.5	Х	Х	Х	Х	Х	Х
SS-5H-1.25A	300	100	57	12.8	87	Х	Х	Х	Х	Х	Х
SS-5H-1.6A	300	100	43	23	79	Х	Х	Х	Х	Х	Х
SS-5H-2A	300	100	31.2	29.8	75	Х	Х	Х	Х	Х	Х
SS-5H-2.5A	300	100	23.0	40.3	73.5	Х	Х	Х	Х	Х	Х
SS-5H-3.15A	300	100	17.5	67	62.5	Х	Х	Х	Х	Х	Х
SS-5H-4A	300	100	12	87	60.5	Х	Х	Х	Х	Х	Х
SS-5H-5A	300	100	7.35	120	43	Х	Х	Х	Х	Х	Х
SS-5H-6.3A	300	100	7.4	176	59	Х	Х	Х	Х	Х	Х

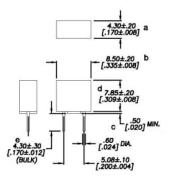
1. CQC and KC-Mark voltage rating only 250Vac. VDE, TUV, cURus and PSE voltage ratings given at both 250Vac and 300Vac

Typical cold resistance (measured at <10% of rated current)

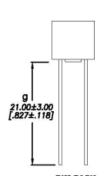
3. I²T value is measured at 10I₀ DC

4. Typical voltage drop (voltage drop was measured at 20°C ambient temperature at rated current)

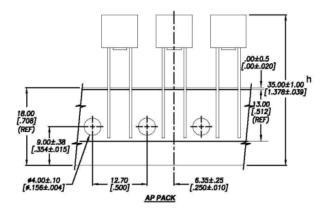
Dimensions and packaging (mm)



BK PACK

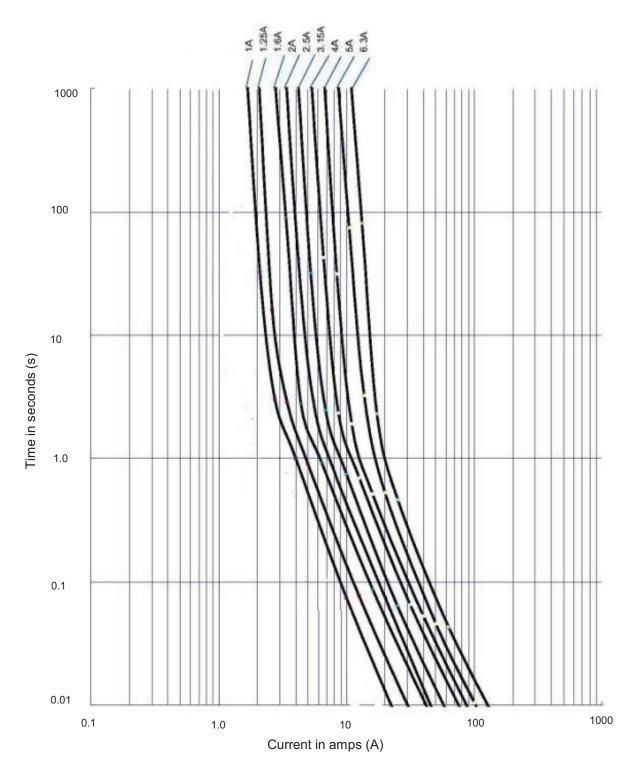


BK2 PACK



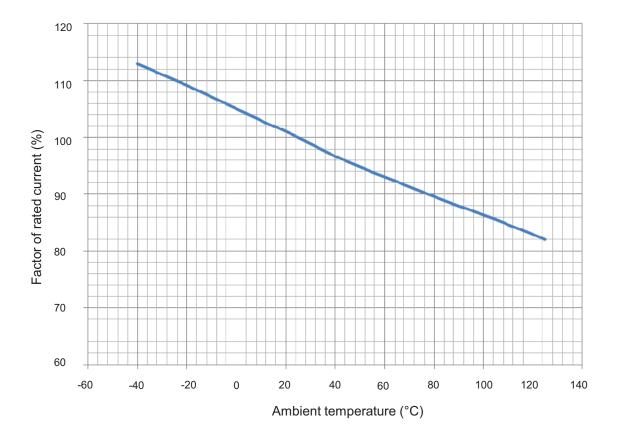
SS-5H 300V Subminiature, radial leaded, time-delay fuses

Time vs. current curve



Temperature derating curve

Normal Operating Temperature: 25°C±2°C



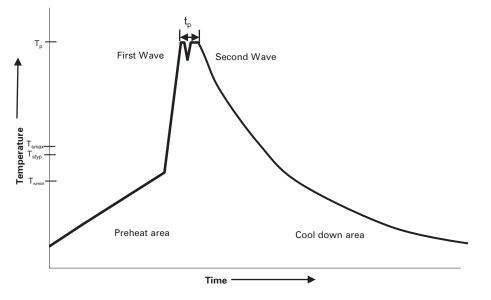
Environmental data

Operating temperature -40°C to 125°C w ith proper correction factor applied	
Storage temperature -10°C to 40°C	
Solderability-EIA-186-9E Method 9	
High Frequency Vibration Test-Withstands 10-55Hz per MIL-STD-202F, Method 201A	
Endurance Test-IEC60127-3/4	

SS-5H 300V Subminiature, radial leaded, time-delay fuses

Wave solder profile

Reflow soldering not recommended



Reference EN 61760-1:2006

100°C	100°C		
	100°C		
120°C	120°C		
130°C	130°C		
70 seconds	70 seconds		
150°C max.	150°C max.		
235°C – 260°C	250°C – 260°C		
10 seconds max 5 seconds max each wave	10 seconds max 5 seconds max each wave		
~ 2 K/s min ~3.5 K/s typ ~5 K/s max	~ 2 K/s min ~3.5 K/s typ ~5 K/s max		
4 minutes	4 minutes		
	70 seconds 150°C max. 235°C – 260°C 10 seconds max 5 seconds max each wave ~ 2 K/s min ~3.5 K/s typ ~5 K/s max		

Manual solder

350°C, 4-5 seconds (by soldering iron), generally manual hand soldering is not recommended.

Life Support Policy: Eaton does not authorize the use of any of its products for use in life support devices or systems without the express written approval of an officer of the Company. Life support systems are devices which support or sustain life, and whose failure to perform, when properly used in accordance with instructions for use provided in the labeling, can be reasonably expected to result in significant injury to the user.

Eaton reserves the right, without notice, to change design or construction of any products and to discontinue or limit distribution of any products. Eaton also reserves the right to change or update, without notice, any technical information contained in this bulletin.

Eaton

Electronics Division 1000 Eaton Boulevard Cleveland, OH 44122 United States www.eaton.com/elx



© 2015 Eaton All Rights Reserved Printed in USA Publication No. 4416 BU-MC15043 October 2015

Eaton is a registered trademark.

All other trademarks are property of their respective owners.