Type SCR, Commutating Capacitors

Type SCRN Film-Paper/Extended Foil Commutating Capacitor



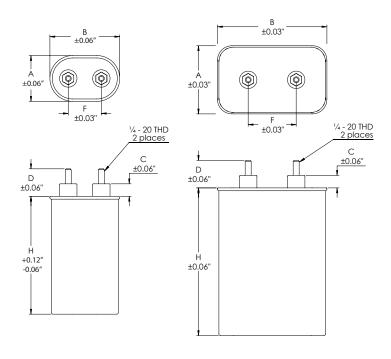
Type SCRN capacitors are for SCR (silicon controlled rectifier) commutating applications that require high peak and rms current capability. These capacitors are ideal for other high frequency and pulsed applications. The SCRN is supplied in oval or rectangular metal cases with $1/4 \times 20$ threaded stud and insulated terminals to withstand high current and high peak voltages.

Highlights

- Conforms to EIA RS401 for power semiconductor applications
- Non ferrous covers available for high frequency applications
- 40,000 hours life at full rated voltage and temperature
- High voltage, high current and high frequency
- Custom designs available

| Specifications | - Custom designs available | | | |
|--|---|--|--|--|
| Capacitance Range | 0.25 μF to 50.0 μF | | | |
| Capacitance Tolerance | ±10% | | | |
| Rated Voltage | 200 Vpk to 2000 Vpk | | | |
| Operating Temperature Range | -40 °C to +80 °C | | | |
| Maximum rms Current | Case codes: A, B, C, D = 60 lrms max . E and F = 100 lrms max . | | | |
| Maximum rms Voltage | see application guide | | | |
| Test Voltage between Terminal @ 25°C | DC voltage 2 x rated peak for 60 s | | | |
| Test Voltage between Terminals & Case @ 25°C | 2 x reference AC voltage +1000 Vac for 60 s | | | |
| Life Test | EIA RS401 | | | |
| Life Expectancy | 40,000 h life at full rated voltage, current, case temperature and VA | | | |
| Reliability | Minimum of 95% survival | | | |
| Standards | EIA RS401 | | | |
| Rohs Compliant | | | | |

Dimensions



| Construction Details | | | | |
|----------------------|--|--|--|--|
| Case Material | Tin Plated Steel or Aluminum | | | |
| Encapsulation | Biodegradeable, Environmentally Compatible Fluid | | | |
| Terminal Material | Electro-tin plated copper stud and molded pillar insulator | | | |

Construction Details

| Case | Dimensions Inches | | | | | | |
|------|-------------------|------|------|------|------|-----------|--------|
| Code | Α | В | C | D | F | Н | Figure |
| Α | 1.31 | 2.16 | 0.56 | 1.19 | 0.81 | see table | Fig. 1 |
| В | 1.56 | 2.69 | 0.50 | 1.13 | 1.25 | see table | Fig. 1 |
| С | 1.91 | 2.91 | 0.50 | 1.13 | 1.38 | see table | Fig. 1 |
| D | 1.97 | 3.66 | 0.50 | 1.13 | 1.38 | see table | Fig. 1 |
| E | 2.84 | 4.56 | 0.50 | 1.13 | 2.00 | see table | Fig. 2 |
| F | 3.75 | 4.56 | 0.56 | 1.19 | 2.00 | see table | Fig. 2 |

Figure 1

Figure 2

Type SCR, Commutating Capacitors Type SCRN Film-Paper/Extended Foil Commutating Capacitor

Ratings

| Part Number Code (Inches) (65 °C) (Arms) (µF) Part Number Code (Inches) (65 °C) | Max |
|---|--------|
| 3 SCRN201R-F A 2.13 400 60 5 SCRN202R-F A 2.63 465 60 10 SCRN203R-F A 3.88 625 60 15 SCRN205R-F A 4.75 765 60 20 SCRN206R-F B 4.25 875 60 30 SCRN208R-F C 5.25 1200 60 40 SCRN209R-F C 6.75 1500 60 5 SCRN210R-F D 5.75 1590 60 2 SCRN211R-F D 5.75 1590 60 3 SCRN211R-F A 2.63 790 60 2 SCRN23R-F A 3.88 1455 3 SCRN211R-F A 2.63 790 60 10 SCRN23R-F A 3.88 1455 5 SCRN213R-F A 2.63 790 60 10 SCRN23R-F | (Arms) |
| 5 SCRN202R-F A 2.63 465 60 10 SCRN203R-F A 3.88 625 60 15 SCRN205R-F A 4.75 765 60 20 SCRN206R-F B 4.25 875 60 30 SCRN208R-F C 5.25 1200 60 40 SCRN209R-F C 6.75 1500 60 5 SCRN210R-F D 5.75 1590 60 400 Vpk (Film and Paper Dielectric) D 3.5CRN211R-F A 2.63 790 60 3 SCRN211R-F A 2.63 790 60 10 SCRN237R-F A 3.88 1455 2 SCRN211R-F A 2.63 790 60 10 SCRN237R-F C 5.75 2570 5 SCRN213R-F A 3.88 1130 60 15 SCRN237R-F C 5.75 2570 <t< th=""><th></th></t<> | |
| 10 SCRN203R-F A 3.88 625 60 15 SCRN205R-F A 4.75 765 60 20 SCRN206R-F B 4.25 875 60 30 SCRN206R-F C 5.25 1200 60 30 SCRN209R-F C 6.75 1500 60 5 SCRN233R-F A 2.13 790 50 SCRN210R-F D 5.75 1590 60 2 SCRN234R-F A 3.88 1455 3 SCRN212R-F A 2.63 790 60 3 SCRN213R-F A 2.63 790 60 10 SCRN237R-F C 5.75 2570 5 SCRN213R-F A 3.88 1130 60 10 SCRN237R-F C 5.75 2570 15 SCRN213R-F A 3.88 1130 60 10 SCRN237R-F C 5.75 2570 15 SCRN214R-F B 4.75 1930 60 15 SCRN238R-F D 5.75 3170 20 SCRN217R-F C 6.25 2800 60 15 SCRN239R-F E 5.13 5200 15 SCRN217R-F D 6.75 3720 60 15 SCRN247R-F A 2.88 1240 40 SCRN218R-F D 8.00 4330 60 2 SCRN247R-F A 2.88 1240 40 SCRN218R-F D 8.00 4330 60 2 SCRN247R-F A 2.88 1240 40 SCRN218R-F D 8.00 4330 60 2 SCRN247R-F A 2.88 1240 3 SCRN221R-F A 2.63 815 60 3 SCRN221R-F A 3.13 1200 60 5 SCRN224R-F E 5.13 6500 3 SCRN224R-F A 2.13 990 10 SCRN224R-F C 4.25 2550 10 SCRN224R-F A 2.13 990 10 SCRN224R-F C 4.25 2040 60 15 SCRN224R-F A 2.13 1000 15 SCRN224R-F C 4.25 2040 60 15 SCRN224R-F A 2.13 1000 15 SCRN224R-F C 4.25 2040 60 15 SCRN224R-F A 2.13 1000 15 SCRN224R-F C 4.25 2040 60 15 SCRN224R-F A 2.13 1000 15 SCRN224R-F C 4.25 2040 60 15 SCRN224R-F A 2.13 1000 15 SCRN224R-F C 4.25 2040 60 15 SCRN224R-F A 2.13 1000 15 SCRN224R-F C 4.25 2040 60 15 SCRN224R-F A 2.13 1000 15 SCRN224R-F A 2.13 1000 15 SCRN224R-F C 4.25 2040 60 15 SCRN224R-F A 2.13 1000 15 SCRN224R-F C 4.25 2040 60 15 SCRN224R-F A 2.13 1000 15 SCRN224R-F A 2.13 1000 15 SCRN224R-F A | 60 |
| 15 SCRN205R-F A 4.75 765 60 20 SCRN206R-F B 4.25 875 60 30 SCRN208R-F C 5.25 1200 60 40 SCRN209R-F C 6.75 1500 60 50 SCRN210R-F D 5.75 1590 60 2 SCRN238R-F A 3.13 1070 400 Vpk (Film and Paper Dielectric) 2 SCRN211R-F A 2.63 790 60 3 SCRN212R-F A 3.88 1130 60 15 SCRN213R-F C 4.75 2240 60 15 SCRN215R-F C 4.75 2240 60 16 SCRN218R-F D 8.00 4330 60 50 SCRN217R-F D 6.75 3720 60 40 SCRN218R-F D 8.00 4330 60 50 SCRN219R-F E 6.25 6050 100 600 Vpk (Film and Paper Dielectric) 2 SCRN218R-F D 8.00 4330 60 3 SCRN218R-F D 8.00 4330 60 50 SCRN218R-F E 6.25 6050 100 600 Vpk (Film and Paper Dielectric) 2 SCRN228R-F A 2.63 815 60 3 SCRN221R-F A 2.63 815 60 3 SCRN221R-F A 2.63 815 60 3 SCRN224R-F C 4.25 2040 60 1 SCRN248R-F E 5.13 6500 2 SCRN246R-F A 2.13 990 3 SCRN224R-F A 4.25 1420 60 3 SCRN224R-F A 4.25 1420 60 3 SCRN224R-F A 4.25 1420 60 1 SCRN224R-F A 2.13 1000 1 SCRN224R-F A 2.13 1000 1 SCRN248R-F A 2.13 1000 1 SCRN224R-F A 2.25 2040 60 1 SCRN224R-F A 2.263 1180 1 SCRN238R-F A 2.25 1280 2 SCRN248R-F A 2.13 1000 3 SCRN248R-F A 2.13 1000 3 SCRN248R-F A 2.13 1000 4 SCRN248R-F A 2.25 1280 5 SCRN248R-F A 2.23 1280 6 SCRN248R-F A 2.23 1280 7 SCRN248R-F A 2.23 1280 8 SCRN248R-F A 2.23 1280 9 SCRN248R-F A 2.23 1280 9 | 60 |
| 20 SCRN206R-F B 4.25 875 60 30 SCRN208R-F C 5.25 1200 60 40 SCRN209R-F C 6.75 1500 60 50 SCRN210R-F D 5.75 1590 60 400 Vpk (Film and Paper Dielectric) 2 SCRN211R-F A 2.63 790 60 3 SCRN212R-F A 2.63 970 60 5 SCRN213R-F A 3.88 1130 60 10 SCRN238R-F B 4.25 1785 5 SCRN213R-F A 3.88 1130 60 10 SCRN238R-F D 5.75 3170 10 SCRN214R-F B 4.75 1930 60 15 SCRN215R-F C 4.75 2240 60 20 SCRN216R-F C 6.25 2800 60 30 SCRN217R-F D 6.75 3720 60 40 SCRN218R-F D 8.00 4330 60 50 SCRN219R-F E 6.25 6050 100 50 SCRN219R-F E 6.25 6050 100 50 SCRN221R-F A 3.13 1200 60 5 SCRN222R-F A 4.25 1420 60 10 SCRN224R-F C 4.25 2040 60 10 SCRN224R-F A 2.13 990 10 SCRN224R-F C 4.25 2040 60 15 SCRN224R-F A 2.13 1000 15 SCRN224R-F C 4.25 2040 60 15 SCRN224R-F A 2.13 1000 15 SCRN224R-F C 4.25 2040 60 15 SCRN224R-F A 2.13 1000 15 SCRN224R-F C 4.25 2040 60 15 SCRN224R-F A 2.13 1000 15 SCRN224R-F C 4.25 2040 60 15 SCRN224R-F A 2.13 1000 15 SCRN224R-F C 4.25 2040 60 15 SCRN224R-F A 2.13 1000 15 SCRN224R-F C 4.25 2040 60 15 SCRN224R-F A 2.13 1000 15 SCRN224R-F C 4.25 2040 60 15 SCRN224R-F A 2.13 1000 15 SCRN224R-F C 4.25 2040 60 15 SCRN224R-F A 2.13 1000 16 SCRN224R-F A 2.13 1000 17 SCRN224R-F A 2.13 1000 18 SCRN23R-F A 2.13 1000 19 SCRN23R-F A 2.13 1000 10 SCRN24R-F A 2.13 1000 10 SCRN24R-F A 2.13 1000 10 SCRN224R-F A 2.263 1180 10 SCRN24R-F | 60 |
| 30 SCRN208R-F C 5.25 1200 60 40 SCRN209R-F C 6.75 1500 60 50 SCRN210R-F D 5.75 1590 60 400 Vpk (Film and Paper Dielectric) 2 SCRN211R-F A 2.63 790 60 3 SCRN212R-F A 3.88 1455 3 SCRN212R-F A 2.63 970 60 5 SCRN213R-F A 3.88 1130 60 10 SCRN237R-F C 5.75 2570 5 SCRN214R-F B 4.75 1930 60 10 SCRN238R-F D 5.75 3170 10 SCRN215R-F C 4.75 2240 60 20 SCRN216R-F D 6.75 3720 60 30 SCRN217R-F D 6.75 3720 60 40 SCRN218R-F D 8.00 4330 60 50 SCRN219R-F E 6.25 6050 100 5 SCRN219R-F E 6.25 6050 100 5 SCRN221R-F A 2.63 815 60 3 SCRN221R-F A 3.13 1200 60 5 SCRN222R-F A 4.25 1420 60 10 SCRN224R-F C 4.25 2040 60 10 SCRN224R-F A 2.13 990 10 SCRN224R-F C 4.25 2040 60 15 SCRN224R-F A 2.13 1000 15 SCRN224R-F C 4.25 2040 60 15 SCRN224R-F A 2.13 1000 15 SCRN224R-F C 4.25 2040 60 15 SCRN224R-F A 2.13 1000 15 SCRN224R-F C 4.25 2040 60 15 SCRN224R-F A 2.13 1000 15 SCRN224R-F C 4.25 2040 60 15 SCRN247R-F A 2.13 1000 15 SCRN224R-F C 4.25 2040 60 15 SCRN247R-F A 2.13 1000 15 SCRN224R-F C 5.75 2800 60 15 SCRN247R-F A 2.13 1000 15 SCRN247R-F A 2.13 1000 15 SCRN224R-F C 5.75 2800 60 1 SCRN247R-F A 2.13 1000 15 SCRN247R-F A 2.13 1000 15 SCRN247R-F A 2.63 1180 10 SCRN247R-F A 2.63 | 60 |
| 1 SCRN233R-F A 2.13 790 | 60 |
| 50 SCRN210R-F D 5.75 1590 60 400 Vpk (Film and Paper Dielectric) 2 SCRN211R-F A 2.63 790 60 3 SCRN212R-F A 2.63 970 60 5 SCRN213R-F A 3.88 1130 60 10 SCRN237R-F C 5.75 2570 5 SCRN213R-F A 3.88 1130 60 15 SCRN237R-F C 5.75 2570 10 SCRN214R-F B 4.75 1930 60 20 SCRN239R-F D 5.75 3170 10 SCRN215R-F C 4.75 2240 60 15 SCRN239R-F E 5.13 5200 30 SCRN217R-F C 6.25 2800 60 15 SCRN240R-F A 2.13 990 30 SCRN218R-F D 8.00 4330 60 2 SCRN241R-F A | |
| 400 Vpk (Film and Paper Dielectric) 2 SCRN211R-F A 2.63 790 60 5 SCRN236R-F B 4.25 1785 3 SCRN212R-F A 2.63 970 60 10 SCRN236R-F B 4.25 1785 5 SCRN213R-F A 3.88 1130 60 15 SCRN235R-F C 5.75 2570 10 SCRN213R-F A 3.88 1130 60 15 SCRN238R-F D 5.75 3170 10 SCRN215R-F C 4.75 2240 60 1500 Vpk (Film and Paper Dielectric) 20 SCRN216R-F C 6.25 2800 60 15 SCRN240R-F A 2.13 990 30 SCRN217R-F D 6.75 3720 60 1 SCRN241R-F A 2.88 1240 40 SCRN219R-F E 6.25 6050 100 3 SCRN24R-F C <td< td=""><td>60</td></td<> | 60 |
| 2 SCRN211R-F A 2.63 790 60 5 SCRN236R-F B 4.25 1785 3 SCRN212R-F A 2.63 970 60 10 SCRN237R-F C 5.75 2570 5 SCRN213R-F A 3.88 1130 60 15 SCRN238R-F D 5.75 3170 10 SCRN214R-F B 4.75 1930 60 20 SCRN239R-F E 5.13 5200 15 SCRN215R-F C 4.75 2240 60 1500 Vpk (Film and Paper Dielectric) 20 SCRN216R-F C 6.25 2800 60 1500 Vpk (Film and Paper Dielectric) 5 SCRN240R-F A 2.13 990 1500 Vpk (Film and Paper Dielectric) 20 3 SCRN241R-F A 2.88 1240 1240 1240 1240 1240 1240 1240 1240 1240 1240 1240 1240 1240 1240 1240 1240 | 60 |
| 3 SCRN212R-F A 2.63 970 60 10 SCRN237R-F C 5.75 2570 5 SCRN213R-F A 3.88 1130 60 15 SCRN238R-F D 5.75 3170 10 SCRN214R-F B 4.75 1930 60 20 SCRN239R-F E 5.13 5200 15 SCRN215R-F C 4.75 2240 60 1500 Vpk (Film and Paper Dielectric) 20 SCRN216R-F C 6.25 2800 60 1 SCRN240R-F A 2.13 990 30 SCRN217R-F D 6.75 3720 60 1 SCRN241R-F A 2.88 1240 40 SCRN218R-F D 8.00 4330 60 2 SCRN242R-F B 3.50 1890 50 SCRN219R-F E 6.25 6050 100 3 SCRN243R-F C 5.75 3250 <td< td=""><td>60</td></td<> | 60 |
| 5 SCRN213R-F A 3.88 1130 60 15 SCRN238R-F D 5.75 3170 10 SCRN214R-F B 4.75 1930 60 20 SCRN239R-F E 5.13 5200 15 SCRN215R-F C 4.75 2240 60 1500 Vpk (Film and Paper Dielectric) 20 SCRN216R-F C 6.25 2800 60 1 SCRN240R-F A 2.13 990 30 SCRN217R-F D 6.75 3720 60 1 SCRN241R-F A 2.88 1240 40 SCRN219R-F E 6.25 6050 100 3 SCRN243R-F C 4.25 2550 5 SCRN219R-F E 6.25 6050 100 3 SCRN243R-F C 4.25 2550 2 SCRN220R-F A 2.63 815 60 10 SCRN245R-F E 5.13 6500 <td< td=""><td>60</td></td<> | 60 |
| 10 SCRN214R-F B 4.75 1930 60 15 SCRN215R-F C 4.75 2240 60 20 SCRN216R-F C 6.25 2800 60 30 SCRN217R-F D 6.75 3720 60 1 SCRN241R-F A 2.88 1240 40 SCRN218R-F D 8.00 4330 60 2 SCRN241R-F A 2.88 1240 50 SCRN219R-F E 6.25 6050 100 3 SCRN243R-F C 4.25 2550 5 SCRN229R-F A 2.63 815 60 3 SCRN244R-F C 5.75 3250 5 SCRN221R-F A 3.13 1200 60 2000 Vpk (Film and Paper Dielectric) 5 SCRN222R-F A 4.25 1420 60 25 SCRN246R-F A 2.13 990 10 SCRN224R-F C 4.25< | 60 |
| 15 SCRN215R-F C 4.75 2240 60 20 SCRN216R-F C 6.25 2800 60 30 SCRN217R-F D 6.75 3720 60 1 SCRN241R-F A 2.88 1240 40 SCRN218R-F D 8.00 4330 60 2 SCRN242R-F B 3.50 1890 50 SCRN219R-F E 6.25 6050 100 3 SCRN243R-F C 4.25 2550 600 Vpk (Film and Paper Dielectric) 5 SCRN244R-F C 5.75 3250 2 SCRN220R-F A 2.63 815 60 10 SCRN245R-F E 5.13 6500 3 SCRN221R-F A 3.13 1200 60 2000 Vpk (Film and Paper Dielectric) 5 SCRN222R-F A 4.25 1420 60 25 SCRN246R-F A 2.13 990 10 SCRN224R-F | 60 |
| 20 SCRN216R-F C 6.25 2800 60 .5 SCRN240R-F A 2.13 990 30 SCRN217R-F D 6.75 3720 60 1 SCRN241R-F A 2.88 1240 40 SCRN218R-F D 8.00 4330 60 2 SCRN242R-F B 3.50 1890 50 SCRN219R-F E 6.25 6050 100 3 SCRN243R-F C 4.25 2550 600 Vpk (Film and Paper Dielectric) 5 SCRN244R-F C 5.75 3250 2 SCRN221R-F A 2.63 815 60 10 SCRN245R-F E 5.13 6500 3 SCRN221R-F A 3.13 1200 60 2000 Vpk (Film and Paper Dielectric) 5 SCRN222R-F A 4.25 1420 60 .25 SCRN246R-F A 2.13 990 10 SCRN224R-F C 4.25 | 100 |
| 30 SCRN217R-F D 6.75 3720 60 1 SCRN241R-F A 2.88 1240 40 SCRN218R-F D 8.00 4330 60 2 SCRN242R-F B 3.50 1890 50 SCRN219R-F E 6.25 6050 100 3 SCRN243R-F C 4.25 2550 5 SCRN220R-F A 2.63 815 60 10 SCRN244R-F C 5.75 3250 3 SCRN221R-F A 3.13 1200 60 2000 Vpk (Film and Paper Dielectric) 5 SCRN222R-F A 4.25 1420 60 2000 Vpk (Film and Paper Dielectric) 10 SCRN224R-F A 2.13 990 10 SCRN224R-F A 2.13 1000 15 SCRN224R-F C 5.75 2800 60 .5 SCRN247R-F A 2.63 1180 | |
| 40 SCRN218R-F D 8.00 4330 60 2 SCRN242R-F B 3.50 1890 50 SCRN219R-F E 6.25 6050 100 3 SCRN243R-F C 4.25 2550 600 Vpk (Film and Paper Dielectric) 5 SCRN244R-F C 5.75 3250 3 SCRN221R-F A 3.13 1200 60 2000 Vpk (Film and Paper Dielectric) 5 SCRN222R-F A 4.25 1420 60 .25 SCRN246R-F A 2.13 990 10 SCRN224R-F C 4.25 2040 60 .33 SCRN257R-F A 2.13 1000 15 SCRN226R-F C 5.75 2800 60 .5 SCRN247R-F A 2.63 1180 | 60 |
| 50 SCRN219R-F E 6.25 6050 100 600 Vpk (Film and Paper Dielectric) 2 SCRN220R-F A 2.63 815 60 3 SCRN221R-F A 3.13 1200 60 5 SCRN222R-F A 4.25 1420 60 10 SCRN224R-F A 2.13 990 10 SCRN224R-F C 4.25 2040 60 .33 SCRN257R-F A 2.13 1000 15 SCRN226R-F C 5.75 2800 60 .5 SCRN247R-F A 2.63 1180 | 60 |
| 600 Vpk (Film and Paper Dielectric) 2 SCRN220R-F A 2.63 815 60 3 SCRN221R-F A 3.13 1200 60 5 SCRN222R-F A 4.25 1420 60 10 SCRN224R-F C 5.75 3250 2 2000 Vpk (Film and Paper Dielectric) 2 SCRN224R-F A 2.13 990 10 SCRN224R-F C 4.25 2040 60 .33 SCRN257R-F A 2.13 1000 15 SCRN226R-F C 5.75 2800 60 .5 SCRN247R-F A 2.63 1180 | 60 |
| 2 SCRN220R-F A 2.63 815 60 3 SCRN221R-F A 3.13 1200 60 5 SCRN222R-F A 4.25 1420 60 10 SCRN224R-F C 4.25 2040 60 15 SCRN226R-F C 5.75 2800 60 .5 SCRN247R-F A 2.63 1180 | 60 |
| 3 SCRN221R-F A 3.13 1200 60 2000 Vpk (Film and Paper Dielectric) 5 SCRN222R-F A 4.25 1420 60 .25 SCRN246R-F A 2.13 990 10 SCRN224R-F C 4.25 2040 60 .33 SCRN257R-F A 2.13 1000 15 SCRN226R-F C 5.75 2800 60 .5 SCRN247R-F A 2.63 1180 | 60 |
| 5 SCRN222R-F A 4.25 1420 60 .25 SCRN246R-F A 2.13 990 10 SCRN224R-F C 4.25 2040 60 .33 SCRN257R-F A 2.13 1000 15 SCRN226R-F C 5.75 2800 60 .5 SCRN247R-F A 2.63 1180 | 100 |
| 10 SCRN224R-F C 4.25 2040 60 .33 SCRN257R-F A 2.13 1000 15 SCRN226R-F C 5.75 2800 60 .5 SCRN247R-F A 2.63 1180 | |
| 15 SCRN226R-F C 5.75 2800 60 .5 SCRN247R-F A 2.63 1180 | 60 |
| | 60 |
| 20 CCDN227D F D F7F 2260 60 1 CCDN240D F A 242 4200 | 60 |
| 20 SCRN227R-F D 5.75 3260 60 1 SCRN248R-F A 3.13 1300 | 60 |
| 25 SCRN229R-F D 6.75 3720 60 2 SCRN249R-F B 4.25 2230 | 60 |
| 30 SCRN230R-F D 8.00 4330 60 3 SCRN251R-F C 4.75 2800 | 60 |
| 40 SCRN231R-F E 6.25 6060 100 5 SCRN253R-F D 5.75 4020 | 60 |
| 50 SCRN232R-F E 7.25 6850 100 10 SCRN256R-F F 5.75 7600 | 100 |

Type SCR, Commutating Capacitors

Type SCRN Film-Paper/Extended Foil Commutating Capacitor Application Guide

How to Choose a Commutating Capacitor

 $1. From \ circuit \ analysis \ or \ measurement, \ determine \quad application \ values \\ for \ these \ six \ parameters:$

Nominal capacitance in µF Current pulse width in µs Current pulse period in µs Maximum peak voltage Continuous AC voltage in Vrms Maximum volt-amps (VA)

2. Choose a capacitor from the ratings table of the desired nominal capacitance with a peak voltage rating no less than your maximum peak voltage.

Using Volt-Ampere Ratings

The capacitors maximum VA rating is the maximum product of the sine wave voltage and current that may be applied at 65 °C without overheating the capacitor and reducing its expected life. For other temperatures and pulsed current, use the multipliers of Figures 2 and 3 to derate the Max VA rating.

The Max Amps RMS rating is set by the capability of the capacitor terminals. Exceeding this limit can damage the terminals and cause capacitor failure.

Calculate the capacitor's actual VA load as the product of the rms voltage across the capacitor and the rms current through the capacitor. To calculate rms current for an applied sine wave or squarewave voltage, use these equations.

For a sinewave voltage the current is:

Irms = 2π fCVrmsX10⁻⁶

and for a squarewave the current is:

Irms = $C\Delta V/[0.64(tT)^{0.5}]$ = Ipeak $(t/T)^{0.5}$

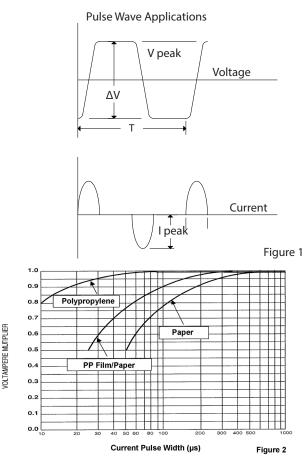
where (f) is repetition frequency in Hz, C is nominal capacitance in μ F, Δ V the peak-to-peak squarewave amplitude in volts, (t) is the pulse width in μ s and T is the pulse period in μ s.

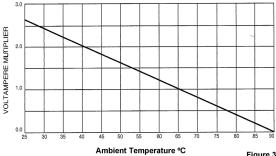
The peak current for the square wave voltage is:

Ipeak = $C\Delta V/0.64t$

- 3. Check that your application's rms current is no more than the capacitor's Max. Amps RMS. You can calculate the current from your Vrms using the equations in the following section.
- 4. Check that your application's volt-amperes is not more than the capacitor's VA capability. The VA capability is the max VA rating times the Volt-Ampere multiplier from Figure 2 (Current Pulse Width) and that times the Volt-Ampere Multiplier from Figure 3 (Ambient Temperature). See the following section for more on using volt-ampere multipliers.

If you need a greater VA capability, repeat these steps for a higher peak voltage capacitor or consider connecting units in parallel to divide the VA required. For up to peak voltage of 600 V, you may also consider polypropylene film dielectric units, Catalog Numbers SCRN262R through SCRN266R, with higher VA capability.





Notice and Disclaimer: All product drawings, descriptions, specifications, statements, information and data (collectively, the "Information") in this datasheet or other publication are subject to change. The customer is responsible for checking, confirming and verifying the extent to which the Information contained in this datasheet or other publication is applicable to an order at the time the order is placed. All Information given herein is believed to be accurate and reliable, but it is presented without any guarantee, warranty, representation or responsibility of any kind, expressed or implied. Statements of suitability for certain applications are based on the knowledge that the Cornell Dubilier company providing such statements ("Cornell Dubilier") has of operating conditions that such Cornell Dubilier company regards as typical for such applications, but are not intended to constitute any guarantee, warranty or representation regarding any such matter – and Cornell Dubilier specifically and expressly disclaims any guarantee, warranty or representation concerning the suitability for a specific customer application, use, storage, transportation, or operating environment. The Information is intended for use only by customers who have the requisite experience and capability to determine the correct products for their application. Any technical advice inferred from this Information or otherwise provided by Cornell Dubilier with reference to the use of any Cornell Dubilier products is given gratis (unless otherwise specified by Cornell Dubilier), and Cornell Dubilier assumes no obligation or liability for the advice given or results obtained. Although Cornell Dubilier strives to apply the most stringent quality and safety standards regarding the design and manufacturing of its products, in light of the current state of the art, isolated component failures may still occur. Accordingly, customer applications which require a high degree of reliability or safety should employ suitable designs or other safeguards (such as installation of protective circuitry or redundancies or other appropriate protective measures) in order to ensure that the failure of an electrical component does not result in a risk of personal injury or property damage. Although all product-related warnings, cautions and notes must be observed, the customer should not assume that all safety measures are indicated in such warnings, cautions and notes, or that other safety measures may not be required.