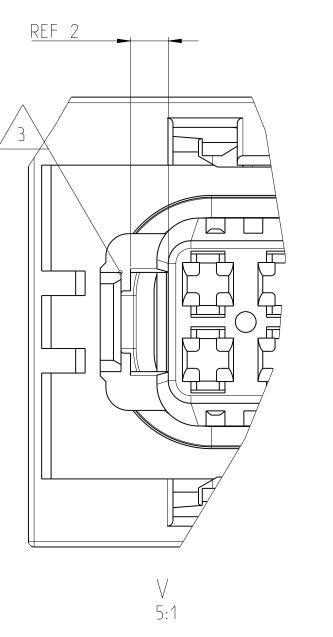


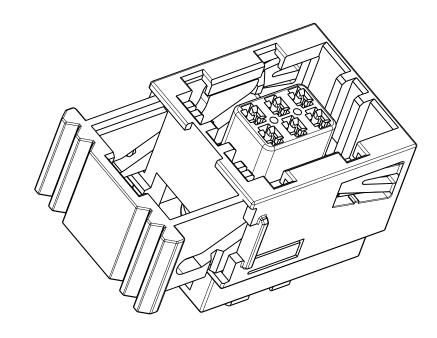
Kodierung F1 wie gezeichnet CODING F1 AS SHOWN schwarz / BLACK

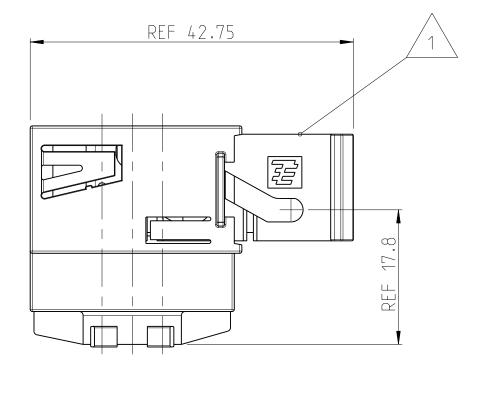
4805 (2/09)

Pro/ENGINEER DRAWING



	3 В	1 4	SEALING FOR 6 POS. MT3 HSG.	SILICON	ORANGE	THIS DRAWING IS A CONTROLLED DOC IT IS SUBJECT TO CHANGE AND THE SHOULD BE CONTACTED	
		1 3	SLIDE FOR 6 POS. MT3 HSG.	PBT-GF15	RED	SHOULD BE CONTACTED FC	JR
6-1355683-3		1 2	RETAINER FOR 6 POS. MT3 HSG.	PBT-GF15	GREY	DIMENSIONS:	
		1 1	MT3-RECHOUSING, 6 POS., COD F1	PBT/ASA-GF30	BLACK		0 1 2 3 4 A F
ORDER-NO.	REV. ASSY.	PCS.POS	NAME SINGLE PART	MATERIAL	SURFACE COLOUR		UMEN CON FOR 0 1 2 3 4 A F
						MATERIAL	CUMEN E CON D FOR 0 1 2 3 4 A F





3

Schnitt K-K section

<del>ب</del>ھ

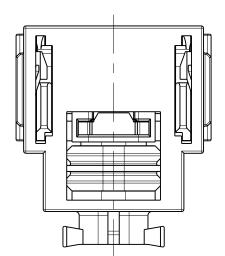
4 -0.15

₩ØV.

5

4

	2				1		
LOC	DIST			REVISIONS			
AI	-	Р	LTR	DESCRIPTION	DATE	DWN	APVD
	•		В	New Drawing	30AUG2010	-	-



## Bemerkungen NOTES

- Anlieferungszustand Schieber offen DELIVERING SLIDE IN PRELOCKED OPEN POSITION
- Anschlußbauteil siehe Spezifikation 114-18339 MATING PART SEE SPEC. 114-18339
- Anlieferungszustand zweite Kontaktsicherung offen SECONDARY LOCK IN OPEN POSITION FOR DELIVERY

UMENT FOR TYCO ELECTRONICS CORPORATION CONTROLLING ENGINEERING ORGANIZATION FOR THE LATEST REVISION.		DWN 30AUG2010 F.Ullrich 07SEP2010 R.Hecker		Tyco Electronics	Tyco Electron 64625 Benshe		
	TOLERANCES UNLESS OTHERWISE SPECIFIED: 0 PLC ±0.3 1 PLC ±0.3 2 PLC ±-	PRODUCT SPEC 108-18664	- MT3-REC. HOUSING, 6 POS. -				
	3 PLC ±- 4 PLC ±- ANGLES ±1° FINISH	APPLICATION SPEC 114-18308 WEIGHT _	size A 1	cage code drawing $00779$ (C=1)	NO 355683		RESTRICTED TO
	-	CUSTOMER DRAWING	/ \		SCALE 2:1	SHEET OF	1 <sup>REV</sup> B

С

В

А

## **Mouser Electronics**

Authorized Distributor

Click to View Pricing, Inventory, Delivery & Lifecycle Information:

TE Connectivity: 6-1355683-3