

4700S Series

Shielded Surface Mount Power Inductors



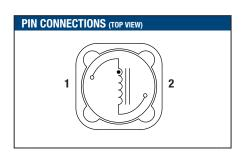
FEATURES

ILATOTILO
RoHS compliant
■ 1.0µH to 1.0mH
■ Up to 10A loc
■ Bobbin format
■ Surface mount
■ Integral EMI shield
■ Compact size
■ Tape and reel packaging
UL 94V-0 materials

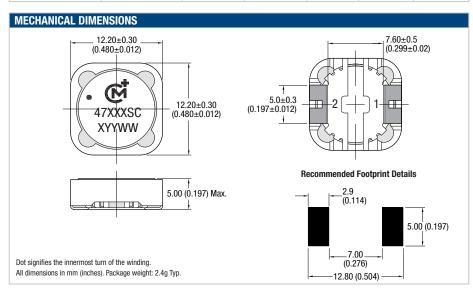
DESCRIPTION

J-STD-020-C reflow


The 4700S series is a range of bobbin-wound, surface-mount inductors designed for use in switching power supply, and power line filter circuits. The parts are suitable for any application requiring a high saturation current in a low-profile package. The devices have an integral ferrite shield to reduce EMI.



ELECTION GUIDE						
Order Code	Inductance (10kHz, 100mVac) ±20%	DC Current ¹	DC Resistance	SRF	Q Factor	
	Nom.	Max.	Max.	Тур.	Тур.	
	μH	Α	mΩ	MHz	Q	@ f (MHz)
		Discor	ntinued			
471ROSC	1.0 (±30%)	10.0	4.8	79	24	1
472R2SC	2.2 (±30%)	7.0	8.5	44	24	1
473R3SC	3.3 (±30%)	6.4	11.1	36	25	1
474R7SC	4.7 (±30%)	5.8	16.4	34	25	1
476R8SC	6.8 (±30%)	4.6	26.9	24	24	1
47100SC	10	3.8	32.3	22	22	1
47150SC	15	3.2	46.5	18	29	1
47220SC	22	2.7	62.9	14	29	1
47330SC	33	2.2	91.1	13	23	1
47470SC	47	1.9	168	11	23	1
47680SC	68	1.6	210	9	23	1
47101SC	100	1.3	267	8	20	0.8
47151SC	150	1.1	410	7	19	0.8
47221SC	220	0.8	629	6	20	0.8
47331SC	330	0.7	940	5	21	0.8
47471SC	470	0.58	1330	5	23	0.8
47681SC	680	0.48	1780	4	17	0.8
47102SC	1000	0.40	2540	4	17	0.8



ABSOLUTE MAXIMUM RATINGS				
Operating free air temperature range	-40°C to 85°C			
Storage temperature range	-40°C to 125°C			



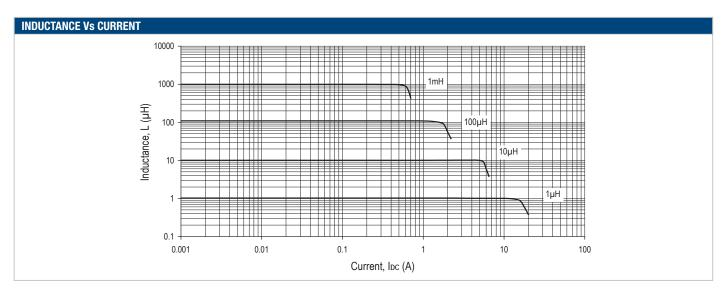


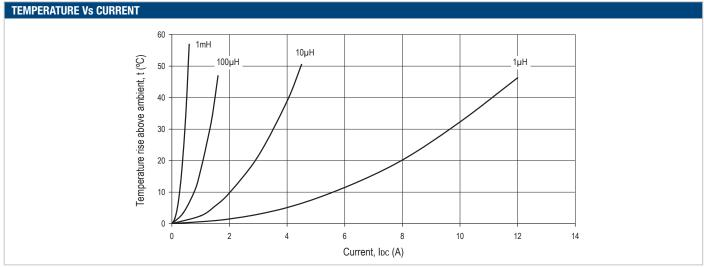


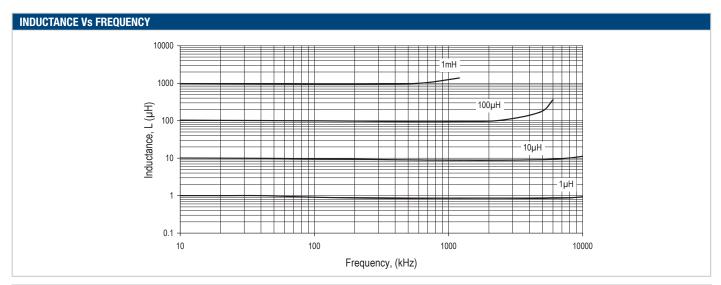
Specifications typical at $T_A = 25$ °C

- 1 Maximum DC current occurs when either the inductance falls to 75% of its nominal value or when its temperature rise reaches 40°C, whichever is sooner.
- 2 For further information, please visit www.murata-ps.com/rohs

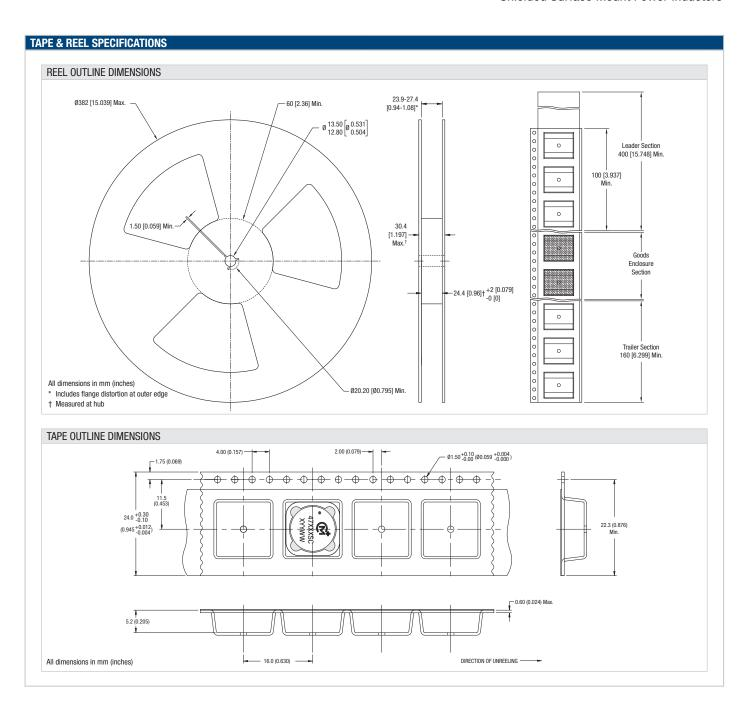
Shielded Surface Mount Power Inductors







Shielded Surface Mount Power Inductors



Murata Power Solutions, Inc.
11 Cabot Boulevard, Mansfield, MA 02048-1151 U.S.A. ISO 9001 and 14001 REGISTERED

Murata Power Solutions, Inc. makes no representation that the use of its products in the circuits described herein, or the use of other technical information contained herein, will not infringe upon existing or future patent rights. The descriptions contained herein do not imply the granting of licenses to make, use, or sell equipment constructed in accordance therewith. Specifications are subject to change without notice.

Mouser Electronics

Authorized Distributor

Click to View Pricing, Inventory, Delivery & Lifecycle Information:

Murata:

<u>473R3SC</u> <u>47681SC</u> <u>47470SC</u> <u>47330SC</u> <u>47471SC</u> <u>47680SC</u> <u>474R7SC</u> <u>47220SC</u> <u>476R8SC</u> <u>47151SC</u> <u>471R0SC</u> <u>47150SC</u> <u>47150SC</u> <u>47150SC</u> <u>47100SC</u>