
DATASHEET

Chip Phototransistor with Right Angle Lens PT12-21B/TR8

EVERLIGHT



Features

- Fast response time
- High photo sensitivity
- Small junction capacitance
- Package in 8mm tape in "7" diameter reel
- Pb free
- The product itself will remain within RoHS compliant version.
- Compliance with EU REACH
- Compliance Halogen Free .(Br <900 ppm ,Cl <900 ppm , Br+Cl < 1500 ppm).

Descriptions

 PT12-21B/TR8 is a phototransistor in miniature SMD package which is molded in a black epoxy with spherical top view lens The device is spectrally matched to infrared emitting diode.

Applications

- Miniature switch
- Counters and sorter
- Position sensor
- Infrared aoolied system

Device Selection Guide

Part Category	Chip Material	Lens Color
PT	Silicon	Black



2.2 0.88 0 RO.44 Cathode mark

Notes: 1.All dimensions are in millimeters

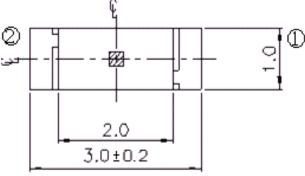
- 2. Tolerances unless dimensions ±0.1mm
- 3.Suggested pad dimension is just for reference only. Please modify the pad dimension based on individual need.

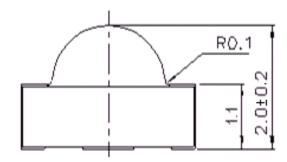
Package Dimensions

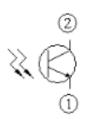
Chip Phototransistor With Right Angle Lens

Data Sheet

PT12-21B/TR8









For reflow soldering (propose)

EVERLIGHT

Absolute Maximum Ratings (Ta=25°C)

Parameter	Symbol	Rating	Units
Collector-Emitter Voltage	Vceo 30		V
Emitter-Collector-Voltage	Veco	V	
Collector Current	lc	50	mA
Operating Temperature	T _{opr}	-25 ~ +85	°C
Storage Temperature	T _{stg}	-40 ~ +85	°C
Soldering Temperature	T _{sol} 260		°C
Power Dissipation at (or below)	D	75	
25℃Free Air Temperature	P _c	75	mW

Notes: *1: Soldering time \leq 5 seconds.

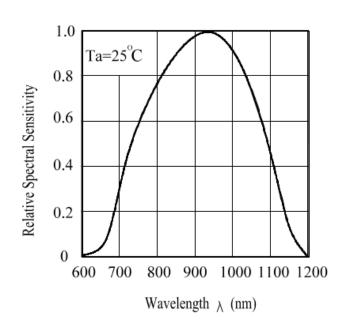
Electro-Optical Characteristics (Ta=25°C)

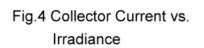
Parameter	Symbol	Condition	Min.	Тур.	Max.	Units
Range Of Spectral Bandwidth	$\lambda_{0.5}$		730		1100	nm
Wavelength Of Peak Sensitivity	λ_{P}			940		nm
Collector-Emitter Breakdown Voltage	BVceo	lc=100µA Ee=0mW/cm²	30			V
Emitter-Collector Breakdown Voltage	BVeco	lc=100µA Ee=0mW/cm ²	5			V
Collector-Emitter Saturation Voltage	Vce(sat)	Ic=2mA Ee=1mW/cm ²			0.4	V
Collector Dark Current	I _{ceo}	Vce=20V Ee=0mW/cm ²			100	nA
On State Collector Current	lc(on)	Vce=5V Ee=1mW/cm ²	0.30			mA



Typical Electro-Optical Characteristics Curves

Fig.1 Spectral Sensitivity





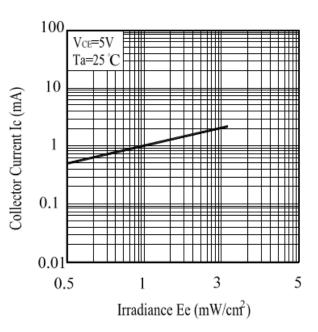


Fig.6 Collector Current vs.

Collector-Emitter Voltage 3.5 3.0 Collector Current le (mA.) 2.5 2.0 1.5 1.0 Fe=LCnW or ' 0.5 0 4 2 3 0 1 Collector-Emitter Voltage Vec (V)

EVERLIGHT

Precautions For Use

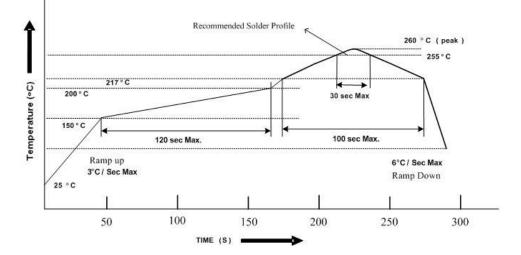
1. Over-current-proof

Customer must apply resistors for protection, otherwise slight voltage shift will cause big current change (Burn out will happen).

- 2. Storage
 - 2.1 Do not open moisture proof bag before the products are ready to use.
 - 2.2 Before opening the package, the phototransistor should be kept at 10° C ~ 30° C and 90%RH or less.
 - 2.3 The Phototransistor suggested be used within one year.
 - 2.4 After opening the package, the devices must be stored at 10° C $\sim 30^{\circ}$ C and $\leq 60^{\circ}$ RH, and used within 168 hours (floor life). If unused Phototransistor remain, it should be stored in moisture proof packages.
 - 2.5 If the moisture absorbent material (desiccant material) has faded or unopened bag haexceeded the shelf life or devices (out of bag) have exceeded the floor life, baking treatment is required.
 - 2.6 If baking is required, refer to IPC/JEDEC J-STD-033 for bake procedure or recommend the following conditions:

96 hours at 60 $^\circ\!\mathrm{C}\pm5^\circ\!\mathrm{C}$ and <5 % RH (reeled/tubed/loose units)

- 3. Soldering Condition
 - 3.1 Pb-free solder temperature profile



- 3.2 Reflow soldering should not be done more than two times.
- 3.3 When soldering, do not put stress on the Phototransistor during heating.
- 3.4 After soldering, do not warp the circuit board.

Data Sheet Chip Phototransistor With Right Angle Lens PT12-21B/TR8

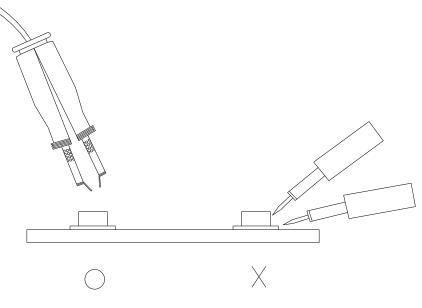
EVERLIGHT

4.Soldering Iron

Each terminal is to go to the tip of soldering iron temperature less than 350° C for 3 seconds within once in less than the soldering iron capacity 25W. Leave two seconds and more intervals, and do soldering of each terminal. Be careful because the damage of the product is often started at the time of the hand solder.

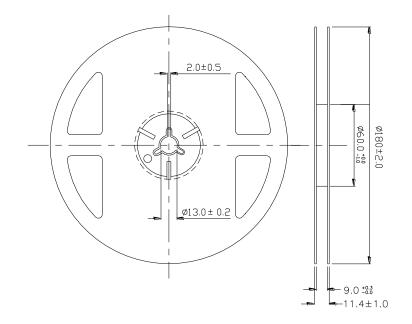
5.Repairing

Repair should not be done after the Phototransistor have been soldered. When repairing is unavoidable, a double-head soldering iron should be used (as below figure). It should be confirmed beforehand whether the characteristics of the Phototransistor will or will not be damaged by repairing.



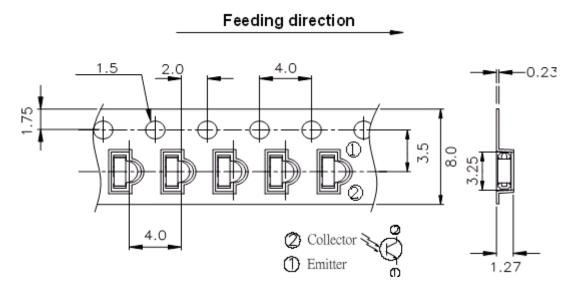


Package Dimensions



Note: The tolerances unless mentioned are ±0.1mm, Unit: mm


Carrier Taping Dimensions: Loaded Quantity 2000PCS/Reel



Note: The tolerances unless mentioned are ±0.1mm, Unit: mm

EVERLIGHT

Label Form Specification



CPN: Customer's Production Number P/N : Production Number LOT No: Lot Number QTY: Packing Quantity HUE: Peak Wavelength CAT: Ranks REF: Reference MSL-X: MSL Level Made In: Manufacture place

DISCLAIMER

- 1. EVERLIGHT reserves the right(s) on the adjustment of product material mix for the specification.
- 2. The product meets EVERLIGHT published specification for a period of twelve (12) months from date of shipment.
- 3. The graphs shown in this datasheet are representing typical data only and do not show guaranteed values.
- 4. When using this product, please observe the absolute maximum ratings and the instructions for using outlined in these specification sheets. EVERLIGHT assumes no responsibility for any damage resulting from the use of the product which does not comply with the absolute maximum ratings and the instructions included in these specification sheets.
- 5. These specification sheets include materials protected under copyright of EVERLIGHT. Reproduction in any form is prohibited without obtaining EVERLIGHT's prior consent.
- 6. This product is not intended to be used for military, aircraft, automotive, medical, life sustaining or life saving applications or any other application which can result in human injury or death. Please contact authorized Everlight sales agent for special application request.

EVERLIGHT ELECTRONICS CO., LTD. Office: No. 6-8, Zhonghua Rd., Shulin Dist., New Taipei City 23860, Taiwan Tel: 886-2-2685-6688 Fax: 886-2685-2699 [,] 6897 http://www.everlight.com