## **WFH Series**

## **Aluminum Housed Wirewound Power**



Ohmite's new flat core winding technology allows for wirewound heatsinkable resistors affording a very low profile, and superior thermal transfer characteristics when compared to conventional aluminum housed wirewound resistors.

Close mounting of heat sensitive components is possible due to only a slight rise of the temperature on the aluminum profile.

No heat sink compound is required because of large mounting surface.



## **FEATURES**

- Solder lug, wire, and "Fast-on" amp terminations
- Multiple resistors in one profile possible
- Custom wire lengths available

#### SERIES SPECIFICATIONS

Туре	Power Rating* (watts)	Resistance Range $(\Omega)$
WFH90	90	$0.22\Omega - 6.8K$
WFH160	160	0.47Ω-18Κ
WFH230	230	0.82Ω-27K
WFH330	330	1Ω - 39K

<sup>\*</sup>at 40°C base plate temperature

#### **CHARACTERISTICS**

150

100

	UIIANA
Power rating	90W-330W
Resistance tolerance	±5%, ±10%
Temperature Coefficients	Normal: 50ppm - 150ppm Low ohmic values: 400ppm
Dielectric strength	2500 VAC peak
Working voltage	1200 VAC
Test voltage	6000 VAC
Lead wire	(wire terminal version only): XLPE, 600V, 125C, 18 AWG stranded
Insulation	Silicone Rubber & Mica. The Silicone is UL-recognised (UL 94 HB) to a working temperature of 220°C. Temperatures of up to 300°C can be endured for shorter periods. This may however cause an expansion of the silicone rubber with a possibility of reducing the dielectric strength.
Min. Storage & Operating Temp.	-40°C

#### 350 300 WFH330 250 200 WFH230

This graph shows the maximum wattage rating for each possible resistor of standard size corresponding to the heat sink temperature. It is assumed that all resistors are equally loaded.

## Thermal Resistances

60

**Power Dissipation** 

WFH160

50 WFH90

Thermal Resistance (°C/W) between different measuring points

80

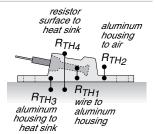
100

Heat Sink Temperature, °C

120

140

	WFH90	WFH160	WFH230	WFH330
$R_{TH_1}$	2	1	0.75	0.5
R <sub>TH2</sub>	6.8	3.9	2.75	2
$R_{TH_3}$	0.1	0.05	0.03	0.02
$R_{TH_{4}}$	0.3	0.17	0.1	0.085



# THIS PRODUCT IS DESIGNED FOR USE WITH PROPER HEATSINKING.

Maximum base plate temperature of the resistor must be monitored and kept within specified limits to establish the power rating. Best technique is to attach a thermocouple to the side of the base plate of the resistor. Temperature of plastic housing or heat sink cannot be used to establish rating of the resistor.

(continued)

## WFH Series

## **Aluminum Housed Wirewound Power**

## **DESIGN INFORMATION**

The following equations are applied in the dimensioning of the resistors at stationary load. If more information is required please consult Ohmite. It is assumed that the air around the resistors is stationary (worst case). See ohmite.com for more examples.

#### 1. WFH is mounted on a heat sink:

A. The thermal resistance RTH of the heat sink is known,

 $T = W_{MAX} x (R_{TH4} + R_{TH})$ 

Check that:

 $T_{MAX} = W_{MAX} x (R_{TH} + R_{TH3} + R_{TH1}) + T_{AMB} < 220$ °C

B. The Temperature of the Heat Sink is known,

 $\dot{T} = W_{MAX} \times R_{TH4} + T_{H}$ 

Check that:

 $T_{MAX} = W_{MAX} x (R_{TH1} + R_{TH3}) + T_{H} < 220^{\circ}C$ 

#### 2. WFH is mounted without a heat sink:

Check that:

 $T_{MAX} = W_{MAX} x (R_{TH1} + R_{TH2}) + T_{AMB} < 220$ °C

Where:

W<sub>MAX</sub> = Maximum reguired load in resistor

 $T_{MAX}$  = Maximum hot spot temperature reguested in resistor ( $T_{MAX}$  <220°C)

The lower T<sub>MAX</sub> the higher reliability and lifetime.


T<sub>AMB</sub> = Ambient temperature

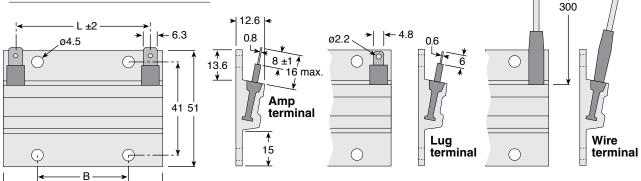
R<sub>TH</sub> = Thermal resistance. Refer to table Thermal resistances

T<sub>H</sub> = Heat sink temperature (chassis).

T = Temperature on top of the Aluminum profile.

### DIMENSIONS





### ORDERING INFORMATION



## Standard part numbers

WFH90L4R7KE	WFH160LR47KE	WFH160L1K0JE	WFH230L100JE	WFH330L50RJE
WFH90L10RKE	WFH160L1R0KE	WFH160L5K0JE	WFH230L150JE	WFH330L75RJE
WFH90L25RJE	WFH160L2R0KE	WFH160L10KJE	WFH230L250JE	WFH330L100JE
WFH90L50RJE	WFH160L10RKE	WFH230L1R0KE	WFH230L1K0JE	WFH330L150JE
WFH90L100JE	WFH160L27RJE	WFH230L2R0KE	WFH230L1K5JE	WFH330L250JE
WFH90L470JE	WFH160L50RJE	WFH230L5R0KE	WFH230L2K5JE	WFH330L1K0JE
WFH90L750JE	WFH160L75RJE	WFH230L10RKE	WFH330L1R0KE	WFH330L5K0JE
WFH90L1K0JE	WFH160L100JE	WFH230L27RJE	WFH330L2R0KE	WFH330L10KJE
WFH90L2K7JE	WFH160L150JE	WFH230L50RJE	WFH330L10RKE	
WFH90L5K0JE	WFH160L250JE	WFH230L75RJE	WFH330L27RJE	



## **Mouser Electronics**

**Authorized Distributor** 

Click to View Pricing, Inventory, Delivery & Lifecycle Information:

## Ohmite:

WFH160L5K0JE WFH230L2K5JE WFH90L50RKE WFH230L150JE WFH330L5K0JE WFH160L75RJE
WFH330L75RJE WFH230L75RJE WFH230L27RJE WFH90L25RKE WFH160LR47KE WFH90L750JE
WFH90L470JE WFH160L150JE WFH330L150JE WFH90L4R7KE WFH230L100JE WFH330L10RKE
WFH160L10RKE WFH230L10RKE WFH90L10RKE WFH90L100JE WFH230LR47KE WFH330LR47KE
WFH90L25RJE WFH90L2K7JE WFH90L50RJE WFH90L5K0JE WFH230L250JE WFH330L250JE WFH160L250JE
WFH160L10KJE WFH330L10KJE WFH160L100JE WFH330L100JE WFH230L5R0KE WFH230L1K5JE
WFH230L50RJE WFH330L50RJE WFH160L50RJE WFH230L1K0JE WFH90L1K0JE WFH160L1K0JE
WFH330L1K0JE WFH160L2R0KE WFH330L2R0KE WFH230L2R0KE WFH160L27RJE WFH330L1R0KE
WFH330L27RJE WFH160L1R0KE WFH230L1R0KE