Crystal oscillator

CRYSTAL OSCILLATOR (SPXO)

OUTPUT: CMOS

SG-310 series

: 2 MHz to 80 MHz •Frequency range

: 1.8 V Typ. / 2.5 V Typ. / 3.3 V Typ. Supply voltage

•Current consumption : 1.5 mA Typ.

(SEF: 1.8 V No load condition 48 MHz)

: Standby(ST) •External dimensions : $3.2 \times 2.5 \times 1.05$ mm



Specifications (characteristics)

Item	Symbol	SG-310 SEF	SG-310 SDF	SG-310 SCF	SG-310 SDN	SG-310 SCN	Conditions /	Remarks
Output frequency range	f0	2.000	0 MHz to 48.000	MHz	3.000 MHz to 80.000 MHz		Please contact us about available frequencies.	
Supply voltage	Vcc	1.8 V Typ. 1.6 V to 2.2 V	2.5 V Typ. 2.2 V to 3.0 V	3.3 V Typ. 2.7 V to 3.6 V	2.5 V Typ. 2.2 V to 2.7 V	3.3 V Typ. 2.7 V to 3.6 V		
Storage temperature	T_stg	-40 °C to +125 ℃					Storage as single product.	
Operating temperature	T_use	-40 °C to +85 ℃					Please contact us about +85 ℃ < T_use	
Frequency tolerance	f_tol	B: $\pm 50 \times 10^{-6}$, C: $\pm 100 \times 10^{-6}$			-20 °C to +70 °C			
		L: ±50 × 10 ⁻⁶ , M: ±100 × 10 ⁻⁶			-40 °C to +85 °C			
		_			D:±20 × 10 ⁻⁶ ,S:±25 × 10 ⁻⁶		-20 °C to +70 °C	
		_			R:±25 × 10 ⁻⁶ ,P:±20 × 10 ⁻⁶		-30 °C to +85 °C	
		-		J:±25 × 10 ⁻⁶		-40 °C to +85 °C		
		1.5 mA Max.	1.5 mA Max.	1.5 mA Max.		5.0 mA Max.	No load condition, 2 MHz≤fo≤ 4 MHz	
	Icc	1.5 mA Max.	1.5 mA Max.	2.0 mA Max.			No load condition, 4 MHz <fo≤ 8="" mhz<="" td=""></fo≤>	
		1.5 mA Max.	2.0 mA Max.	2.5 mA Max.	4.0 mA Max.		No load condition, 8 MHz <fo≤16 mhz<="" td=""></fo≤16>	
Current consumption		2.0 mA Max.	2.0 mA Max.	2.5 mA Max.	4.0 IIIA Wax.		No load condition, 16 MHz <f₀≤25 mhz<="" td=""></f₀≤25>	
		2.0 mA Max.	2.5 mA Max.	3.5 mA Max.			No load condition, 25 MHz <fo≤33 mhz<="" td=""></fo≤33>	
		3.0 mA Max.	3.5 mA Max.	4.5 mA Max.			No load condition, 33 MHz <fo≤48 mhz<="" td=""></fo≤48>	
		_		6.0 mA Max.	7.0 mA Max.	No load condition, 48 MHz <fo≤80 mhz<="" td=""></fo≤80>		
Stand-by current	I_std	0.7 μA Max. (0.2 μA Typ.)	1.5 μΑ Max. (0.5 μΑ Typ.)	2.0 μA Max. (1.0 μA Typ.)	10 μΑ	10 μA Max. \overline{ST} =GND		
	SYM	45 % to 55 %	4F 0/ +- FF 0/		45 % to 55 %		2 MHz≤fo≤16 MHz	50.0()/
Symmetry		40 % to 60 %	45 % to 55 %				16 MHz <f0≤40 mhz<="" td=""><td>50 % Vcc level</td></f0≤40>	50 % Vcc level
		40 % 10 60 %	40 % to 60 %				40 MHz <fo≤80 mhz<="" td=""><td>L_CMOS ≤ 15 pF</td></fo≤80>	L_CMOS ≤ 15 pF
Output voltage	Voн	90 % Vcc Min.					IOH=-3 mA	
Output voltage	Vol	10 % Vcc Max.					IOL= 3 mA	
Output load condition (CMOS)	L_CMOS	15 pF Max.						
Input voltage	VIH	80 % Vcc Min. 70 % Vcc Min.				cc Min.	ST terminal	
input voltage	VIL	20 % Vcc Max. 30 % Vcc Max.				ST terminal		
Rise time / Fall time	tr/ tf	4 ns Max.					20 % Vcc to 80 % Vcc level, L_CMOS=15 pF	
Start-up time	t_str	10 ms Max.			2 ms Max.		t=0 at 90 % Vcc	
Frequency aging	f_aging	$\pm 5 \times 10^{-6}$ / year Max.			$\pm 3 \times 10^{-6}$ / year Max.		+25 °C, First year, V cc=1.8 V, 2.5 V, 3.3 V	
requerity aging		_			$\pm 10 \times 10^{-6}$ Max.		+25 ℃, 10 years	

③Supply voltage 1.8 V Typ.

2.5 V Typ.

3.3 V Typ.

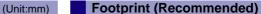
Product Name (Standard form) SG-310 S E F 25.000000MHz L 1 23 4

3 (5)

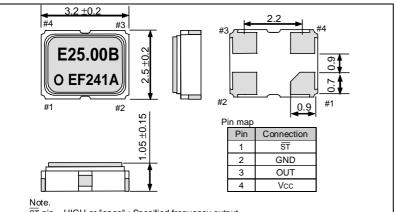
)Model ②Function (S:Standby)	D	l
Supply voltage ④Frequency	С	I
Frequency tolerance		

⑤F	requency tolerance	*Only SDN, SCN are available		
В	±50 × 10 ⁻⁶ / -20 to +70℃	D*	±20 × 10 ⁻⁶ / -20 to +70℃	
С	±100 × 10 ⁻⁶ / -20 to +70℃	S*	±25 × 10 ⁻⁶ / -20 to +70℃	
L	±50 × 10 ⁻⁶ / -40 to +85℃	R*	±25 × 10 ⁻⁶ / -30 to +85℃	
M	±100 × 10 ⁻⁶ / -40 to +85℃	P*	±20 × 10 ⁻⁶ / -30 to +85℃	
		J*	±25 × 10 ⁻⁶ / -40 to +85℃	

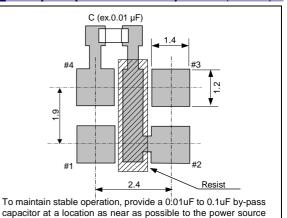
External dimensions



(Unit:mm)



ST pin = HIGH or "open" : Specified frequency output.
ST pin = LOW : Output is high impedance, oscillation stops



terminal of the crystal product (between Vcc - GND).

PROMOTION OF ENVIRONMENTAL MANAGEMENT SYSTEM CONFORMING TO INTERNATIONAL STANDARDS

At Seiko Epson, all environmental initiatives operate under the Plan-Do-Check-Action (PDCA) cycle designed to achieve continuous improvements. The environmental management system (EMS) operates under the ISO 14001 environmental management standard.

All of our major manufacturing and non-manufacturing sites, in Japan and overseas, completed the acquisition of ISO 14001 certification.

ISO 14000 is an international standard for environmental management that was established by the International Standards Organization in 1996 against the background of growing concern regarding global warming, destruction of the ozone layer, and global deforestation.

WORKING FOR HIGH QUALITY

In order provide high quality and reliable products and services than meet customer needs,

Seiko Epson made early efforts towards obtaining ISO9000 series certification and has acquired ISO9001 for all business establishments in Japan and abroad. We have also acquired ISO/TS 16949 certification that is requested strongly by major automotive manufacturers as standard.

ISO/TS16949 is the international standard that added the sector-specific supplemental requirements for automotive industry based on ISO9001.

Explanation of the mark that are using it for the catalog



►Pb free.



- ► Complies with EU RoHS directive.
 - *About the products without the Pb-free mark.

 Contains Pb in products exempted by EU RoHS directive.

 (Contains Pb in sealing glass, high melting temperature type solder or other.)



▶ Designed for automotive applications such as Car Multimedia, Body Electronics, Remote Keyless Entry etc.



 \blacktriangleright Designed for automotive applications related to driving safety (Engine Control Unit, Air Bag, ESC etc).

Notice

- This material is subject to change without notice.
- Any part of this material may not be reproduced or duplicated in any form or any means without the written permission of Seiko Epson.
- The information about applied circuitry, software, usage, etc. written in this material is intended for reference only. Seiko Epson does
 not assume any liability for the occurrence of infringing on any patent or copyright of a third party. This material does not authorize the
 licensing for any patent or intellectual copyrights.
- When exporting the products or technology described in this material, you should comply with the applicable export control laws and regulations and follow the procedures required by such laws and regulations.
- You are requested not to use the products (and any technical information furnished, if any) for the development and/or manufacture of
 weapon of mass destruction or for other military purposes. You are also requested that you would not make the products available to
 any third party who may use the products for such prohibited purposes.
- These products are intended for general use in electronic equipment. When using them in specific applications that require extremely high reliability, such as the applications stated below, you must obtain permission from Seiko Epson in advance.
 - / Space equipment (artificial satellites, rockets, etc.) / Transportation vehicles and related (automobiles, aircraft, trains, vessels, etc.) / Medical instruments to sustain life / Submarine transmitters / Power stations and related / Fire work equipment and security equipment / traffic control equipment / and others requiring equivalent reliability.
- · All brands or product names mentioned herein are trademarks and/or registered trademarks of their respective.

Mouser Electronics

Authorized Distributor

Click to View Pricing, Inventory, Delivery & Lifecycle Information:

Epson:

SG-310SCF 48.0000MC3 SG-310SCF 12.2880MC0 SG-310SCF 14.7456MC3 SG-310SCF 20.4800ML0 SG-310SCF 24.0000MC3 SG-310SCF 24.0000MM3 SG-310SCF 25.0000MB0 SG-310SCF 32.0000MM3 SG-310SCF 33.0000MB0 SG-310SCF 40.0000MB0 SG-310SCF 48.0000MB0 SG-310SCF 8.1920MC3 SG-310SCN 25.0000MJ3 SG-310SCN 27.0000MJ3 SG-310SCN 33.3333MB3 SG-310SCN 48.0000MJ SG-310SDF 25.0000MB SG-310SDF 25.0000MB0 SG-310SDF 25.0000MB3 SG-310SDF 27.0000MB3 SG-310SDF 12.0000MM3 SG-310SEF 30.0000MM3 SG-310SDN 50.0000MJ3 SG-310SCF-12.000MM SG-310SCN 50.0000MJ3 SG-310SCF 7.3728ML SG-310SDF 27.0000MB