## **Features**

- Qualified with 65kV/µs @ Vcommon mode =1KV
- IEC/EN61010 for test, measurement and lab use
- IEC/EN60601 for medical applications

### • Reinforced isolation 6.4kVDC or 8kVDC

- Optional continuous short circuit protection
- Unregulated Converters
- Very low isolation capacitance
- /X2 Option for >9mm input/output clearance

### Description

The RxxP2xx/R Series of DC/DC Converters are certified to IEC/EN/UL/CSA-60950. This makes them ideal for safety applications where approved or reinforced isolation is required. These versions are also EN61010-1 certified for lab equipment. The /X2 version has an input/output clearance of more than 9mm.

Selection Guide					
Part Number	nom. Input Voltage [VDC]	Output Voltage [VDC]	Output Current [mA]	Efficiency typ. <sup>(1)</sup> [%]	max. Capacitive Load <sup>(2)</sup> [μF]
RxxP23.3S/R <sup>(3,4,5)</sup>	5, 12, 15, 24	3.3	600	72 - 78	3300
RxxP205S/R <sup>(3,4,5)</sup>	5, 12, 15, 24	5	400	79 - 84	1200
RxxP209S/R <sup>(3,4,5)</sup>	5, 12, 15, 24	9	222	80 - 87	1200
RxxP212S/R <sup>(3,4,5)</sup>	5, 12, 15, 24	12	167	80 - 87	680
RxxP215S/R <sup>(3,4,5)</sup>	5, 12, 15, 24	15	133	80 - 88	680
RxxP23.3D/R <sup>(3,4,5)</sup>	5, 12, 15, 24	±3.3	±300	73 - 80	±1500
RxxP205D/R <sup>(3,4,5)</sup>	5, 12, 15, 24	±5	±200	79 - 85	±470
RxxP209D/R <sup>(3,4,5)</sup>	5, 12, 15, 24	±9	±111	80 - 87	±470
RxxP212D/R <sup>(3,4,5)</sup>	5, 12, 15, 24	±12	±85	80 - 87	±330
RxxP215D/R <sup>(3,4,5)</sup>	5, 12, 15, 24	±15	±66	80- 87	±330

## RECOM DC/DC Converter

### RxxP2xx/R

2 Watt SIP 7 Single and Dual Output

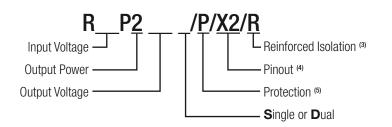


### Notes:

Note1: Efficiency is tested at nominal input and full load at +25°C ambient

Note2: Max. Capacitive Load is defined as the capacitive load that will allow start up in under 1 second without damage to the converter

### **Model Numbering**



### Notes:

Note3: add suffix "/R6.4" for 6.4kVDC/1second isolation or "/R8" for 8kVDC/1second isolation Note4: add suffix "/X2" for single output with alternative pinout Note5: add suffix "/P" for continous short circuit protection

### Ordering Examples:

 $\begin{array}{l} \mathsf{R05P23.3S/R8/P} = 5\mathsf{V} \ \mathsf{Input}, \ \mathsf{3.3V} \ \mathsf{Output}, \ \mathsf{Single} \ \mathsf{Output}, \ \mathsf{8kVDC/1s} \ \mathsf{isolation}, \ \mathsf{Continous} \ \mathsf{Short} \ \mathsf{Circuit} \ \mathsf{Protection} \\ \mathsf{R24P205S/R6.4/P/X2} = 24\mathsf{V} \ \mathsf{Input}, \ \mathsf{5V} \ \mathsf{Output}, \ \mathsf{Single} \ \mathsf{Output}, \ \mathsf{6.4kVDC/1s} \ \mathsf{isolation}, \ \mathsf{Continous} \ \mathsf{SCP}, \ \mathsf{Alternative} \ \mathsf{Pinout} \\ \mathsf{R12P205D/R8/X2} = \pm 12\mathsf{V} \ \mathsf{Input}, \ \pm \mathsf{5V} \ \mathsf{Output}, \ \mathsf{Dual} \ \mathsf{Output}, \ \mathsf{8kVDC/1s} \ \mathsf{isolation}, \ \mathsf{Alternative} \ \mathsf{Pinout} \\ \end{array}$ 



EN/IEC60950-1 certified EN/IEC60601-1 certified

UL/CSA 60950-1 certified ES/CSA60601-1 certified

EN/IEC61010-1 certified

IEC-60601-1 CB report

www.recom-power.com/eval-ref-boards

www.recom-power.com/bier

## RECO **DC/DC** Converter

# RxxP2xxS\_D/R **Series**

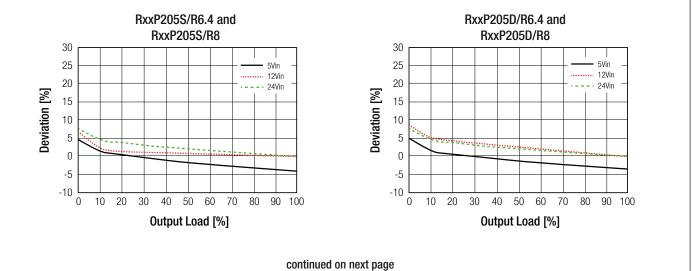
### Specifications (measured at Ta= 25°C, nominal input voltage, full load)

Parameter	Condition	Min.	Тур.	Max.
Input Voltage Range			±10%	
Minimum Load <sup>(6)</sup>		0%		
Internal Operating Frequency		20kHz	50kHz	85kHz
Output Ripple and Noise (7)	20MHz BW			200mVp-p
<u>N</u> Efficiency vs. Load	otes: Note6: Operation below 10% load won't harm the co Note7: Measurements are made with a 0.1µF MLCC		not be met	
100 90 80 70 60 50 30 20 10 10 0	RxxP205S/R6.4 and   RxxP205S/R8	RxxI 100 90 80 70 60 50 40 30 20 10 0 10 0 10 0 0 10 0 0 0 0 0 0 0 0 0 0 0 0 0	5D/R6.4 and 2205D/R8	- 5Vin - - 12Vin - - 24Vin - - 90 100

## 

REGULATIONS				
Parameter	Cond	ition	Value	
Output Accuracy			±5.0% max.	
Line Regulation	low line to high	n line, full load	1.2%/1% of Vin typ.	
Load Regulation	10% to 100% load	3.3, 5VDC 9, 12, 15VDC	15.0% typ. 10.0% typ.	

### **Deviation vs. Load**

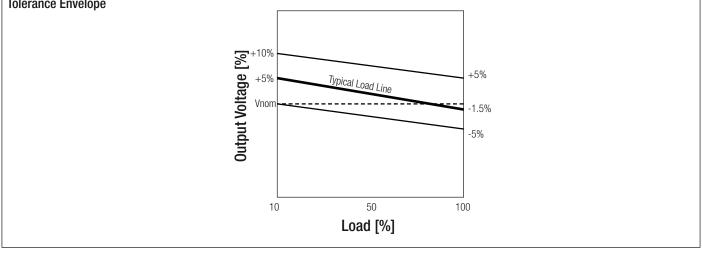




Specifications (measured at Ta= 25°C, nominal input voltage, full load)



**Tolerance Envelope** 



PROTECTIONS				
Parameter		Туре		Value
Short Circuit Protection (SCP)	without Suffix "/P" with Suffix "/P"			1 second continuous
loolation Voltage (8)	I/P to O/P	tested for 1 second	/R6.4 /R8	6.4kVDC 8kVDC
Isolation Voltage <sup>(8)</sup>	1/P 10 0/P	rated for 1 minute	/R6.4 /R8	3.2kVAC/60Hz 4kVAC/60Hz
Isolation Resistance				$15G\Omega$ min.
Isolation Capacitance				1.5pF min./10.0pF max.
Leakage Current				<0.01µA max.
Insulation Grade				reinforced
Means of Protection	34Vrms			2MOPP
Internal	clearance/creepage			>4.8mm
External		clearance/creepage		>4.8mm
	Notes: Note8: For re	peat Hi-Pot testing, reduce the tir	ne and/or the test voltage	

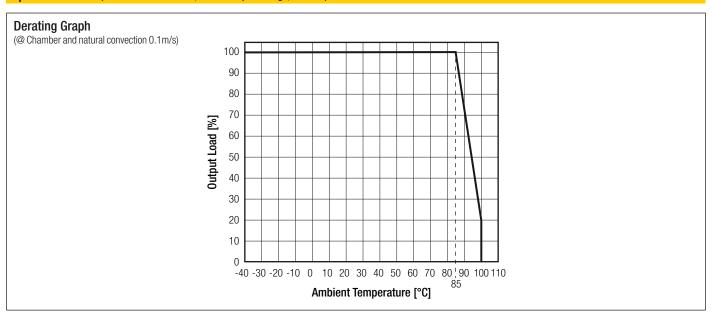
ENVIRONMENTAL				
Parameter	Condition	Condition		
Operating Temperature Range	without derating @ natural convection	0.1m/s (see graph)	-40°C to +85°C	
Maximum Case Temperature			+105°C	
Operating Altitude			3000m	
Operating Humidity	non-condensing	non-condensing		
Pollution Degree			PD2	
MTBF	according to MIL-HDBK-217F, G.B.	+25°C	23429 x 10 <sup>3</sup> hours	
		+85°C	9818 x 10 <sup>3</sup> hours	

continued on next page



# RxxP2xxS\_D/R Series

Specifications (measured at Ta= 25°C, nominal input voltage, full load)



Certificate Type (Safety)	Report / File Number	Standard
Information Technology Equipment, General Requirements for Safety	1605077-14	EN60950-1: 2006 + AM2:2013 IEC60950-1-2005 , 2nd Edition + AM2:2013
Information Technology Equipment, General Requirements for Safety	2207629	ANSI/UL60950-1, 1st Editior CAN/CSA C22.2 No. 60950-1
Medical Electric Equipment, General Requirements for Safety and Essential Performance	2207629	UL60601-1, 1st Editior CAN/CSA C22.2 No. 60601-1:2008
Medical Electric Equipment, General Requirements for Safety and Essential Performance	E314885-A5-UL	ANSI/AAMI ES60601-1:2005 +A2:10 CAN/CSA-C22.2 No. 60601-1:2008
Medical Electric Equipment, General Requirements for Safety and Essential Performance. (CB Scheme)	E314885-A5-CB-1	IEC60601-1:2005 + C2:2007
Medical Electric Equipment, General Requirements for Safety and Essential Performance	1205098-1	EN60601-1:2006 IEC60601-1:2005 + C2:2007
Safety requirements for electrical equipement for measurement, control and laboratory use	T1301251-313	EN61010:2010 IEC61010:2010, 3rd Editior
EAC	RU-AT.37.02367	TP TC 004/2011
RoHs 2+		RoHS (10/10)
EMC Compliance	Condition	Standard / Criterion
Electromagnetic compatibility of multimedia equipment - Emission requirements	with external filter	EN55032, Class A/E

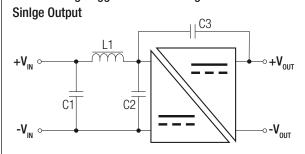
continued on next page

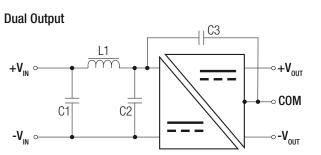
## RECOM DC/DC Converter

## RxxP2xxS\_D/R Series

#### Specifications (measured at Ta= 25°C, nominal input voltage, full load)

### EMC Filtering Suggestions according to EN55032 Class A and Class B





#### Component List Class A

C1	L1	C3
10µF 100V MLCC	3.9µH choke WE 744 045 0039	470pF

### Component List Class B

C1	C1	L1	C3
10µF 100V MLCC	2.2µF 100V MLCC	12µH choke WE 744 045 120	470pF

#### DIMENSION AND PHYSICAL CHARACTERISTICS Parameter Туре Value non-conductive black plastic, (UL94 V-0) case Material potting silicon rubber compound, (UL94 V-0) PCB FR4, (UL94 V-0) Dimension (LxWxH) 19.5 x 9.8 x 12.5mm Weight 4.3g typ. **Dimension Drawing (mm)** RECOM embossed logo 19.5 9.8 **Pin Connection** Pin # Single Dual /X2 12.5 Marking -1 +Vin +Vin +Vin 2 -Vin -Vin -Vin 0.51 5 -Vout -Vout No Pin 6 No Pin Com -Vout 0.25<sup>±0.0</sup> 7 +Vout +Vout +Vout ,0.50+ ę. **Recommended Footprint Details** xx.x= ±0.5mm Tolerance: $xx.xx = \pm 0.25mm$ **Bottom View** 5 2 5 6 Top View 3x2.54= 7.62 .2.54 1.9 6x2.54= 15.24

PACKAGING INFORMATION				
Parameter	Туре	Value		
Packaging Dimension (LxWxH)	tube	520.0 x 22.3 x 12.0mm		
Packaging Quantity	tube	25pcs		
Storage Temperature Range		- 55°C to +125°C		
Storage Humidity		95% RH max.		

The product information and specifications may be subject to changes even without prior written notice. The product has been designed for various applications; its suitability lies in the responsibility of each customer. The products are not authorized for use in safety-critical applications without RECOM's explicit written consent. A safety-critical application is an application where a failure may reasonably be expected to endanger or cause loss of life, inflict bodily harm or damage property. The applicant shall indemnify and hold harmless RECOM, its affiliated companies and its representatives against any damage claims in connection with the unauthorized use of RECOM products in such safety-critical applications.

### **Mouser Electronics**

Authorized Distributor

Click to View Pricing, Inventory, Delivery & Lifecycle Information:

### RECOM:

R12P205S/P/X2/R6.4 R12P205S/P/X2/R8 R12P209S/P/X2/R6.4 R12P212S/P/X2/R6.4 R12P212S/P/X2/R8 R12P215S/P/X2/R6.4 R12P215S/P/X2/R8 R12P23.3S/P/X2/R6.4 R12P23.3S/P/X2/R8 R15P205S/P/X2/R6.4 R15P205S/P/X2/R8 R15P209S/P/X2/R6.4 R15P209S/P/X2/R8 R15P212S/P/X2/R6.4 R15P212S/P/X2/R8 R15P215S/P/X2/R6.4 R15P215S/P/X2/R8 R15P23.3S/P/X2/R6.4 R15P23.3S/P/X2/R8 R24P205S/P/X2/R6.4 R24P205S/P/X2/R8 R24P209S/P/X2/R6.4 R24P209S/P/X2/R8 R24P215S/P/X2/R6.4 R24P215S/P/X2/R8 R24P23.3S/P/X2/R6.4 R24P23.3S/P/X2/R8 R05P205S/P/X2/R6.4 R05P205S/P/X2/R8 R05P209S/P/X2/R6.4 R05P209S/P/X2/R8 R05P212S/P/X2/R6.4 R05P212S/P/X2/R8 R05P215S/P/X2/R6.4 R05P215S/P/X2/R8 R05P23.3S/P/X2/R6.4 R05P23.3S/P/X2/R8 R24P212S/P/X2/R6.4 R24P212S/P/X2/R8 R12P209S/P/X2/R8 R05P205D/P/R6.4 R05P205D/P/R8 R05P205D/R6.4 R05P205D/R8 R05P205S/P/R6.4 R05P205S/P/R8 R05P205S/R6.4 R05P205S/R8 R05P205S/X2/R6.4 R05P205S/X2/R8 R05P209D/P/R6.4 R05P209D/P/R8 R05P209D/R6.4 R05P209D/R8 R05P209S/P/R6.4 R05P209S/P/R8 R05P209S/R6.4 R05P209S/R8 R05P209S/X2/R6.4 R05P209S/X2/R8 R05P212D/P/R6.4 R05P212D/P/R8 R05P212D/R6.4 R05P212D/R8 R05P212S/P/R6.4 R05P212S/P/R8 R05P212S/R6.4 R05P212S/R8 R05P212S/X2/R6.4 R05P212S/X2/R8 R05P215D/P/R6.4 R05P215D/P/R8 R05P215D/R6.4 R05P215D/R8 R05P215S/P/R6.4 R05P215S/P/R8 R05P215S/R6.4 R05P215S/R8 R05P215S/X2/R6.4 R05P215S/X2/R8 R05P23.3D/P/R6.4 R05P23.3D/P/R8 R05P23.3D/R6.4 R05P23.3D/R8 R05P23.3S/P/R6.4 R05P23.3S/P/R8 R05P23.3S/R6.4 R05P23.3S/R8 R05P23.3S/X2/R6.4 R05P23.3S/X2/R8 R12P205D/P/R6.4 R12P205D/P/R8 R12P205D/R6.4 R12P205D/R8 R12P205S/P/R6.4 R12P205S/P/R8 R12P205S/R6.4 R12P205S/R8 R12P205S/X2/R6.4 R12P205S/X2/R8