# **Features**

- Long 5 year warranty
- 2MOPP/250VAC
- Suitable for built in Class II applications
- Wide input voltage range (85-264VAC)
- Low leakage current (<100μA)</li>
- 5000m operation
- · Active power factor correction



# Description

The RACM150-S(/F) is a compact 4" x 2" high efficiency AC/DC power supply with 2xMOPP safety approval for medical applications. These space saving enclosed power supplies have a universal input voltage range (85-264VAC), 4kVac isolation, require no minimum load and can be used at ambient temperatures of between -25°C and +80°C. The 12V, 15V, 24V or 48V output voltages are fully protected and have tolerances of less than  $\pm 0.2\%$  over the entire input voltage range and less than  $\pm 0.5\%$  over the entire load range. The RACM150-S(/F) series is certified to medical safety standard IEC/ES/EN-60601-1 3rd Edition and with less than  $\pm 0.00$  leakage current. It has a built-in Class B EMI filter and comes with a five year warranty.

#### **Selection Guide**

Part Number	Input Voltage Range [VAC]	Output Voltage [VDC]	Output Current [A] 115/230VAC	Efficiency typ. [%]	max. cont. Power Rating [W] 115/230VAC	Max. Cap. Load <sup>(1)</sup> [µF]
RACM150-12S	85-264	12	10.0 / 10.84	91	120 / 130	10400
RACM150-15S	85-264	15	8.33 / 9.0	92	125 / 135	6600
RACM150-24S	85-264	24	5.2 / 5.63	92	125 / 135	2600
RACM150-48S	85-264	48	2.5 / 2.71	91	120 / 130	650
RACM150-12S/F (1)	85-264	12	12.5	91	150	10400
RACM150-15S/F (1)	85-264	15	10.0	92	150	6600
RACM150-24S/F (1)	85-264	24	6.25	92	150	2600
RACM150-48S/F (1)	85-264	48	3.13	91	150	650

#### Notes:

Note1: Max Cap Load is tested at minimum input and full resistive load

# **Model Numbering**



#### Notes:

Note2:

with suffix "/F" = mounted fan (Please note that removing the fan from the /F version will not give the same performance as the equivalent fanless type. The two versions are not identical) without suffix, without fan

#### Examples:

RACM150-12S = 12Vout, without fan RACM150-24S/F = 24Vout, with fan



# **RACM150**

# 150 Watt Enclosed Case Style Single Output

















IEC/EN60601 certified ANSI/AAMI ES60601 certified EN55011 certified CISPR11 FCC Part 15

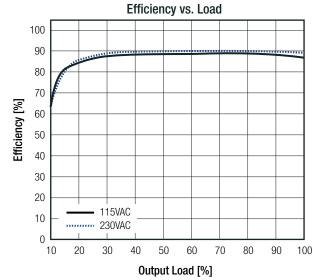
www.recom-power.com REV.: 10/2019 MED-1

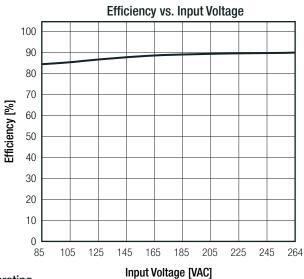


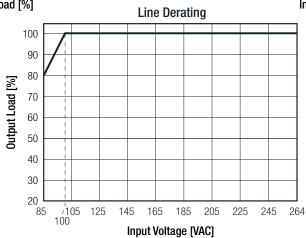
# **Series**

# Specifications (measured @ Ta= 25°C, 230VAC, full load and after warm-up)

85VAC 120VDC	0.6W	264VAC 370VDC 1.7A 0.8A 30A 60A
120000		1.7A 0.8A 30A 60A
		60A
	0.25W	1W 0.3W
47Hz		63Hz
	±10.0%	
0%		
0.95		
	0.7s	1s
	20ms	
	30ms	
	60kHz	
	120mVp-p 150mVp-p 220mVp-p	
		30ms 60kHz 120mVp-p 150mVp-p









# **Series**

#### Specifications (measured @ Ta= 25°C, 230VAC, full load and after warm-up)

REGULATIONS			
Parameter		Condition	Value
Output Accuracy		230VAC, full load	±1.0%
Line Regulation		low line to high line, full load	±0.2%
Load Regulation		0% to 100% load	0.1% typ. / 0.5% max.
Transient Peak Deviation		load step from 50% - 75% change at 2.5A/µs	3.0% Vout max.
Transient Recovery Time		load step from 50% - 75% change at 2.5A/µs	500µs typ.
Deviation vs. Load	0.75 0.50 0.25 0.25 0.25 -0.5 -0.75		
		Output Load [%]	

PROTECTIONS			
Parameter	Condi	tion	Value
Input Fuse	internal line a	and neutral	T3.15A / 250VAC, slow blow type
Short Circuit Protection (SCP)			continuous, auto-recovery
Over Load Protection (OLP)	% of lout rate	ed (Hiccup)	115% min. / 150% max.
Over Voltage Protection (OVP)	% of Vout nomi	nal (Latch off)	115% min. / 135% max.
		I/P to O/P	4kVAC
Isolation Voltage (5)	tested for 1 minute	I/P to Case	2kVAC
		O/P to Case	2kVAC
Isolation Resistance	500V	DC	100M $\Omega$ min.
Insulation Grade			reinforced
Leakage Current	264\	AC	100μA max.
Means of Protection	working voltage 25	OVAC/continuous	2MOPP
Medical Device Classification			built-in power supply
Internal	cleara	nce	>8.0mm
liiteiiiai	creep	age	>8.0mm

Note5: For repeat Hi-Pot testing, reduce the time and/or the test voltage

Notes:

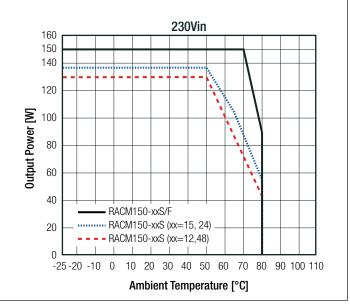


# **Series**

# Specifications (measured @ Ta= 25°C, 230VAC, full load and after warm-up)

ENVIRONMENTAL					
Parameter	Condition		Value		
	refert to derating graph	without fan	-25°C to +80°C		
	3 3 4	with fan	-25°C to +80°C		
Temperature Coefficient			±0.02%/K		
Operating Altitude			5000m max.		
Operating Humidity	non-cor	ndensing	5% to 95% RH		
Pollution Degree			PD2		
MTBF	according to MIL-HDBK	C-217F, full load, +25°C	786.1 x 10 <sup>3</sup> hours		

# Derating Graph (@ Chamber and natural convection 0.1m/s) 115Vin 160 120 120 120 RACM150-xxS/F 20 RACM150-xxS (xx=15, 24) -25-20 -10 0 10 20 30 40 50 60 70 80 90 100 110 Ambient Temperature [°C]



Certificate Type (Safety)	Report / File Number	Standard
Medical Electric Equipment, General Requirements for Safety and Essential Performance	E314885	CAN/CSA-C22.2 No. 60601-1:14 ANSI/AAMI ES60601-1:2005 + A2:2010
Medical Electric Equipment, General Requirements for Safety and Essential Performance (CB)	101000100	IEC60601-1:2005 + A1:2012, 3rd Edition
Medical Electric Equipment, General Requirements for Safety and Essential Performance	181200102	EN60601-1:2006 +12:2014
Information Technology Equipment - General Requirements for Safety (LVD)	TW1700000 001	EN60950-1:2006 + A2:2013
Information Technology Equipment - General Requirements for Safety	TW1708008-001	IEC60950-1:2005, 2nd Edition + A2:2013
EAC	RU-AT.49.09571	TP TC 004/2011 TP TC 004/2011
RoHS2		RoHS-2011/65/EU + AM-2015/863
EMC Compliance (Medical)	Conditions	Standard / Criterion
Medical electrical equipment - Part 1-2: General requirements for basic safety and essential performance - Collateral standard: Electromagnetic compatibility - Requirements and tests		EN60601-1-2:2015
Industrial, scientific and medical equipment – Radio frequency disturbance characteristics -		EN55011:2009 + A1:2010
Limits and methods of measurement		Class B Conducted, Class A Radiated
Industrial, scientific and medical equipment - Radio frequency disturbance characteritics -		CISPR11:2009 + A1:2010
Limits and methods of measurement		Class B Conducted, Class A Radiated



# **Series**

#### Specifications (measured @ Ta= 25°C, 230VAC, full load and after warm-up)

EMC Compliance (Medical)	Co	nditions	Standard / Criterion
ESD Electrostatic discharge immunity test	Air ±15kV; Contact ±8kV		IEC61000-4-2:2008
Radiated, radio-frequency, electromagnetic field immunity test	10V/m (80-2700MHz) 27V/m (385MHz) 28V/m (450MHz)		IEC61000-4-3:2006 + A2:2010
Fast Transient and Burst Immunity	AC Pow	er Port: ±2kV	IEC61000-4-4:2012
Surge Immunity	AC Port:	L-N= ±1kV L-GND= ±2kV	IEC61000-4-5:2005
Immunity to conducted disturbances, induced by radio-frequency fields	(	SVr.m.s	IEC61000-4-6:2013
Power Frequency Magnetic Field	50H	łz, 30A/m	IEC61000-4-8:2009
Voltage Dips and Interruptions		>95%; 30%; ptions >95%	IEC61000-4-11:2004
Limits of Harmonic Current Emissions			EN61000-3-2:2005 + A2:2009, Class D
Limits of Voltage Fluctuations and Flicker			EN61000-3-3:2013
Limitations on the amount of electromagnetic intererence allowed from digital & electronic devices			47CFR FCC Part 15 Subpart B, Class B
Methods of Measurement of Radio-Noise Emissions from Low-Voltage Electrical and Electronic Equipment in the Range of 9 kHz to 40 GHz			ANSI C63.4:2014
EMC Compliance (Industrial)	Co	nditions	Standard / Criterion
Electromagnetic compatibility of multimedia equipment – Emission Requirements			EN55032:2015+AC:2013, Class B
Information technology equipment - Immunity characteristics - Limits and methods of measurement			EN55024:2010+A1:2015
ESD Electrostatic discharge immunity test	Air ±8kV	; Contact ±6kV	IEC61000-4-2:2008, Criteria A
Radiated, radio-frequency, electromagnetic field immunity test	20V/m ( 3V/m	30-1000MHz) 80-1000MHz) (1-2.5GHz) 1 (1-2.5GHz)	IEC61000-4-3:2006 + A2:2010, Criteria A
Fast Transient and Burst Immunity	DC I	Port: ±2kV	IEC61000-4-4:2012, Criteria A
Surge Immunity	DC I	Port: ±1kV	IEC61000-4-5:2014, Criteria A
Immunity to conducted disturbances, induced by radio-frequency fields	DC Power Port 3V + 20V		IEC61000-4-6:2013, Criteria A
Power Frequency Magnetic Field		/60Hz 1A/m 60Hz 10A/m	IEC61000-4-8:2009, Criteria A
Voltage Dips and Interruptions		5%; 60%; 30% ptions >95%	IEC61000-4-11:2004, Criteria A IEC61000-4-11:2004, Criteria B
Limits of Harmonic Current Emissions			EN61000-3-2:2014, Class D
Limits of Harmonic Current Limissions			2.10.1000 0 2.201.1, 0.000 2

Parameter	Туре	Value
Material	enclosed	aluminum
Dimension (LyMALI)	with Fan	116.8 x 62.0 x 49.2mm
Dimension (LxWxH)	without Fan	116.8 x 62.0 x 39.2mm
Waight	with Fan	270g
Weight	without Fan	255g

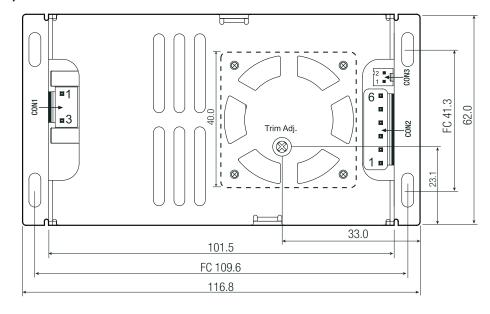
www.recom-power.com REV.: 10/2019 MED-5



**Series** 

#### Specifications (measured @ Ta= 25°C, 230VAC, full load and after warm-up)

# Dimension Drawing (mm) Top View



#### **AC Input Connector CON1**

Pin1 Line Pin3 Neutral

Mates with

JST housing: VHR-3N

JST crimp terminals: SVH-21T-P1.1

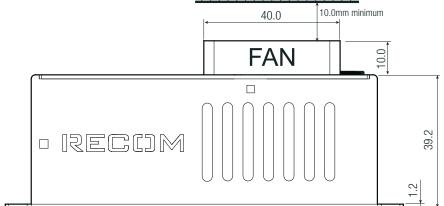
#### DC Ouptut Connector CON2

**Pin1,2,3** -Vout **Pin4,5,6**+Vout

Mates with

JST housing: VHR-6N

JST crimp terminals: SVH-21T-P1.1



# FAN Ouptut Connector CON3

Pin1 -Fan Pin2 +Fan

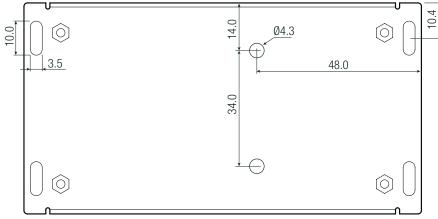
Mates with

Molex housing: 22-01-1022 Molex crimp terminals: 2759

Tolerance: ±0.5mm FC: fixing center

#### **Bottom View**

**Side View** 



#### **FAN**

Rated Voltage: 12V (7-13.8) Input Power: 0.96W typ. 1.8W max.

Speed: 6000RPM

Air Flow: 7CFM/Min.; 30dBA max. exp. Lifetime (40°C): >70khours continuous
Cable length: 55mm inlcuding connector



# **Series**

# Specifications (measured @ Ta= 25°C, 230VAC, full load and after warm-up)

PACKAGING INFORMATION				
Parameter	Туре	Value		
Packaging Dimension (LxWxH)	cardboard Box	418 x 308 x 105mm		
Packaging Quantity		10pcs		
Storage Temperature Range		-40°C to +80°C		
Storage Humidity	non-condensing	5% to 95% RH		

The product information and specifications may be subject to changes even without prior written notice. The product has been designed for various applications; its suitability lies in the responsibility of each customer. The products are not authorized for use in safety-critical applications without RECOM's explicit written consent. A safety-critical application is an application where a failure may reasonably be expected to endanger or cause loss of life, inflict bodily harm or damage property. The applicant shall indemnify and hold harmless RECOM, its affiliated companies and its representatives against any damage claims in connection with the unauthorized use of RECOM products in such safety-critical applications.

www.recom-power.com REV.: 10/2019 MED-7

# **Mouser Electronics**

**Authorized Distributor** 

Click to View Pricing, Inventory, Delivery & Lifecycle Information:

# **RECOM:**

<u>RACM150-15S</u> <u>RACM150-24S</u> <u>RACM150-48S</u> <u>RACM150-12S</u> <u>RACM150-24S/F</u> <u>RACM150-48S/F</u> <u>RACM1</u>