# Notice for TAIYO YUDEN Products

Please read this notice before using the TAIYO YUDEN products.

## !\ REMINDERS

Product information in this catalog is as of October 2017. All of the contents specified herein are subject to change without notice due to technical improvements, etc. Therefore, please check for the latest information carefully before practical application or use of our products.

Please note that TAIYO YUDEN shall not be in any way responsible for any damages and defects in products or equipment incorporating our products, which are caused under the conditions other than those specified in this catalog or individual product specification sheets.

- Please contact TAIYO YUDEN for further details of product specifications as the individual product specification sheets are available.
- Please conduct validation and verification of our products in actual condition of mounting and operating environment before using our products.
- The products listed in this catalog are intended for use in general electronic equipment (e.g., AV equipment, OA equipment, home electric appliances, office equipment, information and communication equipment including, without limitation, mobile phone, and PC) and medical equipment classified as Class I or II by IMDRF. Please be sure to contact TAIYO YUDEN for further information before using the products for any equipment which may directly cause loss of human life or bodily injury (e.g., transportation equipment including, without limitation, automotive powertrain control system, train control system, and ship control system, traffic signal equipment, disaster prevention equipment, medical equipment classified as Class III by IMDRF, highly public information network equipment including, without limitation, telephone exchange, and base station).

Please do not incorporate our products into any equipment requiring high levels of safety and/or reliability (e.g., aerospace equipment, aviation equipment\*, medical equipment classified as Class IV by IMDRF, nuclear control equipment, undersea equipment, military equipment).

\*Note: There is a possibility that our products can be used only for aviation equipment that does not directly affect the safe operation of aircraft (e.g., in-flight entertainment, cabin light, electric seat, cooking equipment) if such use meets requirements specified separately by TAIYO YUDEN. Please be sure to contact TAIYO YUDEN for further information before using our products for such aviation equipment.

When our products are used even for high safety and/or reliability-required devices or circuits of general electronic equipment, it is strongly recommended to perform a thorough safety evaluation prior to use of our products and to install a protection circuit as necessary.

Please note that unless you obtain prior written consent of TAIYO YUDEN, TAIYO YUDEN shall not be in any way responsible for any damages incurred by you or third parties arising from use of the products listed in this catalog for any equipment requiring inquiry to TAIYO YUDEN or prohibited for use by TAIYO YUDEN as described above.

- Information contained in this catalog is intended to convey examples of typical performances and/or applications of our products and is not intended to make any warranty with respect to the intellectual property rights or any other related rights of TAIYO YUDEN or any third parties nor grant any license under such rights.
- Please note that the scope of warranty for our products is limited to the delivered our products themselves and TAIYO YUDEN shall not be in any way responsible for any damages resulting from a fault or defect in our products. Notwithstanding the foregoing, if there is a written agreement (e.g., supply and purchase agreement, quality assurance agreement) signed by TAIYO YUDEN and your company, TAIYO YUDEN will warrant our products in accordance with such agreement.
- The contents of this catalog are applicable to our products which are purchased from our sales offices or authorized distributors (hereinafter "TAIYO YUDEN's official sales channel"). Please note that the contents of this catalog are not applicable to our products purchased from any seller other than TAIYO YUDEN's official sales channel.
- Caution for Export

Some of our products listed in this catalog may require specific procedures for export according to "U.S. Export Administration Regulations", "Foreign Exchange and Foreign Trade Control Law" of Japan, and other applicable regulations. Should you have any questions on this matter, please contact our sales staff.

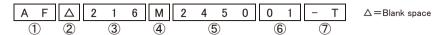
## **CHIP ANTENNAS**





REFLOW

#### ■PARTS NUMBER



1		
(1	Series	name

Code	Series name
AH	Multilayer antenna
AF	Helical antenna

#### ②Electrode code

	_	
ĺ	Code	Electrode code
	Δ	With plating

#### ③Dimensions (case size)

<u> </u>	,
Code	Dimensions (case size) [mm]
212	2.0 × 1.25
216	2.5 × 1.6
316	3.2 × 1.6
083	8.0 × 3.0
104	10.0 × 4.0
086	8.0 × 6.0

#### 4 Special code

Code	Special code		
F	Inverted F		
М	Mono pole		
N	Mono pole(Dual)		

#### **5**Frequency

© J	
Code (example)	Frequency[MHz]
1575	1574.397~1576.443
2450	2400~2500
5550	3100~8000

1.Describe Center Frequency

2.Lower Frequency for Dual band

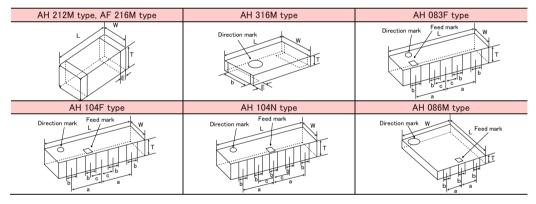
#### 6Spec code

<u> </u>	
Code	Spec code
01~	
S1~	Applicable to AH 104F

## 7)Packaging

Code	Packaging
-T	Taping

## ■EXTERNAL DIMENSIONS / STANDARD QUANTITY



Туре	L	W	Т	E	а	b	С	Standard quantity[pcs] Embossed tape
AF 216M	2.5±0.2	1.6±0.2	1.6±0.2	0.5±0.3	-	-	-	2000
AH 212M	2+0.3/-0.1	1.25±0.2	0.85±0.2	0.5±0.3	-	-	-	4000
AH 316M	3.2±0.15	1.6±0.15	0.5±0.1	$0.5 \pm 0.2$	-	1.0min.	-	3000
AH 083F	8±0.3	3±0.3	1±0.3	-	3.1±0.3	1±0.3	1.15±0.3	1000
AH 104F	10±0.3	4±0.3	1±0.3	ı	2.5±0.3	1±0.3	1±0.3	2000
AH 104N	10±0.3	4±0.3	1±0.3	-	3±0.3	0.8±0.3	1.5±0.3	2000
AH 086M	8±0.3	6±0.3	1±0.3	-	1.8±0.2	1±0.3	-	1000

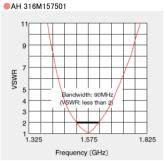
## ■PARTS NUMBER

Applications	Part number	External dimensions (L × W × T) [mm]	Center frequency[MHz]
GPS	AH 316M157501	3.2 × 1.6 × 0.5	1575
	AF 216M245001	2.5 × 1.6 × 1.6	2450
W-LAN(2.4GHz)	AH 212M245001	2.0 × 1.25 × 0.85	2450
<i>Bluetooth</i> ®	AH 316M245001	3.2 × 1.6 × 0.5	2450
WiMAX (2.5GHz)	AH 083F245001	8.0 × 3.0 × 1.0	2450
ZigBee	AH 104F2450S1	10.0 × 4.0 × 1.0	2450
	AH 104F2650S1	10.0 × 4.0 × 1.0	2650
W-LAN(2.4GHz/5GHz)	AH 104N2450D1	10.0 × 4.0 × 1.0	2450/5400
UWB & WiMAX (3.5GHz)	AH 086M555003	8.0 × 6.0 × 1.0	5550

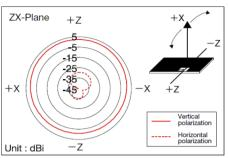
<sup>▶</sup> This catalog contains the typical specification only due to the limitation of space. When you consider the purchase of our products, please check our product specification sheets. For details of each product (characteristics graph, reliability information, precautions for use, and so on), see our website (http://www.ty-top.com/).

Unit:mm

#### Typical characteristics on TAIYO YUDEN evaluation board



Typical characteristics of VSWR



Typical characteristics of radiation pattern (@1.575GHz)

XY-Plane

Unit : dBi

XY-Plane

Unit : dBi

XY-Plane

Unit : dBi

XY-Plane

Unit : dBi

XY-Plane

-x

-5

15

-25 -35

45

+x

-x

ᅸ -15

-35 -45

+x

15

-25

+x

-x

-5

-35

-45

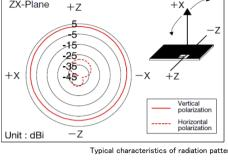
+X

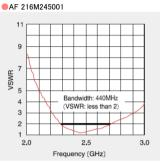
Horizontal polarization

Horizontal

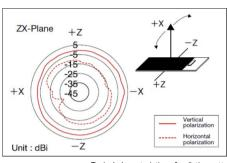
Horizontal polarization

Vertical polarization Horizontal polarization

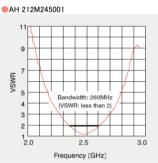




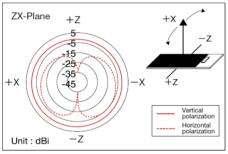
Typical characteristics of VSWR



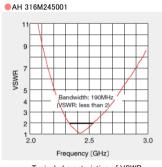
Typical characteristics of radiation pattern (@2.45GHz)



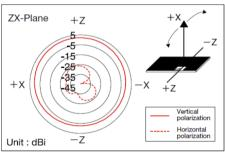
Typical characteristics of VSWR



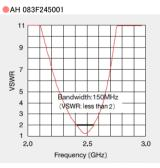
Typical characteristics of radiation pattern (@2.45GHz)



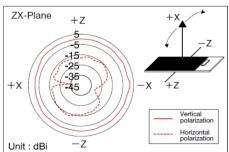
Typical characteristics of VSWR



Typical characteristics of radiation pattern (@2.45GHz)



Typical characteristics of VSWR



-xHorizontal polarization Unit : dBi

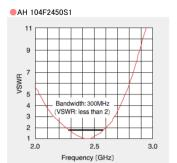
Typical characteristics of radiation pattern (@2.45GHz)

This catalog contains the typical specification only due to the limitation of space. When you consider the purchase of our products, please check our product specification sheets. For details of each product (characteristics graph, reliability information, precautions for use, and so on), see our website (http://www.ty-top.com/).

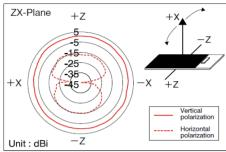
Vertical polarization

Horizontal polarization

#### Typical characteristics on TAIYO YUDEN evaluation board



Typical characteristics of VSWR



5 -15 45 Vertical polarization Horizontal polarization +XUnit : dBi

-x -5 -15

-25

+X

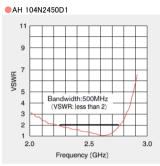
-X

XY-Plane

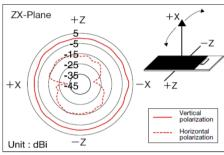
XY-Plane

Unit : dBi

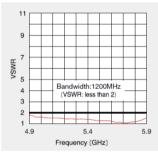
Typical characteristics of radiation pattern (@2.45GHz)

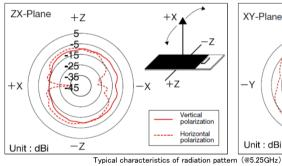


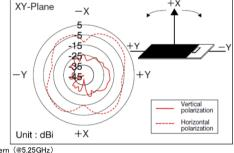
Typical characteristics of VSWR(2GHz band)



Typical characteristics of radiation pattern (@2.45GHz)

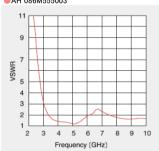




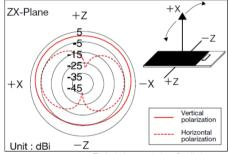


Typical characteristics of VSWR(5GHz band)

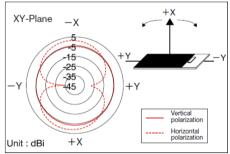




Typical characteristics of VSWR



Typical characteristics of radiation pattern (@3.96GHz)



This catalog contains the typical specification only due to the limitation of space. When you consider the purchase of our products, please check our product specification sheets. For details of each product (characteristics graph, reliability information, precautions for use, and so on), see our website (http://www.ty-top.com/).

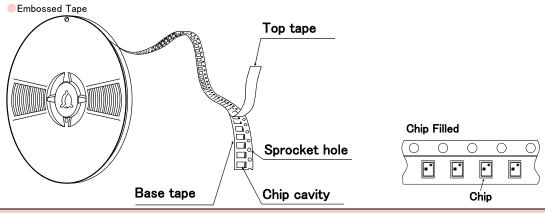
## **CHIP ANTENNAS**

## ■PACKAGING

## 1 Minimum Quantity

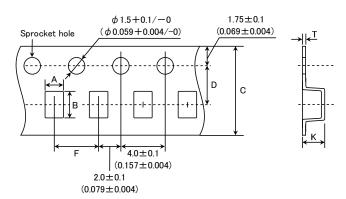
Туре	Standard Quantity (pcs) Embossed Tape		
AF216M, AH104F, AH104N	2000		
AH316M	3000		
AH083F, AH086M	1000		
AH212M	4000		

## ②Tape Material



## **3**Taping Dimensions

## Embossed Tape

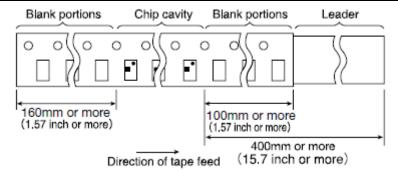


Type	Chip Cavity		Tape Wi	dthness	Insertion Pitch	Tape Thickness max.	
Туре	Α	В	С	D	F	K	Т
AF216M	1.85±0.2	2.75±0.2	8±0.2	3.5±0.1	4±0.1	1.95	0.3
AFZION	$(0.073 \pm 0.008)$	$(0.108 \pm 0.008)$	$(0.315 \pm 0.008)$	$(0.138 \pm 0.004)$	$(0.157 \pm 0.004)$	(0.077)	(0.012)
AH316M	1.9±0.2	3.5±0.2	8±0.2	3.5±0.1	4±0.1	0.85	0.3
AH310W	$(0.075 \pm 0.008)$	$(0.138 \pm 0.008)$	$(0.315 \pm 0.008)$	$(0.138 \pm 0.004)$	$(0.157 \pm 0.004)$	(0.033)	(0.012)
AH083F	3.35±0.2	8.35±0.2	16±0.3	7.5±0.1	8±0.1	1.55	0.3
Апоозг	$(0.132 \pm 0.008)$	$(0.329 \pm 0.008)$	$(0.630 \pm 0.012)$	$(0.295\pm0.004)$	$(0.315\pm0.004)$	(0.061)	(0.012)
AH104F,	4.35±0.2	10.35±0.2	24±0.3	11.5±0.1	8±0.1	1.55	0.3
AH104N	$(0.171 \pm 0.008)$	$(0.407 \pm 0.008)$	$(0.945 \pm 0.012)$	$(0.435 \pm 0.004)$	$(0.315\pm0.004)$	(0.061)	(0.012)
AH086M	6.25±0.2	8.26±0.2	16±0.3	7.5±0.1	12±0.1	1.3	0.3
AHU80W	$(0.246 \pm 0.008)$	$(0.325 \pm 0.008)$	$(0.630 \pm 0.012)$	$(0.296 \pm 0.004)$	$(0.473 \pm 0.004)$	(0.051)	(0.012)
AH212M	1.5±0.2	2.3±0.2	8±0.3	3.5±0.1	4±0.1	1.5	0.3
AHZIZW	$(0.059 \pm 0.008)$	$(0.091 \pm 0.008)$	$(0.315 \pm 0.012)$	$(0.138 \pm 0.004)$	$(0.157 \pm 0.004)$	(0.059)	(0.012)

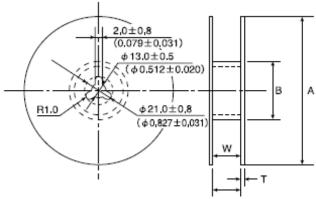
Unit:mm (inch)

This catalog contains the typical specification only due to the limitation of space. When you consider the purchase of our products, please check our specification. For details of each product (characteristics graph, reliability information, precautions for use, and so on), see our Web site (http://www.ty-top.com/).

## 4 Leader and Blank Portion



## ⑤Reel size

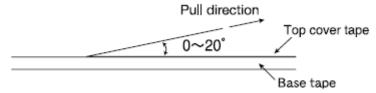


Туре	Α	В	W	Т
AF216M, AH212M	178±2.0	50 min.	10.0±1.5	3.0 max.
AH316M	$(7.0 \pm 0.08)$	(2.0 min.)	$(0.394 \pm 0.06)$	(0.12 max.)
AH083F	178±2.0	50 min.	17.0±1.0	2.5 max.
	$(7.0 \pm 0.08)$	(2.0 min.)	$(0.67 \pm 0.04)$	(0.1 max.)
AH104F	330±2.0	100±1.0	25.5±1.0	3.0 max.
AH104N	$(13.0 \pm 0.08)$	$(3.94 \pm 0.04)$	$(1.0 \pm 0.04)$	(0.12 max.)
AH086M	330±2.0	100±1.0	17.0±1.0	2.5 max.
	(13.0±0.08)	$(3.94 \pm 0.04)$	$(0.67 \pm 0.04)$	(0.1 max.)

Unit:mm(inch)

## **®**Top Tape Strength

The top tape requires a peel-off force of  $0.1 \sim 0.7 N$  in the direction of the arrow as illustrated below.



This catalog contains the typical specification only due to the limitation of space. When you consider the purchase of our products, please check our specification. For details of each product (characteristics graph, reliability information, precautions for use, and so on), see our Web site (http://www.ty-top.com/).

## **CHIP ANTENNAS**

## ■RELIABILITY DATA

Remarks

1. Operating Tempe	rature Range			
Specified Value	-40~+85°C			
2. Storage Tempera	ture Range			
Specified Value	-40~+85°C			
Test Methods and Remarks	in the second of the second			
2 Saldarahilitu				
3. Solderability Specified Value	At least 90% of immersed terminal surface is covered by new solder.			
Specified Value	Solder temperature : 230±5°C			
Test Methods and	Duration : 3±1 sec.			
Remarks	Preconditioning : Preheating at 150°C after immersion into flux.			
4. Thermal Shock				
Specified Value	Shall satisfy required VSWR value of individual specifications for each item.			
Test Methods and Remarks	1 hour of recovery after 10 times of 30min.immersion alternately at $-40^{\circ}$ C and $85^{\circ}$ C of temperature, followed by evaluating electrical characteristics.			
5. High Temperature	a Staraga Tact			
Specified Value				
Test Methods and	Shall satisfy required VSWR value of individual specifications for each item.  1 hour of recovery under standard condition after 96 hours recovery with 85°C of temperature, followed by evaluating electrical			
Remarks	characteristics.			
6. Low Temperature	e Storage Test			
Specified Value	Shall satisfy required VSWR value of individual specifications for each item.			
Test Methods and Remarks	1 hour of recovery under standard condition after 96 hours recovery with $-40^{\circ}$ C of temperature, followed by evaluating electrical characteristics.			
7 Humidity Starage	Test			
7. Humidity Storage Specified Value	Shall satisfy required VSWR value of individual specifications for each item.			
Test Methods and				
Remarks	1 hour of recovery under standard condition after 96 hours recovery with 60°C of temperature, 90~95% relative humidity followed by evaluating electrical characteristics.			
8. Resistance to Re	flow			
Specified Value	Shall satisfy required VSWR value of individual specifications for each item.			
Test Methods and	Two times of reflow soldering by recommended profile attached, followed by evaluating electrical characteristics.			

Two times of reflow soldering by recommended profile attached, followed by evaluating electrical characteristics.

<sup>▶</sup> This catalog contains the typical specification only due to the limitation of space. When you consider the purchase of our products, please check our specification. For details of each product (characteristics graph, reliability information, precautions for use, and so on), see our Web site (http://www.ty-top.com/).

#### **■PRECAUTIONS**

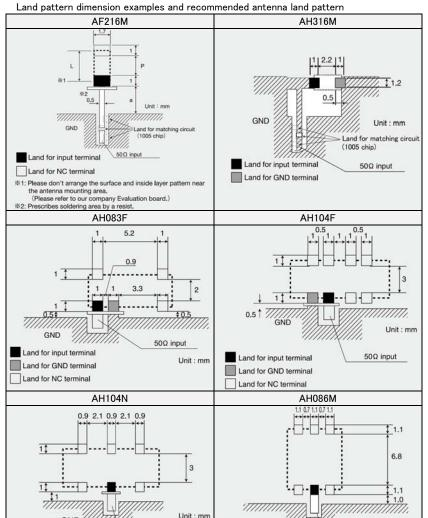
#### 1. PCB Design

#### Precautions

◆Land pattern design

Please do not arrange the surface and inside layer pattern near the antenna mounting area.

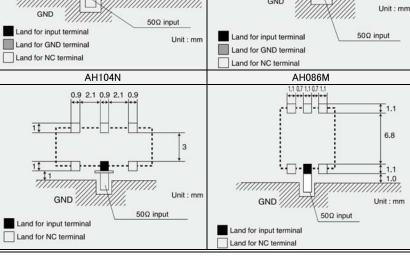
**♦**Land pattern design



Tuma	Dimensions		
Туре	L	Р	Α
AF216M	2.5	1.5	3
AH212M	2	1	3

Unit:mm

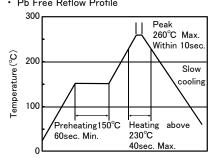
## Technical Considerations



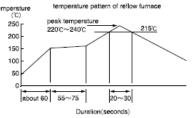
## 2. Soldering



Technical Considerations



## · Reflow profile



- ※ Components should be preheated to within 100 to 130°C from soldering temperature.
- X Assured to be reflow soldering for 2 times.

Note: The above profiles are the maximum allowable soldering condition, therefore these profiles are not always recommended.

<sup>▶</sup> This catalog contains the typical specification only due to the limitation of space. When you consider the purchase of our products, please check our specification. For details of each product (characteristics graph, reliability information, precautions for use, and so on), see our Web site (http://www.ty-top.com/) .

## 3. Storage Conditions

- ◆Storage conditions
- 1. The Products should not be used in the following environments :
  - exposure to special gases such as (C12, NH3, SOx, NOx)
  - exposure to volatile gas or inflammable gas
  - exposure to a lot of dust
- Precautions
- · exposure to water or condensation
- · exposure to direct sunlight or freezing
- 2. The Products should be kept in the following conditions :
  - Temperature : −10~+40°C
  - Humidity: 70%RH max.
- 3. The products should be used within 6 months after delivery. In case of storage over 6 months, solderability shall be checked before actual usage.
- Please contact our offices for further details of specifications.

All of the standard values listed here are subject to change without notice due to technical improvements.

Therefore, please check the specifications carefully before use.

This catalog contains the typical specification only due to the limitation of space. When you consider the purchase of our products, please check our specification. For details of each product (characteristics graph, reliability information, precautions for use, and so on), see our Web site (http://www.ty-top.com/).

# **Mouser Electronics**

**Authorized Distributor** 

Click to View Pricing, Inventory, Delivery & Lifecycle Information:

## Taiyo Yuden:

<u>AF216M245001-T</u> <u>AH083F245001-T</u> <u>AH086M555003-T</u> <u>AH104F2450S1-T</u> <u>AH104F2650S1-T</u> <u>AH104N2450D1-T</u> AH212M245001-T AH316M157501-T AH316M245001-T