

- PINS: 0.13[.005] MAXIMUM
- 4. MAXIMUM PIN ROTATION IN BODY TO BE 2°
- 5. DUAL POLARIZATION SLOT NOT AVAILABLE ON CONNECTOR WITH LESS THAN 5 POSITIONS.
- 6. MINIMUM RETENTION FORCE FOR WELD TABS: 4.44N[1.0 LB].

INSULATOR: LCP, COLOR: BLACK TERMINAL: PHOS BRONZE

WELD TAB: PHOS BRONZE KAPTON: POLYIMIDE FILM SHEET SCALE: 2:1

DESCRIPTION

2mm SHROUDED TERMINAL STRIP

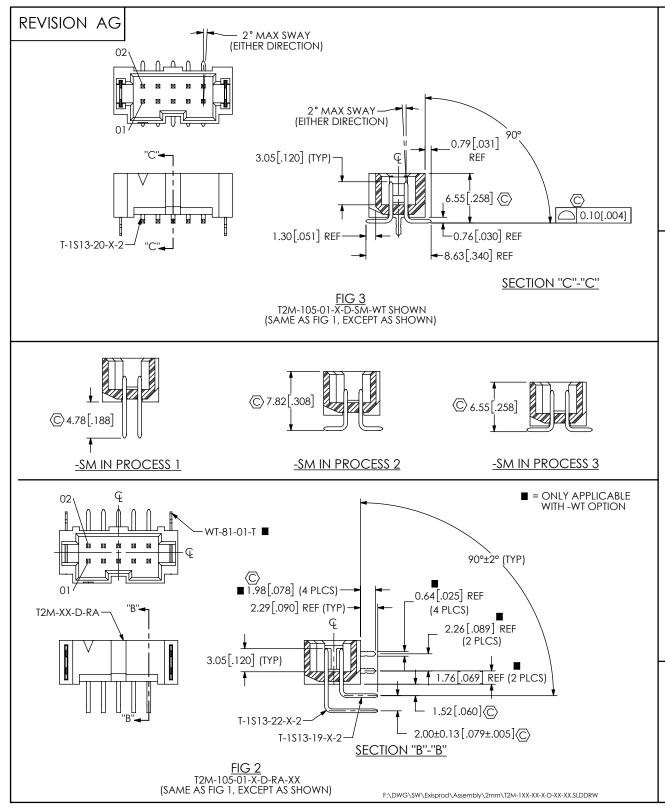
DWG. NO

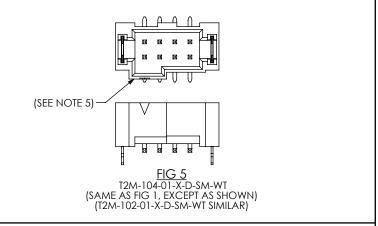
T2M-1XX-XX-X-D-XX-XX

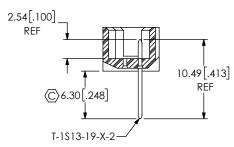
J. BORGELT

3/23/09 SHEET 1 OF 3

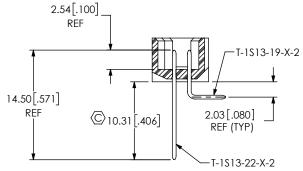
F:\DWG\SW\Exisprod\Assembly\2mm\T2M-1XX-XX-X-D-XX-XX.SLDDRW







## -RA IN PROCESS 1



-RA IN PROCESS 2

## PROPRIETARY NOTE

THIS DOCUMENT CONTAINS CONFIDENTIAL AND PROPRIETARY INFORMATION AND ALL DESIGN, MANUFACTURING, REPRODUCTION, U.S., PATENT RIGHTS AND SALES RIGHTS ARE EXPRESSLY RESERVED BY SAMITEC, INC. THIS DOCUMENT SHALL NOT BE DECOUGH, IN WHOLE OF PART, TO ANY UNAUTHORIZED PEISON OR ENTITY ON PROJECT OF PART, TO ANY UNAUTHORIZED PEISON OR ENTITY ON PROJECT IN ANY MANURER WITHOUT THE EXPRESS WRITTEN CONSENT OF SAMITEC, INC.

DO NOT SCALE DRAWING

SHEET SCALE: 2:1



520 PARK EAST BLVD, NEW ALBANY, IN 47150 PHONE: 812-944-6733 FAX: 812-948-5047 e-Mail info@SAMTEC.com code 55322

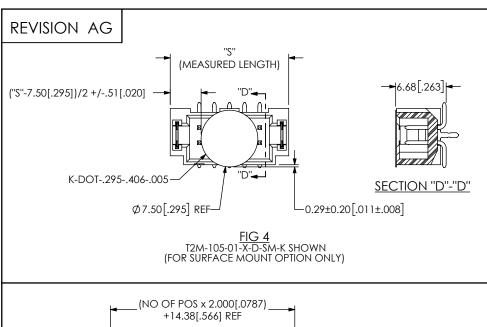
DESCRIPTION:

2mm SHROUDED TERMINAL STRIP

DWG. NO.

T2M-1XX-XX-X-D-XX-XX

BY: J. BORGELT 3/23/09 SHEET 2 OF 3



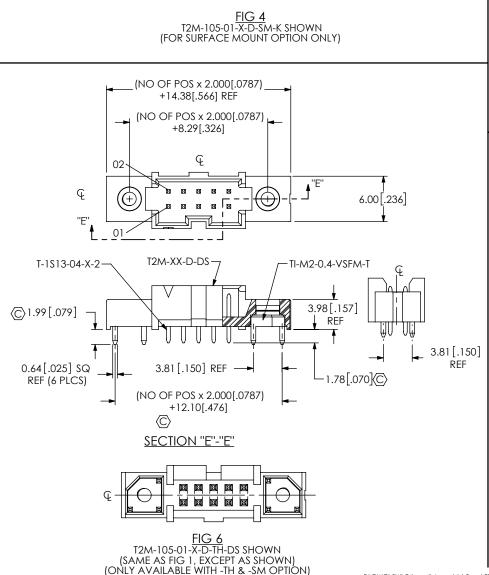
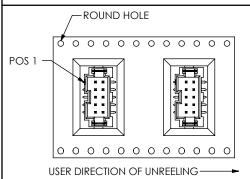
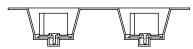


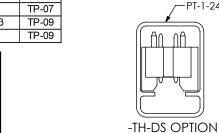
TABLE 1 **OPTIONS** PACKAGING TUBE PLUG -TH, -TH-WT PT-1-24-01-103 TP-09 -SM, -SM-WT PT-T2M002 TP-09 -RA, -RA-WT PT-T2M001 TP-07 -TH-DS PT-1-24-01-103 TP-09 -SM-DS PT-T2M002 TP-09

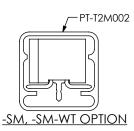


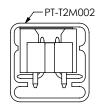
**POCKET NOT DETAILED** 



-TR PACKAGING VIEW
ALL PARTS ARE LOADED WITH POSITIONS 1 TOWARDS ROUND HOLE







-PT-T2M001

PT-1-24-01-103

PT-1-24-01-103

-RA, -RA-WT OPTION

-TH, -TH-WT OPTION

-SM-DS OPTION

PACKAGING
ALL PARTS ARE LOADED WITH POSITIONS 1 **TOWARDS ARROW** 

## PROPRIETARY NOTE THIS DOCUMENT CONTAINS CONFIDENTIAL AND

PROPRIETARY INFORMATION AND ALL DESIGN, MANUFACTURING, REPRODUCTION, USE, PATENT RIGHTS AND SALES RIGHTS ARE EXPRESSLY RESERVED BY SAMTEC, INC. THIS DOCUMENT SHALL NOT BE DISCLOSED. IN WHOLE OR PART, TO ANY UNAUTHORIZED PERSON OR ENTITY NOR REPRODUCED, TRANSFERRED OR INCORPORATED IN ANY OTHER PROJECT IN ANY MANNER WITHOUT THE EXPRESS WRITTEN CONSENT OF SAMTEC, INC.

DO NOT SCALE DRAWING

SHEET SCALE: 2:1



520 PARK EAST BLVD, NEW ALBANY, IN 47150 PHONE: 812-944-6733 FAX: 812-948-5047 e-Mail info@SAMTEC.com code 55322

DESCRIPTION:

2mm SHROUDED TERMINAL STRIP

DWG. NO. T2M-1XX-XX-X-D-XX-XX

> J. BORGELT 3/23/09 SHEET 3 OF 3

F:\DWG\SW\Exisprod\Assembly\2mm\T2M-1XX-XX-X-D-XX-XX.SLDDRW