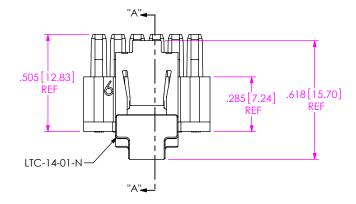
## **REVISION K**

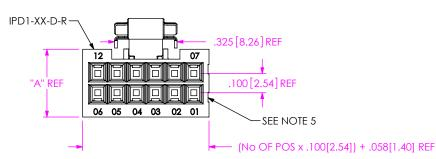
DO NOT SCALE FROM THIS PRINT

**ROW SPECS** 

## NOTES:

- REPRESENTS A CRITICAL DIMENSION.
- 2. BURR ALLOWANCE: .0015[.038] MAX.
  3. LATCH RETENTION FORCE: 1.000LB[4.45N]
- 4. POSITION 2 THRU 6 TO BE IN BULK PACKING, ALL OTHER SIZES TO BE IN TUBES.
- 5. GATE PADS ARE RECESSED, LOCATION IS AT MOLDERS DISCRETION.





"D"

.403 [10.24]

.451 [11.46]

FIG 1 (IPD1-06-D-M SHOWN)



IPD1-XX-X-XX-X

 $.109^{+.003}_{-.005} \left[ 2.77^{+0.08}_{-0.13} \right]$ 

No OF POSITIONS -02 THRU -25 (PER ROW)

**ROW SPECIFICATION** 

-S: SINGLE -D: DOUBLE

SECTION "A"-"A'

**LATCH OPTION** 

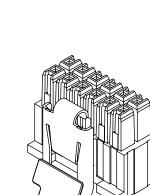
-M: METAL LATCH (SEE FIG 1) (LEAVE BLANK FOR PLASTIC LATCH, SEE FIG 8 & FIG 10, SHT 2)

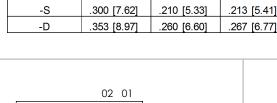
**OPTION** 

- \*\* -P: POLARIZED (SEE FIG 2)
  (NOT AVAILABLE WITH -K, -GP OPTIONS)
  - (LEAVE BLANK FOR NO POLARIZATION) -K: KEYED POLARIZATION (SEE FIG 3)
    (NOT AVAILABLE WITH -P, -GP OPTIONS)
- -GP: GUIDE POSTS (SEE FIG 5, SHT 2) (NOT AVAILABLE WITH -P, -K OPTIONS)
- \* \*\*-H: HORIZONTAL (SEE FIG 7, SHT 2)

(\* = NOT RELEASED FOR PRODUCTION)

(\*\* = -P, -GP & -H OPTION AVAILABLE ON -D ONLY)





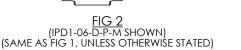
"A"

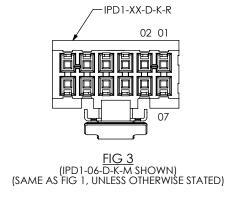
TABLE 1

"B"

-IPD1-XX-D-P-R

"C"





UNLESS OTHERWISE SPECIFIED. DIMENSIONS ARE IN INCHES. TOLERANCES ARE:

"B"±.010[0.25]

DECIMALS **ANGLES** .XX: ±.01 [.3] .XXX: ±.005 [.13] .XXXX: ±.0020 [.051]

THIS DOCUMENT CONTAINS CONFIDENTIAL AND PROPRIETARY INFORMATION AND ALL DESIGN. MANUFACTURING, REPRODUCTION, USE, PATENT RIGHTS AND SALES RIGHTS ARE EXPRESSLY RESERVED BY SAMTEC, INC. THIS DOCUMENT SHALL NOT BE DISCLOSED, IN WHOLE OR PART, TO ANY UNAUTHORIZED PERSON OR ENTITY NOR REPRODUCED, TRANSFERRED OR INCORPORATED IN ANY OTHER PROJECT IN ANY MANNER WITHOUT THE EXPRESS

DO NOT SCALE DRAWING SHEET SCALE: 2:1 INSULATOR: NYLON, UL 94 V2

LATCH: NICKEL-PLATED BeCu, #25, 1/2 HT

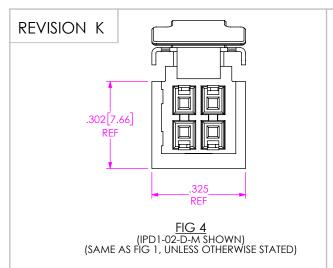
520 PARK EAST BLVD, NEW ALBANY, IN 47150 PHONE: 812-944-6733 FAX: 812-948-5047 e-Mail info@SAMTEC.com code 55322

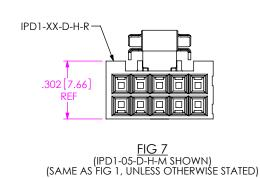
.100[2.54] DISCRETE WIRE INSULATOR & LATCH ASM

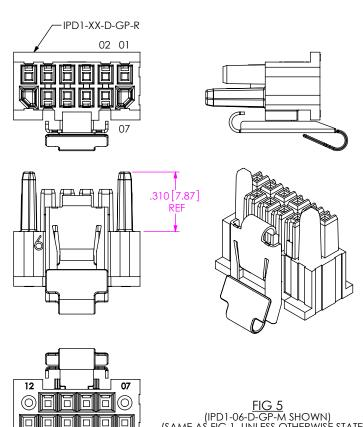
IPD1-XX-X-XX-X

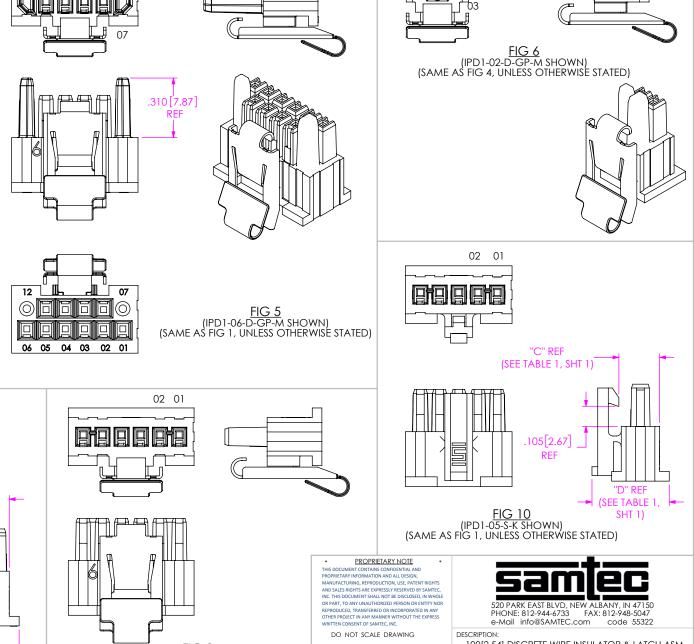
BY: T NEWTON 03/12/2008 | SHEET 1 OF 3

F:\DWG\MISC\MKTG\IPD1-XX-X-XX-X-MKT.SLDDRW

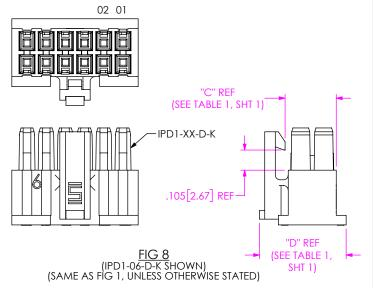


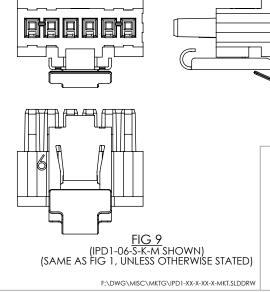






SHEET SCALE: 2:1





.100[2.54] DISCRETE WIRE INSULATOR & LATCH ASM

IPD1-XX-X-XX-X

IPD1-XX-D-GP-R

02 01

.310 [7.87]

BY: T NEWTON 03/12/2008 | SHEET 2 OF 3

## REVISION K

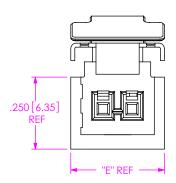
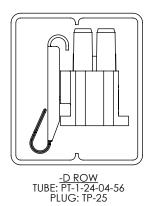
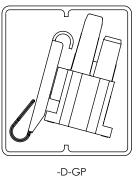


TABLE 2	
No OF POS	"E"
-02	.325 [8.26]
-03	.425 [10.80]

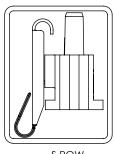
FIG 11 (IPD1-02-S-K-M SHOWN) (SAME AS FIG 1, UNLESS OTHERWISE STATED)











<u>-S ROW</u> TUBE: PT-1-24-02-112 PLUG: TP-28

## PROPRIETARY NOTE

THIS DOCUMENT CONTAINS CONFIDENTIAL AND PROPRIETARY INFORMATION AND ALL DESIGN, MANUFACTURING, REPRODUCTION, USE, PATENT RIGHTS AND SALES RIGHTS ARE EXPRESSLY RESERVED BY SAMITEC, INC. THIS DOCUMENT SHALL NOT BE DISCLOSED, IN WHOLE OR PART, TO ANY UNAUTHORIZED PERSON OR ENTITY NOR PERPODUCED, TRANSFERRED ON INCOPPORATE BY ANY OTHER PROJECT IN ANY MANUFIC WITHOUTH EXPRESS WRITTEN CONSENT OF SAMITE, IN

DO NOT SCALE DRAWING

SHEET SCALE: 2.5:1



520 PARK EAST BLVD, NEW ALBANY, IN 47150 PHONE: 812-944-6733 FAX: 812-948-5047 e-Mail info@SAMTEC.com code 55322

DESCRIPTION:

.100[2.54] DISCRETE WIRE INSULATOR & LATCH ASM

DWG NO

IPD1-XX-X-XX-X

BY: T NEWTON 03/12/2008 SHEET 3 OF 3