

The all plastic and metal construction of the 7000 Series Buccaneer - circular connectors that combine the ease of use of a quick coupling mechanism with proven environmental sealing for signal and mains power.

Designed and independently tested to IP66, IP68 & IP69K standards, they are ideal for applications where ingress of dust and water must be avoided and where ease of connection, space and appearance are important considerations.

- Less than 1/4 Turn locking mechanism
 Secure, quick connector mating and release
- Positive feedback on locking mechanism
 Confidence that connector is correctly mated and sealed
- IP66, IP68 and IP69K when mated
 Suitable for a wide range of dust and water borne environments
- All plastic body version; UL94-V0 rated, UV stable, halogen free Light-weight, self-extinguishing material suitable for long-term outdoor use
- Flex, flex in-line & panel mount body styles, with sealing caps Complete family of products maintain sealing integrity in all styles
- O Polarisation and visual alignment features Aids the correct mating of connectors
- 2 to 32 poles up to 25A, 600V rated Suitable for mains power to signal applications
- 'Scoop proof' contacts
 Prevents damage through mis-mating ideal for 'blind mating' applications
- cULs, UL, VDE approvals Internationally recognised certification (pending)
- O Screw, Crimp and Solder terminations available
- EN60068-2-52 Test Kb Salt Mist (Cyclic) Marine Severity Level 1

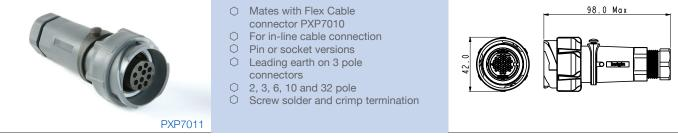


Thermo Plastic



Flex Cable Connector		Mounting v PXP7012 Quick turn Pin or sock Leading ea connectors 2, 3, 6, 10 & Screw sold	rth on 3 pole	42.0	95.0 Max
Poles	Termination	Pin Contacts	Socket Contacts	Contacts	
2	Screw	PXP7010/02P/ST	PXP7010/02S/ST	Supplied Fitted	
3	Screw	PXP7010/03P/ST	PXP7010/03S/ST	Supplied Fitted	
6	Screw	PXP7010/06P/ST	PXP7010/06S/ST	Supplied Fitted	
10	Crimp / Solder	PXP7010/10P/CR	PXP7010/10S/CR PXP7010/32S/CR	Contact Required	
32	Crimp / Solder	PXP7010/32P/CR	PAP/010/325/CR	Contact Required	

In-line Flex Cable Connector



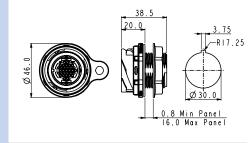
Poles	Termination	Pin Contacts	Socket Contacts	Contacts
2	Screw	PXP7011/02P/ST	PXP7011/02S/ST	Supplied Fitted
3	Screw	PXP7011/03P/ST	PXP7011/03S/ST	Supplied Fitted
6	Screw	PXP7011/06P/ST	PXP7011/06S/ST	Supplied Fitted
10	Crimp / Solder	PXP7011/10P/CR	PXP7011/10S/CR	Contact Required
32	Crimp / Solder	PXP7011/32P/CR	PXP7011/32S/CR	Contact Required

Front Panel Mounting Connector



\bigcirc	Mates	with	Flex	Cable

- Connectors PXP7010 ○ Front panel mounting
- Front panel mountingSingle hole fixing
- Pin or socket versions
- Leading earth on 3 pole
- connectors
- 2, 3, 6, 10 and 32 pole
 Screw solder and crimp termination



PXP7012

Poles	Termination	Pin Contacts	Socket Contacts	Contacts
2	Screw	PXP7012/02P/ST	PXP7012/02S/ST	Supplied Fitted
3	Screw	PXP7012/03P/ST	PXP7012/03S/ST	Supplied Fitted
6	Screw	PXP7012/06P/ST	PXP7012/06S/ST	Supplied Fitted
10	Crimp / Solder	PXP7012/10P/CR	PXP7012/10S/CR	Contact Required
32	Crimp / Solder	PXP7012/32P/CR	PXP7012/32S/CR	Contact Required

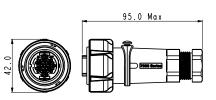
Metal Version



Flex Cable Connector



- Mates with In-Line Flex or Panel Mounting versions PXM7011 & PXM7012
- O Quick turn locking ring
- Pin or socket versions
 Loading earth on 3 pole
- Leading earth on 3 pole connectors
- 2, 3, 6, 10 & 32 pole
- Screw solder and crimp termination
 Cable braid termination accessory option, add /SNsuffix



PXM7010

Poles	Termination	Pin Contacts	Socket Contacts	Contacts
2	Screw	PXM7010/02P/ST	PXM7010/02S/ST	Supplied Fitted
3	Screw	PXM7010/03P/ST	PXM7010/03S/ST	Supplied Fitted
6	Screw	PXM7010/06P/ST	PXM7010/06S/ST	Supplied Fitted
10	Crimp / Solder	PXM7010/10P/CR	PXM7010/10S/CR	Contact Required
32	Crimp / Solder	PXM7010/32P/CR	PXM7010/32S/CR	Contact Required

In-line Flex Cable Connector

	 Mates with Flex Cable connector PXM7010 For in-line cable connection Pin or socket versions Leading earth on 3 pole connectors 2, 3, 6, 10 and 32 pole Screw solder and crimp termination Cable braid termination accessory option, add /SNsuffix 	42.0	98.0 Max
PXM7011			

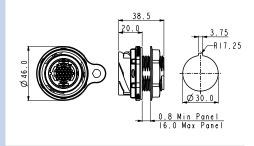
Poles	Termination	Pin Contacts	Socket Contacts	Contacts
2	Screw	PXM7011/02P/ST	PXM7011/02S/ST	Supplied Fitted
3	Screw	PXM7011/03P/ST	PXM7011/03S/ST	Supplied Fitted
6	Screw	PXM7011/06P/ST	PXM7011/06S/ST	Supplied Fitted
10	Crimp / Solder	PXM7011/10P/CR	PXM7011/10S/CR	Contact Required
32	Crimp / Solder	PXM7011/32P/CR	PXM7011/32S/CR	Contact Required

Front Panel Mounting Connector

 Mates with Flex Cable connectors PXM7010

- Front panel mountingSingle hole fixing
- Pin or socket versions
- Leading earth on 3 pole
- connectors 2, 3, 6, 10 and 32 pole

Screw solder and crimp termination



PXM7012

Poles	Termination	Pin Contacts	Socket Contacts	Contacts
2	Screw	PXM7012/02P/ST	PXM7012/02S/ST	Supplied Fitted
3	Screw	PXM7012/03P/ST	PXM7012/03S/ST	Supplied Fitted
6	Screw	PXM7012/06P/ST	PXM7012/06S/ST	Supplied Fitted
10	Crimp / Solder	PXM7012/10P/CR	PXM7012/10S/CR	Contact Required
32	Crimp / Solder	PXM7012/32P/CR	PXM7012/32S/CR	Contact Required


Accessories



Crimp / Solder Contacts			Contacts (for 10 pole) (Supplied in packs of 10)	Crimp	Solder
	 Gold Plated Current ratings: 		Pins Sockets	SA3544/P SA3544/S	SA3623/P SA3623/S
		32 pole: 2A	Contacts (for 32 pole) (Supplied in packs of 10)	Crimp	Solder
10 & 32 pole contacts			Pins Sockets	SA3542/P SA3542/S	SA3622/P SA3622/S
Crimp Tooling			Crimp Tooling		
Crimp Tooling	0	Crimp Tools for 10 and 32 pole crimp contacts	Crimp Tooling Crimp Tool (10 & 32 pole) Positioner (10 pole) Positioner (32 pole)	PNo. 140; PNo. 150; PNo. 150	21/SP

Extraction Tools				Extr	action Tools	
		0	Extraction tool for 10 and 32 pole contacts		raction tool (10 pole) raction tool (32 pole)	PNo. 14945/SP PNo. 14944/SP
PNo 14944/SP	PNo 14945/SP					

Contact Carrier Removal Tool		Contact Carrier Removal Tool
	 For removal of all contact carriers 	Contact carrier removal tool PNo. 15065/SP (all poles)
PNo 15065/SP		

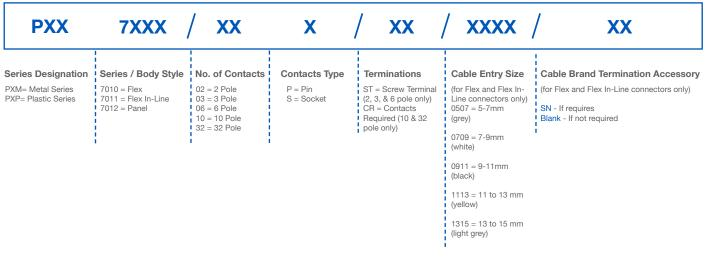


Accessories









Examples

 $\mathsf{PXM7010/10/P/CR/0911/SN}{=}$ Flex cable connector, 10 pole, pin contacts with 9 to 11mm cable glands and braid termination accessory

PXM7012/03/S/ST= Front panel mounting connector, 3 pole, socket with screw termination

Specifications



Electrical:

No Poles:	2	3	6	10	32
Current Rating:					
CCC, UL and VDE	25A	25A	10A	10A	ЗA
cUL (pending)	25A	25A	8A	6A	2A
Voltage Rating (ac/dc):					
CCC, VDE (pending)	600\	/ 600V	500V	277V	200V
UL, cUL (pending)	600\	/ 600V	600V	600V	600V
Contact Resistance:	<10r				
Insulation Resistance:	>106	MΩ @	500V d	dc	
AC Breakdown voltage:					
2 pole	>10k	κV			
3 pole	>8kV				
6 to 32 pole	>5k\	/			
Operating Temp. Range:	-40°	C to +	120°C		
Approvals (pending):					

 Approvals (pending):

 N
 UL (Pending)

 cNus
 cULus (Pending)

 ▲
 VDE (Pending)

 ●
 CCC (Pending)

UL1977 C22.2 No.182.3-M1987 (R2009) IEC 61984:2009 GB/T11918 and GB/T11919

Mechanical:	
Locking mechanism	Quarter turn, rapid locking
Sealing:	IP66 to EN60529:1992+A2:2013 IP68 to EN60529:1992+A2:2013 (10m depth for 2 weeks) IP69k to DIN 40050-9
Salt Mist (plastic):	EN60068-2-52 Test Kb Salt Mist (Cyclic) Marine Severity Level 1
Salt Mist (metal):	EN60068-2-11 Test Ka Salt Mist
Contact Accommodation: 2 & 3 pole screw terminals 6 pole screw 10 pole crimp / solder 32 pole crimp / solder	6.0mm ² max 1.00mm ² max 18 to 20AWG 22 to 26AWG
Cable Acceptance:	5-15mm dia.
Cable retention force (to BS EN61984):	
5 - 9mm dia cable 9 - 15mm dia cable	80N 100N
Terminations 2 Pole: 3 Pole: 6 Pole: 10 Pole: 32 Pole:	Screw Terminals Screw Terminals Screw Terminals Crimp / Solder Contacts Crimp / Solder Contacts
Tightening Torques: Gland Nut: Panel Nut:	TBA 1.7Nm (15lbf.in.)

Panel Nut Thread

Dimensions: Diameter: (over coupling ring) Diameter: (panel hole cut-out)

42mm 30mm

M30 x 2-6g

Current Carrying Capacity



The thermal properties of the materials used in the construction of a connector limit the current carrying capacity. There are a number of factors that determine the amount of current that can be handled: contact spacing, size of cable, ambient temperature and the heat that is generated by the current passing through the connector.

The maximum current varies with different contact layouts, and because of these factors it is necessary to produce de-rating curves for each pole variant. This de-rating curve is specified in the standard IEC 60512 part 3. De-rating curves are plotted for each contact carrier combination with the current being carried simultaneously by all contacts. These graphs show the heat rise generated as the current is increased.

The red line indicates the direct correlation between current applied and the measured temperature rise within the connector. The dotted blue line shows rated current and the green line is derived by applying a factor of 0.8 to the original plot data to give a de-rating curve. The dashed blue line shows the rated current.

The shaded area under the 0.8 curve shows the permitted operating area, and allows safe current vs ambient temperature characteristics to be determined.

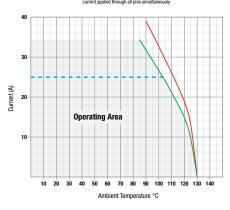
= tested operating limits

- ede-rated operating limits

--- = rated current

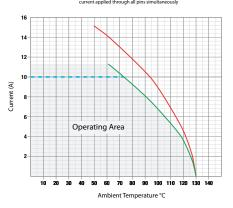
7000 Series Current vs. Temperature Characteristics





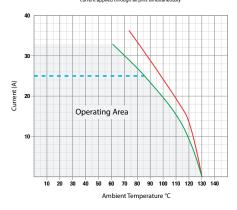
7000 Series Current vs. Temperature Characteristics

6 Pole, Plastic Body, Screw Terminal, 1.0mm wire



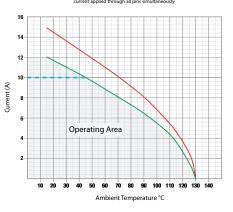
7000 Series Current vs. Temperature Characteristics

3 Pole, Plastic Body, Screw Terminal, 4.0mm² wire

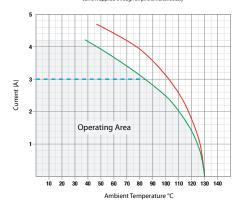


7000 Series Current vs. Temperature Characteristics

10 Pole, Plastic Body, Crimp Terminal, 18 AWG wire



7000 Series Current vs. Temperature Characteristics 32 Pole, Plastic Body, Crimp Terminal, 22 AWG wire



Mouser Electronics

Authorized Distributor

Click to View Pricing, Inventory, Delivery & Lifecycle Information:

Bulgin:

PXM7010/02P/ST/0507 PXM7010/06S/ST/0911/SN PXM7010/32P/CR/0911/SN PXM7011/10S/CR/0507 PXM7012/06S/ST PXM7010/10P/CR/0709/SN PXM7010/10P/CR/0507 PXM7010/02S/ST/0709 PXM7012/03P/ST PXM7011/32P/CR/1315/SN PXM7011/02P/ST/1113 PXM7011/02S/ST/1315/SN PXM7010/06P/ST/0911 PXM7010/06S/ST/0911 PXM7010/06P/ST/1113/SN PXM7011/32S/CR/0911 PXM7011/10P/CR/1315/SN PXM7010/06P/ST/0507/SN PXM7011/06P/ST/0507/SN PXM7011/03S/ST/1315 PXM7011/02P/ST/0911 PXM7010/03P/ST/1113 PXM7081 PXM7010/03P/ST/0709 PXM7011/06P/ST/1113/SN PXM7010/32S/CR/0911 PXM7010/10P/CR/0507/SN PXM7011/06S/ST/0507 PXM7010/32P/CR/0507 PXM7011/32S/CR/1315/SN PXM7010/10P/CR/0911 PXM7083 PXM7011/03P/ST/0507 PXM7011/32P/CR/1315 PXM7011/03P/ST/1315 PXM7010/02P/ST/0911/SN PXM7011/32P/CR/0709 PXM7010/06S/ST/0507 PXM7010/03P/ST/0507 PXM7010/32P/CR/0709/SN PXM7010/02S/ST/1315 PXM7010/02P/ST/1113 PXM7010/02P/ST/0507/SN PXM7012/03S/ST PXM7010/10S/CR/1113 PXM7011/02S/ST/0709/SN PXM7011/06S/ST/1315 PXM7010/03S/ST/0911/SN PXM7010/03P/ST/1113/SN PXM7011/03S/ST/1113/SN PXM7011/03P/ST/1113/SN PXM7010/10S/CR/0507 PXM7012/02P/ST PXM7010/06P/ST/1315 PXM7011/10S/CR/1113/SN PXM7011/32P/CR/0507/SN PXM7012/10S/CR PXM7010/02P/ST/1113/SN PXM7010/03P/ST/1315/SN PXM7010/02P/ST/1315 PXM7011/03P/ST/0911 PXM7010/10P/CR/0709 PXM7010/10S/CR/0911 PXM7011/32P/CR/1113 PXM7010/06P/ST/0709 PXM7010/03P/ST/0507/SN PXM7010/03P/ST/0911/SN PXM7010/03S/ST/0709 PXM7010/03S/ST/1315/SN PXM7010/32P/CR/1113/SN PXM7010/10S/CR/1113/SN PXM7010/32S/CR/1113 PXM7011/03P/ST/0709/SN PXM7011/03P/ST/1113 PXM7011/06P/ST/1113 PXM7011/06S/ST/0709 PXM7011/10S/CR/0911/SN PXM7010/02P/ST/0911 PXM7011/10S/CR/0911 PXM7011/06P/ST/0911/SN PXM7011/03P/ST/0911/SN PXM7011/32P/CR/0911/SN PXM7010/32S/CR/0709 PXM7011/06S/ST/1315/SN PXM7012/06P/ST PXM7010/03S/ST/0507/SN PXM7010/02S/ST/1113/SN PXM7011/03P/ST/0709 PXM7011/02S/ST/1113/SN PXM7010/03P/ST/0911 PXM7010/32P/CR/1315 PXM7010/10P/CR/1113/SN PXM7011/03S/ST/0507/SN PXM7010/02S/ST/1315/SN PXM7011/10P/CR/0911 PXM7010/03S/ST/0507 PXM7010/10S/CR/0709/SN PXM7011/10P/CR/1113/SN PXM7010/06P/ST/0911/SN PXM7011/10P/CR/0507/SN