

Inductors for power circuits
Multilayer ferrite
MLP series









MLP2012 type













FEATURES

- A low-loss magnetic material is used so that a low-loss inductor for the power supply circuit can be achieved.
- O In addition to the inductance value, product types with various features are available so that they can be compatible with different usages.

H type: this product uses a low-loss material and has low DC resistance.

* Optimal for when heavy load power efficiency is important.

V type: as with the H type, this product with a low-loss magnetic material and that has good DC superimposition type characteristics.

* Optimal for when light load power efficiency is important.

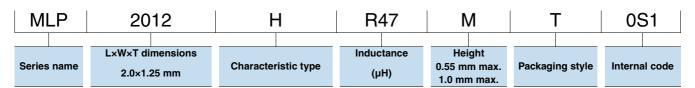
S type: STD product lineup that includes a wide L value and various sizes.

Operating temperature range: -40 to +125°C (including self-temperature rise)

APPLICATION

- O Smart phones, tablet terminals, digital cameras, video cameras, HDDs, power supply modules, etc.
- O Application guides: Smart phones/tablets

■ PART NUMBER CONSTRUCTION




CHARACTERISTICS SPECIFICATION TABLE

Туре		Thickness	L		Measuring frequency	DC resistance	Rated current*	Part No.
		T						
		(mm)max.	(µH)	Tolerance	(MHz)	(Ω)±30%	(mA)max.	
		1.0	0.47	±20%	2	0.07	1300	MLP2012HR47MT0S1
		1.0	0.54	±20%	2	0.065	1300	MLP2012HR54MT0S1
Low re	Low resistance	1.0	1.0	±20%	2	0.12	1100	MLP2012H1R0MT0S1
		1.0	1.5	±20%	2	0.12	1100	MLP2012H1R5MT0S1
		1.0	2.2	±20%	2	0.15	1000	MLP2012H2R2MT0S1
Low core loss	_	0.55	1.0	±20%	2	0.26	700	MLP2012V1R0TT0S1
Emphasized DC bias characteristics	Emphasized	1.0	0.47	±20%	2	0.11	1100	MLP2012VR47MT0S1
		1.0	1.0	±20%	2	0.20	900	MLP2012V1R0MT0S1
		1.0	1.5	±20%	2	0.23	800	MLP2012V1R5MT0S1
	1.0	2.2	±20%	2	0.28	700	MLP2012V2R2MT0S1	
		1.0	4.7	±20%	2	0.40	600	MLP2012V4R7MT0S1

^{*} Rated current: current assumed when temperature has risen to 40°C max.

Measurement item	Product No.	Manufacturer
L	4294A+16034G	Keysight Technologies
DC resistance	Type-7561	Yokogawa

^{*} Equivalent measurement equipment may be used.







MLP2012 type

CHARACTERISTICS SPECIFICATION TABLE

Туре	Thickness	L		Measuring frequency	DC resistance	Rated current*	Part No.
	T						
	(mm)max.	(µH)	Tolerance	(MHz)	(Ω)±30%	(mA)max.	
	0.55	0.47	±20%	2	0.13	1200	MLP2012SR47TT0S1
	0.55	0.82	±20%	2	0.13	1200	MLP2012SR82TT0S1
	0.55	1.0	±20%	2	0.23	800	MLP2012S1R0TT0S1
	0.55	1.5	±20%	2	0.27	700	MLP2012S1R5TT0S1
	0.55	2.2	±20%	2	0.33	600	MLP2012S2R2TT0S1
STD product	1.0	0.47	±20%	2	0.09	1200	MLP2012SR47MT0S1
	1.0	1.0	±20%	2	0.16	1000	MLP2012S1R0MT0S1
	1.0	1.5	±20%	2	0.16	1000	MLP2012S1R5MT0S1
	1.0	2.2	±20%	2	0.23	800	MLP2012S2R2MT0S1
	1.0	3.3	±20%	2	0.19	900	MLP2012S3R3MT0S1
	1.0	4.7	±20%	2	0.26	700	MLP2012S4R7MT0S1

^{*} Rated current: current assumed when temperature has risen to 40°C max.

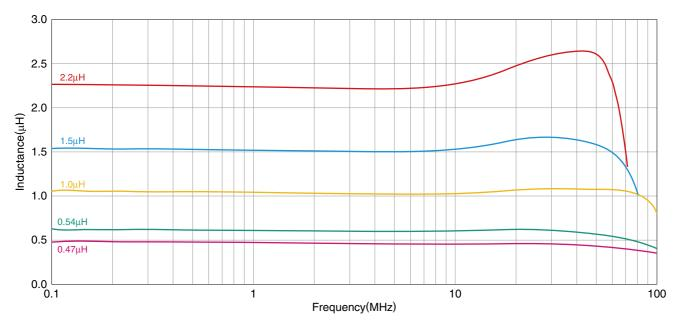
Measurement item	Product No.	Manufacturer
L	4294A+16034G	Keysight Technologies
DC resistance	Type-7561	Yokogawa

^{*} Equivalent measurement equipment may be used.



MLP2012 type (H characteristic product, T dimension of the product 1.0mm max.)

L FREQUENCY CHARACTERISTICS

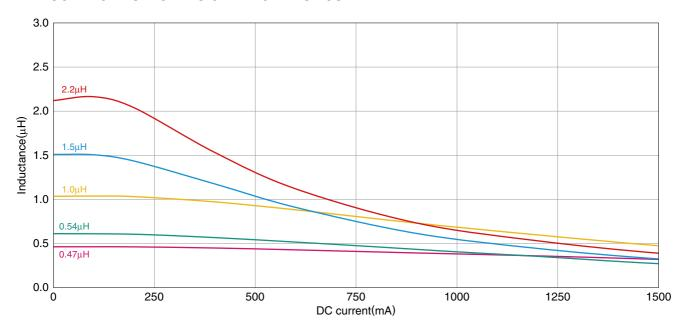


Measurement equipment

Product No.	Manufacturer
4294A+16034G	Keysight Technologies

^{*} Equivalent measurement equipment may be used.

■INDUCTANCE VS. DC BIAS CHARACTERISTICS



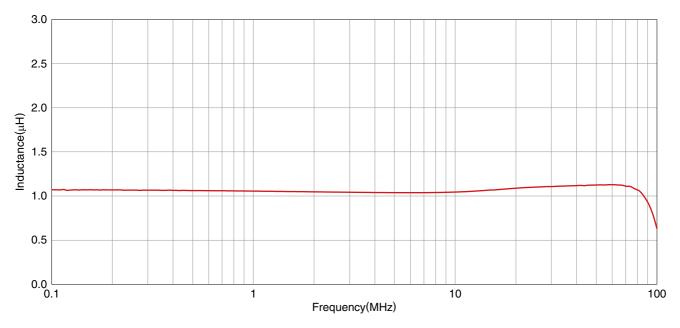
Product No.	Manufacturer
4285A+42841A+42842C+42851-61100	Keysight Technologies

^{*} Equivalent measurement equipment may be used.



MLP2012 type (V characteristic product, T dimension of the product 0.55mm max.)

L FREQUENCY CHARACTERISTICS

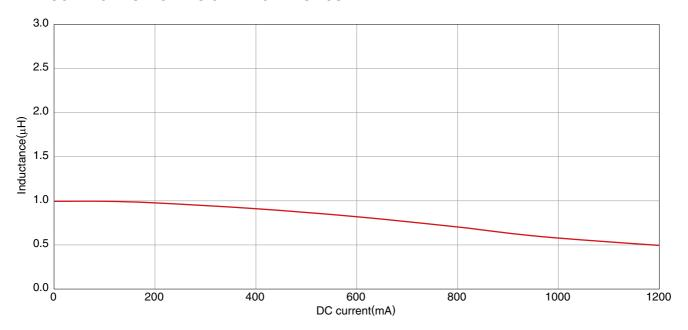


Measurement equipment

Product No.	Manufacturer
4294A+16034G	Keysight Technologies

^{*} Equivalent measurement equipment may be used.

■INDUCTANCE VS. DC BIAS CHARACTERISTICS



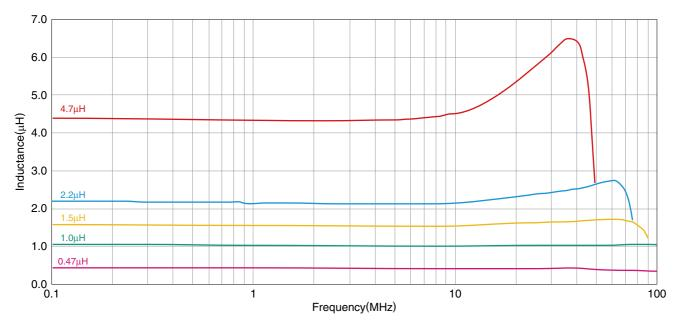
Product No.	Manufacturer
4285A+42841A+42842C+42851-61100	Keysight Technologies

^{*} Equivalent measurement equipment may be used.



MLP2012 type (V characteristic product, T dimension of the product 1.0mm max.)

L FREQUENCY CHARACTERISTICS

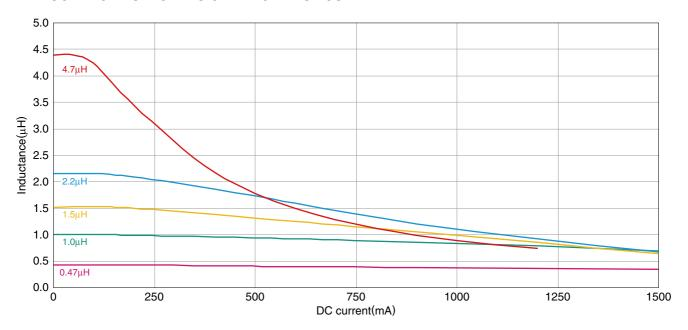


Measurement equipment

Product No.	Manufacturer
4294A+16034G	Keysight Technologies

^{*} Equivalent measurement equipment may be used.

■INDUCTANCE VS. DC BIAS CHARACTERISTICS



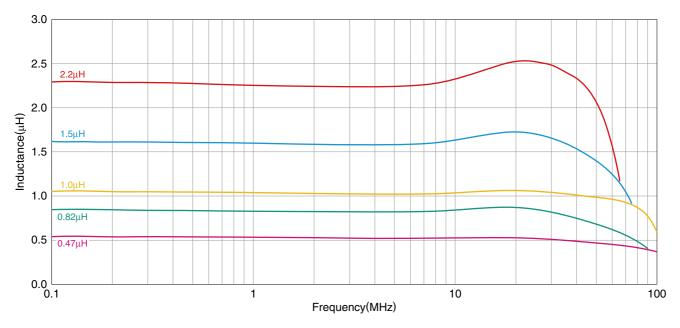
Product No.	Manufacturer
4285A+42841A+42842C+42851-61100	Keysight Technologies

^{*} Equivalent measurement equipment may be used.



MLP2012 type (S characteristic product, T dimension of the product 0.55mm max.)

L FREQUENCY CHARACTERISTICS

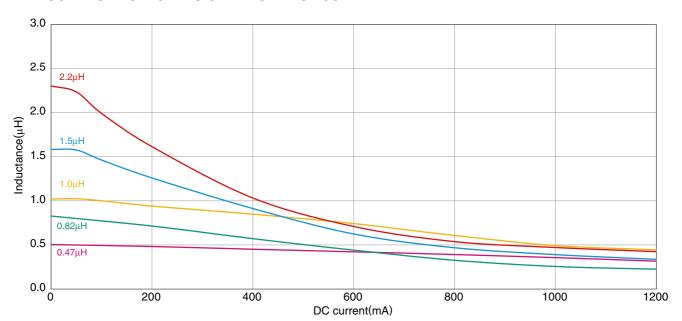


Measurement equipment

Product No.	Manufacturer
4294A+16034G	Keysight Technologies

^{*} Equivalent measurement equipment may be used.

■INDUCTANCE VS. DC BIAS CHARACTERISTICS



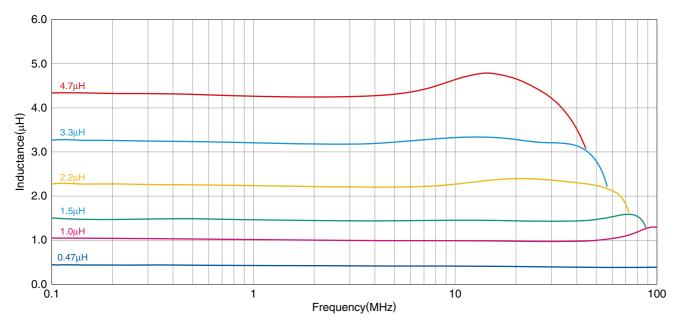
Product No.	Manufacturer
4285A+42841A+42842C+42851-61100	Keysight Technologies

^{*} Equivalent measurement equipment may be used.



MLP2012 type (S characteristic product, T dimension of the product 1.0mm max.)

L FREQUENCY CHARACTERISTICS

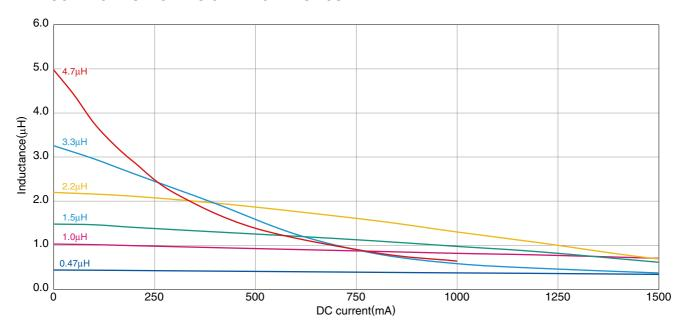


Measurement equipment

Product No.	Manufacturer
4294A+16034G	Keysight Technologies

^{*} Equivalent measurement equipment may be used.

■INDUCTANCE VS. DC BIAS CHARACTERISTICS



Product No.	Manufacturer
4285A+42841A+42842C+42851-61100	Keysight Technologies

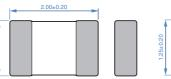
^{*} Equivalent measurement equipment may be used.



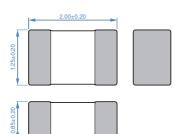
MLP2012 type

SHAPE & DIMENSIONS

t=0.55mm



0.50±0.30

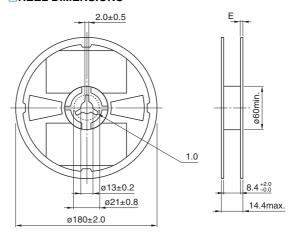


t=1.0mm

Dimensions in mm

■ PACKAGING STYLE

REEL DIMENSIONS



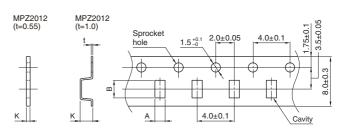
Dimensions in mm

■ RECOMMENDED LAND PATTERN



Dimensions in mm

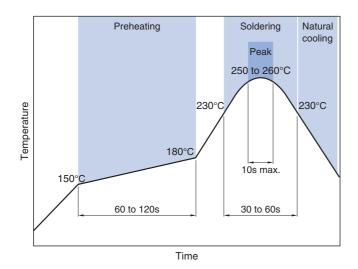
TAPE DIMENSIONS



Dimensions in mm

Ту	ре	Α	В	K
MLP2012	t=0.55	1.5±0.2	2.3±0.2	0.8 max.
	t=1.0	1.5±0.2	2.3±0.2	1.1 max.

■ RECOMMENDED REFLOW PROFILE



160min.	Taping	200min.	
	\\		
0 0 0		0 0 0	
Drawing dir	ection		300min.

Dimensions in mm

□PACKAGE QUANTITY

Package quantity	4000 pcs/reel

■TEMPERATURE RANGE, INDIVIDUAL WEIGHT

Туре	Operating temperature range*	Storage temperature range**	Individual weight
t=0.55mm	-40 to +125 °C	-40 to +85 °C	7 mg
t=1.0mm	–40 to +125 °C	−40 to +85 °C	10 mg

^{*} Operating temperature range includes self-temperature rise.

^{**} The storage temperature range is for after the assembly.



REMINDERS FOR USING THESE PRODUCTS

Before using these products, be sure to request the delivery specifications.

SAFETY REMINDERS

Please pay sufficient attention to the warnings for safe designing when using this products.

REMINDERS The storage period is less than 12 months. Be sure to follow the storage conditions (temperature: 5 to 40°C, humidity: 10 to 75% RH or less). If the storage period elapses, the soldering of the terminal electrodes may deteriorate. On not use or store in locations where there are conditions such as gas corrosion (salt, acid, alkali, etc.). Before soldering, be sure to preheat components. The preheating temperature should be set so that the temperature difference between the solder temperature and chip temperature does not exceed 150°C. Soldering corrections after mounting should be within the range of the conditions determined in the specifications. If overheated, a short circuit, performance deterioration, or lifespan shortening may occur. When embedding a printed circuit board where a chip is mounted to a set, be sure that residual stress is not given to the chip due to the overall distortion of the printed circuit board and partial distortion such as at screw tightening portions. O Self heating (temperature increase) occurs when the power is turned ON, so the tolerance should be sufficient for the set thermal design. Carefully lay out the coil for the circuit board design of the non-magnetic shield type. A malfunction may occur due to magnetic interference. Use a wrist band to discharge static electricity in your body through the grounding wire. On not expose the products to magnets or magnetic fields. O Do not use for a purpose outside of the contents regulated in the delivery specifications. The products listed on this catalog are intended for use in general electronic equipment (AV equipment, telecommunications equipment, home appliances, amusement equipment, computer equipment, personal equipment, office equipment, measurement equipment, industrial robots) under a normal operation and use condition. The products are not designed or warranted to meet the requirements of the applications listed below, whose performance and/or quality require a more stringent level of safety or reliability, or whose failure, malfunction or trouble could cause serious damage to society,

- (1) Aerospace/aviation equipment
- (2) Transportation equipment (cars, electric trains, ships, etc.)
- (3) Medical equipment

person or property.

(4) Power-generation control equipment

set forth in the each catalog, please contact us.

- (5) Atomic energy-related equipment
- (6) Seabed equipment
- (7) Transportation control equipment

- (8) Public information-processing equipment
- (9) Military equipment
- (10) Electric heating apparatus, burning equipment
- (11) Disaster prevention/crime prevention equipment
- (12) Safety equipment
- (13) Other applications that are not considered general-purpose applications

When designing your equipment even for general-purpose applications, you are kindly requested to take into consideration securing protection circuit/device or providing backup circuits in your equipment.

If you intend to use the products in the applications listed below or if you have special requirements exceeding the range or conditions

Mouser Electronics

Authorized Distributor

Click to View Pricing, Inventory, Delivery & Lifecycle Information:

TDK:

 MLP2012S1R0T
 MLP2012S1R5T
 MLP2012S2R2T
 MLP2012SR47M
 MLP2012S1R0M
 MLP2012S1R0M
 MLP2012S1R5M

 MLP2012S2R2M
 MLP2012S3R3M
 MLP2012S4R7M
 MLP2012SR47T
 MLP2012SR82T
 MLP2012VR47M

 MLP2012V1R0M
 MLP2012HR47MT
 MLP2012V1R0TT
 MLP2012V4R7MT
 MLP2012H1R5MT
 MLP2012H1R5MT

 MLP2012S1R0MT0S1
 MLP2012S2R2MT0S1
 MLP2012S4R7MT0S1
 MLP2012S3R3MT0S1
 MLP2012SR47MT

 MLP2012S1R5MT0S1
 MLP2012V1R0T
 MLP2012V1R5MT0S1
 MLP2012H1R5MT0S1
 MLP2012HR54MT0S1

 MLP2012SR47MT0S1
 MLP2012V4R7MT0S1
 MLP2012V2R2MT0S1
 MLP2012V2R2MT0S1
 MLP2012V1R0MT0S1

 MLP2012S1R0TT0S1
 MLP2012HR47MT0S1
 MLP2012H1R0MT0S1
 MLP2012H2R2MT0S1
 MLP2012SR82TT0S1

 MLP2012SR47TT0S1
 MLP2012V1R0TT0S1
 MLP2012S1R5TT0S1
 MLP2012S2R2TT0S1