NOTES:

- © REPRESENTS A CRITICAL DIMENSION. 2. MINIMUM PUSHOUT FORCE: .5 LB.
- (C) 3. COPLANARITY: .004[0.10] = POS 05 THRU 26 .006[0.15] = POS 27 THRU 50
 - 4. TUBE ALL POSITIONS. PARTS TO BE TUBED WITH NOTCH GOING WITH ARROW.
 - 5. PINS CAN BE ORIENTED IN ANY DIRECTION; BOTH ROWS MUST FACE SAME WAY.
 - 6. SEE NOTCH FOR PROPER ORIENTATION. 7. MAXIMUM PIN HEIGHT VARIATION: .003[0.08]
 - 8. DUE TO HIGH AMOUNT OF INSERTION FÖRCÉ NEEDED, THE -LC OPTION IS NOT COMPATIBLE WITH AUTO PLACEMENT. SAMTEC RECOMMENDS MANUAL PLACEMENT FOR ALL ASSEMBLIES WITH THE -LC OPTION.
 - 9. MEASUREMENT TO BE TAKEN AT BEND. 10. -TR OPTION ORDERS INVOLVING PARTIAL REEL QUANTITIES MAY BE PACKAGED ACCORDING TO THE SAMTEC PACKAGING EFFICIENCY STANDARDS (SPES) FOUND ON WWW.SAMTEC.COM.
 - 11. -FR OPTIONS WILL BE SHIPPED AT THE MAX QUANTITY PER REEL. BASED ON OPTIONS SELECTED.

No OF POSITIONS

ALL POSITIONS AVAILABLE -02 THRU -50

SFC-1XX-XX-XX-D-XX

LEAD STYLE

- -T1: THROUGH HOLE (SEE FIG. 1, SHT. 1)
- -T2: SURFACE MOUNT (SEE FIG. 2, SHT. 2)

OPTIONS

(LEAVE BLANK FOR STANDARD AND USE SFM-XX-D)

-A: ALIGNMENT PIN (USE SFM-XX-D-A)

(SEE FIG 4, SHT 2) -LC: LOCKING CLIP (SEE FIG 6, SHT 3 & NOTE 8) (USE SFM-XX-D-LC)

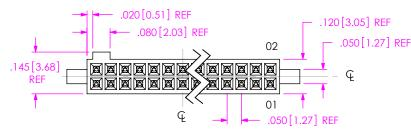
-TR: TAPE & REEL (SEE SHT 3) (SEE NOTE 10) -FR: FULL REEL QTY. TAPE & REEL (SEE NOTE 11)

-K: POLYIMIDE FILM PAD (.005[0.13] THICKNESS) (SEE FIG 3, SHT 2) (USE K-DOT-.157-.250-.005)

> **BODY SPECIFICATION** -D: DOUBLE ROW

PLATING SPECIFICATION

- -F: 3µ" FLASH SELECTIVE GOLD IN CONTACT AREA, MATTE TIN ON TAIL
- -L: 10µ" LIGHT SELECTIVE GOLD IN CONTACT AREA, MATTE TIN ON TAIL
- -FM: 3µ" FLASH SELECTIVE GOLD IN CONTACT AREA, MATTE TIN ON TAIL
- -LM: 10µ" LIGHT SELECTIVE GOLD IN CONTACT AREA, MATTE TIN ON TAIL



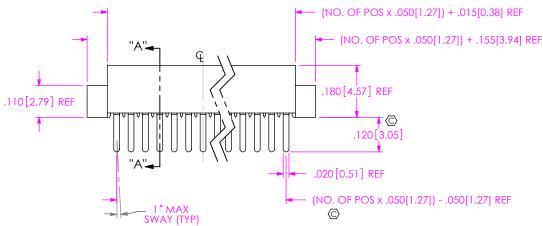
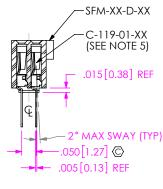


FIG 1 THROUGH HOLE/STRAIGHT MODIFIED



SECTION "A"-"A"

UNLESS OTHERWISE SPECIFIED. DIMENSIONS ARE IN INCHES. TOLERANCES ARE:

DECIMALS ANGLES .XX: ±.01 [.3] .XXX: ±.005 [.13]

.XXXX: ±.0020 [.051]

THIS DOCUMENT CONTAINS CONFIDENTIAL AND PROPRIETARY INFORMATION AND ALL DESIGN, MANUFACTURING, REPRODUCTION, USE, PATENT RIGHTS AND SALES RIGHTS ARE EXPRESSLY RESERVED BY SAMTEC, INC. THIS DOCUMENT SHALL NOT BE DISCLOSED, IN WHOLE OR PART, TO ANY UNAUTHORIZED PERSON OR ENTITY NOR REPRODUCED, TRANSFERRED OR INCORPORATED IN ANY
OTHER PROJECT IN ANY MANNER WITHOUT THE EXPRESS

DO NOT SCALE DRAWING SHEET SCALE: 3:1

INSULATOR: LCP, COLOR: BLACK CONTACT: PHOSPHOR BRONZE

520 PARK EAST BLVD, NEW ALBANY, IN 47150 PHONE: 812-944-6733 FAX: 812-948-5047 e-Mail info@SAMTEC.com code 55322

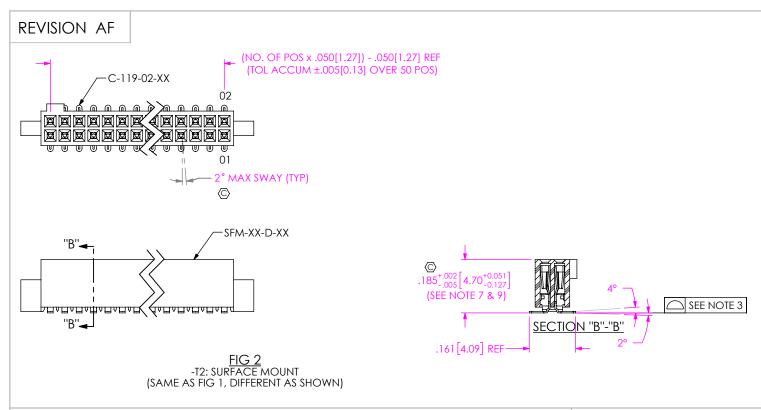
.050 x .050 SOCKET STRIP DOUBLE ROW ASSEMBLY

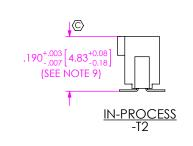
SFC-1XX-XX-XX-D-XX

BY: BRATCHER 5/25/01

SHEET 1 OF 3

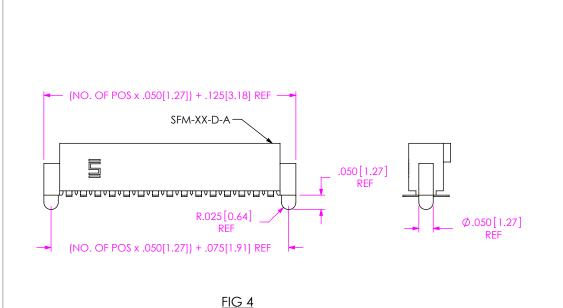
F:\DWG\MISC\MKTG\SFC-1XX-XX-D-XX-MKT.SLDDRW





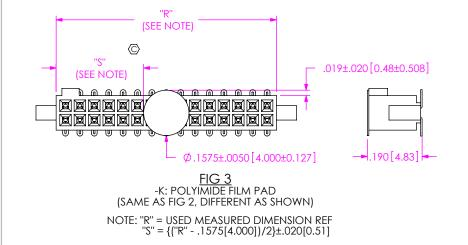
FOR HAND FILL ONLY

NOTE: DIMENSION APPLIES PRIOR TO RE-PRESS, SEE SECTION "B-B" FOR FINISHED DIMENSION



-A: ALIGNMENT PIN

(SAME AS FIG 2, DIFFERENT AS SHOWN)



THIS DOCUMENT CONTAINS CONFIDENTIAL AND PROPRIETARY INFORMATION AND ALL DESIGN, MANUFACTURING, REPRODUCTION, USE, PATENT RIGHTS AND SALES RIGHTS ARE EVERSELY RESERVED BY SMITCE, INC. THIS DOCUMENT SHALL NOT BE DISCLOSED, IN WHOLE OR PART, TO ANY MUNITIONIZED PERSON OR ENTITY YOUR REPRODUCED, TRANSFERRED OR INCORPORATED IN ANY OTHER PROJECT IN ANY ANY MANURE WITHOUT THE EXPRESS WRITTEN CONSENT OF SAMTEC, INC.

DO NOT SCALE DRAWING

SHEET SCALE: 3:1

PROPRIETARY NOTE

520 PARK EAST BLVD, NEW ALBANY, IN 47150 PHONE: 812-944-6733 FAX: 812-948-5047 e-Mail info@SAMTEC.com code 55322

DESCRIPTION:

.050 x .050 SOCKET STRIP DOUBLE ROW ASSEMBLY

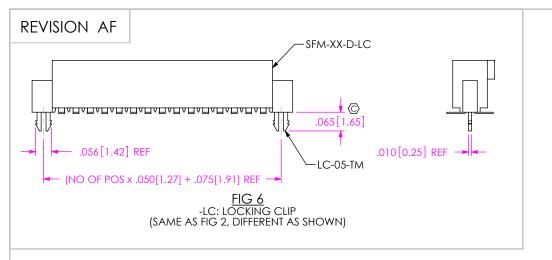
DWG NO

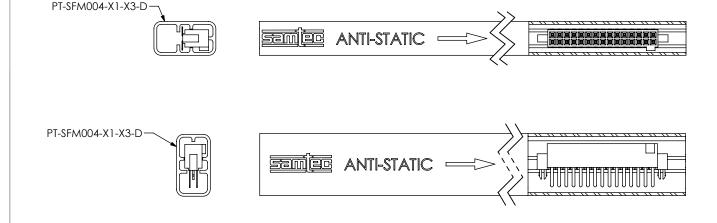
SFC-1XX-XX-XX-D-XX

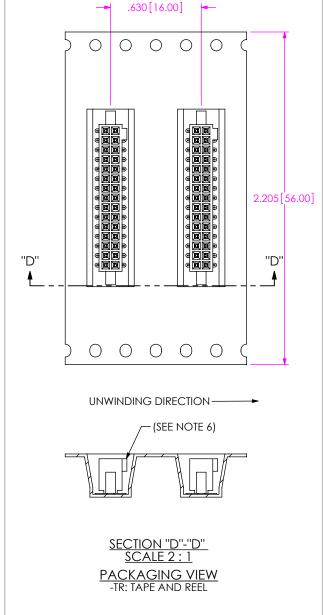
BY: BRATCHER 5/25/01

SHEET 2 OF 3

F:\DWG\MISC\MKTG\SFC-1XX-XX-D-XX-MKT.SLDDRW







LEAD STYLE	PACKAGING TUBE	PLUG
-105-T2-X-D, -105-T2-X-D-LC, -105-T2-D-A, -105-T2-D-K-LC	PT-1-24-14-09	TP-24-02
-T1-D, -T1-D-LC, -T1-D-A, -T1-D-K	PT-SFM004-X1-X3-D	TP-24-02
-T2-D, -T2-D-K, -T2-D-LC, -T2-D-A, -T2-D-K-A, -T2-D-LC-K	PT-SFM004-X1-X3-D	TP-24-02
-102-T1-D, -102-T1-D-LC, -102-T1-D-A, -102-T1-D-K	PT-1-24-15-09	TP-24-02

*FOR MACHINE LOADING OF TUBES FOR PARTS W/O PADS USE PT-1-24-14-09, TP-24-02

5 POS -T1 LEAD STYLE MAY BE TUBED USING PT-1-24-15-09, TP-24-02

OTHER PROJECT IN ANY MANNER WITHOUT THE EXPRESS WRITTEN CONSENT OF SAMTEC, INC.

DO NOT SCALE DRAWING

REPRODUCED, TRANSFERRED OR INCORPORATED IN ANY

SHEET SCALE: 3:1



520 PARK EAST BLVD, NEW ALBANY, IN 47150 PHONE: 812-944-6733 FAX: 812-948-5047 e-Mail info@SAMTEC.com code 55322

DESCRIPTION:

.050 x .050 SOCKET STRIP DOUBLE ROW ASSEMBLY

G. NO. SFC-1XX-XX-XX-D-XX

BY: BRATCHER 5/25/01 SI

SHEET 3 OF 3