Voltage selector switch, 3 stages, step switch, panel mounting



See below:

#### **Approvals and Compliances**

Description - Voltage Selector, 3 stages

- Step switch

- Solder terminals

References
------------

Alternative: version for PCB mounting SWM2 (Print)

10	chn	ıcal	Data
16		ıvaı	vala

Ratings	IEC: 6.3 A / 250 VAC; 50 Hz			
	UL: 10 A / 250 VAC; 60 Hz			
	CSA: 10 A / 250 VAC; 60 Hz			
Mounting	Panel mount from front side			
Attachment	Screw-on mounting			
Terminal	Solder			
Number of Stages	3			
Lifetime	300 operating cycles (without load)			
Degree of Protection	IP40			
Protection Class	Suitable for appliances with protection			
	class II acc. to IEC 61140			
Allowable Operation Tempe-	-40 °C to 85 °C			
rature				
Climatic Category	25/85/21 acc. to IEC 60068-1			
Material: Socket	Thermoplastic, black, UL 94V-0			
Weight	6.5 g			

Solderability	350 °C / 2 sec acc. to IEC 60068-2-20, Test Ta, method 2			
Resistance to Soldering Heat	350°C / 10 sec acc. to IEC 60068-2-20, Test Tb, method 2			
Insulation Resistance	> 10'000MΩ (500VDC; 1min)			
Contact Resistance	$<$ 10 m $\Omega$ at 20 mV			
Dielectric Strength	> 2kVAC between L-N > 4kVAC between L/N-PE (1min; 50Hz)			
Clearance and Creepage Di-	> 3mm			
stance	> 8mm between L/N-PE			
Resistance to Vibration	acc. to IEC 60068-2-6, test Fc			
Panel Thickness S	max 8mm			

#### **Approvals and Compliances**

Detailed information on product approvals, code requirements, usage instructions and detailed test conditions can be looked up in Details about Approvals

SCHURTER products are designed for use in industrial environments. They have approvals from independent testing bodies according to national and international standards. Products with specific characteristics and requirements such as required in the automotive sector according to IATF 16949, medical technology according to ISO 13485 or in the aerospace industry can be offered exclusively with customer-specific, individual agreements by SCHURTER.

#### **Approvals**

The approval mark is used by the testing authorities to certify compliance with the safety requirements placed on electronic products. Approval Reference Type: SWM

Approval Logo	Certificates	Certification Body	Description
10	VDE Approvals	VDE	Certificate Number:
c <b>FL</b> °us	UL Approvals	UL	UL File Number: E72661

#### **Product standards**

Product standards that are referenced

Organization Design Standard Description

(JI)

Designed according to

UL 508

Industrial control equipment



Designed according to

CSA C22.2 no. 55

Fuseholder general requirements

#### Application standards

Application standards where the product can be used

Organization Design Standard Description

Designed for applications acc.

IEC/UL 60950

IEC 60335-1

IEC 60950-1 includes the basic requirements for the safety of information technology equipment.

Safety of electrical appliances for household and similar purposes. Meets the requirements for appliances in unattended use. This includes the enhanced requirements of glow wire tests acc. to IEC 60695-2-11 or -12 & -13.

### Compliances

The product complies with following Guide Lines

Identification Details Initiator Description

CE declaration of conformity SCHURTER AG

Designed for applications acc.

URTER AG The CE marking declares that the product complies with the applicable requirements laid down in the harmonisation of Community legislation on

its affixing in accordance with EU Regulation 765/2008.

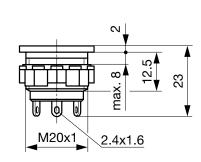
REACH SCHURTER AG

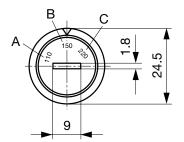
On 1 June 2007, Regulation (EC) No 1907/2006 on the Registration, Evaluation, Authorization and Restriction of Chemicals 1 (abbreviated as "REACH") entered into force.

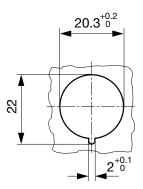
Dimension [mm]

23 mm

#### Panel mounting hole







## **Diagrams**

$$1 = C$$
0
$$5 \bigcirc \longrightarrow \bigcirc \bigcirc 2 = B$$
0
$$3 = A$$

#### **All Variants**

	Letterings	s Order Number			
Α	В	С			
110	150	220	0033.4001		
110	220	240	0033.4002		
220	240		0033.4003		
200	220	240	0033.4004		
220	240	250	0033.4006		
100	115	230	0033.4008		
220	230	240	0033.4011		
			0033.4014		
115	220	240	0033.4019		
220 V	230 V	240 V	0033.4028		
4	8	16	0033.4032		
100	110	230	0033.4040		
115	0	230	0033.4044		
230	240	250	0033.4049		
115 V	230 V	240 V	0033.4055		
1	2	3	0033.4056		
100	120	230-240	0033.4057		
110		230	0033.4062		

Most Popular.

Availability for all products can be searched real-time:https://www.schurter.com/en/Stock-Check/Stock-Check-SCHURTER

**Packaging Unit** 50 Pcs

# **Mouser Electronics**

**Authorized Distributor** 

Click to View Pricing, Inventory, Delivery & Lifecycle Information:

## Schurter:

0033.4001	0033.4002	0033.4003	0033.4004	0033.4005	0033.4006	0033.4007	0033.4008	0033.4011	0033.4013
0033.4014	0033.4016	0033.4022	0033.4026	0033.4029	0033.4032	0033.4037	0033.4057	0033.401	0033.4028
0033.4010	0033.4056								