



Features/Benefits

- 3 AMPS to 10 AMPS
- Quick connect terminals
- Double pole in miniature size
- Recessed bracket available prevents accidental actuation
- RoHS compliant

Typical Applications

- Computers
- Appliances
- Electric tools

UL 61058-1 c **%** us





Specifications

CONTACT RATING:

DM21, DM22:

GP (general purpose)

3 AMPS 125 VAC 50/60 Hz T85 10,000 cycles

2 AMPS 250 VAC 50/60 Hz T85 10,000 cycles

R (resistive)

3 AMPS 30 VDC T85 10,000 cycles

DM61, DM62:

GP (general purpose)

10 AMPS 125 VAC 50/60 Hz T85 10,000 cycles

5 AMPS 250 VAC 50/60 Hz T85 10,000 cycles

10 AMPS 30 VDC T85 10,000 cycles

ELECTRICAL LIFE: 10,000 make-and-break cycles at full load.

INSULATION RESISTANCE: $10^9 \Omega$ min.

DIELECTRIC STRENGTH: 1,000 Vrms min. @ sea level.

OPERATING TEMPERATURE: -20°C to +65°C

Materials

HOUSING & ACTUATOR: 6/6 nylon (UL94V-2), black.

MOVABLE CONTACTS: DM2X Models: Copper, silver plated. DM6X Models: Coin silver, silver plated.

STATIONARY CONTACTS & TERMINALS: Copper or brass, silver plated.

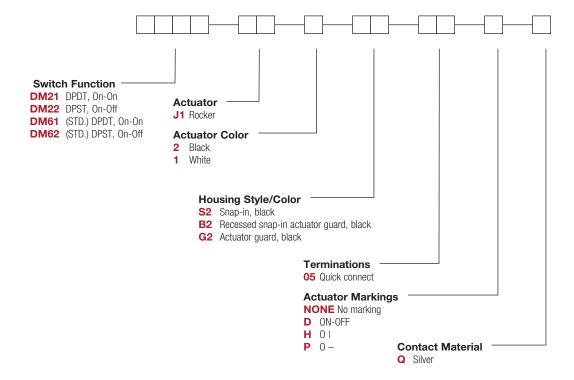
CONTACT SPRING: Music wire or stainless steel.

NOTE: Any models supplied with Q contact material are RoHS compliant.

NOTE: Specifications and materials listed above are for standard switches. For information on specific and custom switches, consult Customer Service Center.

Build-A-Switch

To order, simply select desired option from each category and place in the appropriate box. Available options are shown and described on pages G-66 and G-68. For additional options not shown in catalog, consult Customer Service Center.

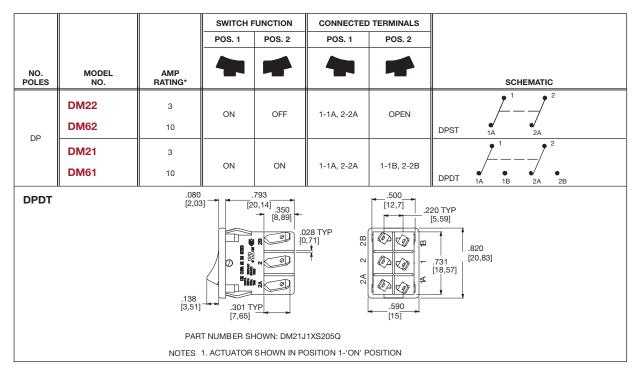




Dimensions are shown: Inches (mm) Specifications and dimensions subject to change

Miniature 2 Pole Power Rocker Switches

SWITCH FUNCTION



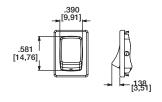
RATINGS: See page G-65 for complete ratings.



UL 61058-1 tested to 30C temperature rise @ 6,000 cycles.

ACTUATOR

J1 ROCKER

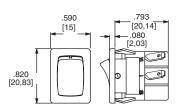


OPTION CODE	ACTUATOR COLOR			
2	BLACK			
1	WHITE			

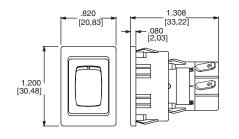
NOTE: Actuator finish: matte. Other colors available, consult Customer Service Center.

HOUSING STYLE/COLOR ----

\$2 SNAP-IN, BLACK



NOTE: Housing finish: matte. Other colors available, consult Customer Service Center. **B2** RECESSED SNAP-IN ACTUATOR GUARD, BLACK



Third Angle Projection

Dimensions are shown: Inches (mm)

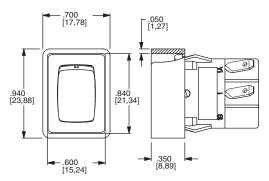


Specifications and dimensions subject to change

DM Series Miniature 2 Pole Power Rocker Switches

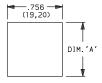
HOUSING STYLE/COLOR

G2 ACTUATOR GUARD, BLACK



PANEL MOUNTING





'S2' & 'G2' housing styles

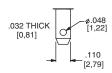
'B2' housing style

NOTE: Blank insert available for SP models only, see page H-76.

PANEL THICKNESS	DIM 'A' 'S2' & 'G2' HOUSING STYLES	DIM 'A' 'G2' OPTION SP MODELS ONLY	DIM 'A' 'B2' HOUSING STYLES
.030–.049	.756	0.764	1.068
(0,76) (1,24)	(19,20)	(19,41)	(27,13)
.049079	.764	0.780	1.076
(1,24) (2,01)	(19,41)	(19,81)	(27,33)
.079118	.780	n/a	1.092
(2,01) (3,00)	(19,81)		(27,74)

TERMINATIONS

05 QUICK CONNECT



ACTUATOR MARKINGS

NONE NO MARKING

















NOTE: Orientation of actuator markings and terminals.

'D & P' marking options: marking color white, standard for all actuator colors except white actuators. Black marking color standard for white actuators. Consult Customer Service Center for other available marking colors.

CONTACT MATERIAL


OPTION CODE	CONTACT AND TERMINAL MATERIAL	RATINGS				
Q	SILVER 1,2	DM21, DM22:	GP (general purpose)	3 AMPS 125 VAC 50/60 Hz T85 10,000 cycles		
Q	OIEVEIT *			2 AMPS 250 VAC 50/60 Hz T85 10,000 cycles		
			R (resistive)	3 AMPS 30 VDC T85 10,000 cycles		
		DM61, DM62:	GP (general purpose)	10 AMPS 125 VAC 50/60 Hz T85 10,000 cycles		
				5 AMPS 250 VAC 50/60 Hz T85 10,000 cycles		
			R (resistive)	10 AMPS 30 VDC T85 10,000 cycles		

^{*} Note: See Technical Data section of this catalog for RoHS compliant and compatible definitions and specifications.

 $^2\ \mbox{STATIONARY}$ CONTACTS & TERMINALS: Copper or brass, silver plated.

NOTE: Any models supplied with Q contact material are RoHS compliant.





Dimensions are shown: Inches (mm)



2 aug 16

Specifications and dimensions subject to change

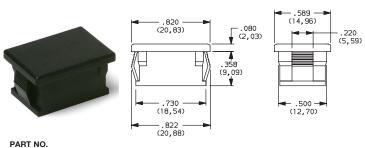
¹ MOVABLE CONTACT: DM2X Models: Copper, silver plated. DM6X Models: Coin silver, silver plated.

DM Series

Miniature 2 Pole Power Rocker Switches

AVAILABLE HARDWARE

Insert



Recessed Actuator Guard



057190200

Material: Nylon 6/6

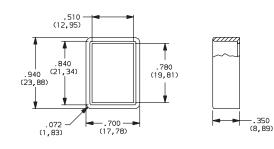
Finish: Matte

PART NO.

599D02000

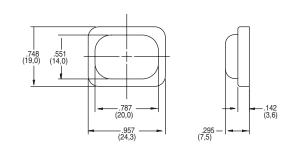
Material: 6/6 Nylon Finish: Matte

Actuator Guard



PART NO.

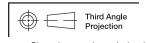
216C00000 IP65 SPLASH PROOF RUBBER BOOT

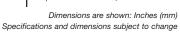


PART NO.

104C22000

Material: PBT thermoplastic Finish: Matte











Features/Benefits

- 3 AMPS to 10 AMPS
- Illuminated LED
- Positive detent
- RoHS compliant

Typical Applications

- Instrumentation
- Industrial
- Office machines

CPL US UL 61058-1

Specifications

CONTACT RATING:

DM14 and DM24 Models:

GP (general purpose)

3 AMPS @ 125 V AC; 2 AMPS @ 250 V AC.

R (resistive)

3 AMPS 30 VDC 10,000 cycles

DM54 and DM64 Models:

GP (general purpose)

10 AMPS @ 125 V AC; 5 AMPS @ 250 V AC (UL).

R (resistive)

10 AMPS 30 VDC 10,000 cycles

ELECTRICAL LIFE: 10,000 make-and-break cycles at full load.

INSULATION RESISTANCE: $10^9 \Omega$ min.

DIELECTRIC STRENGTH: 1,000 Vrms min. @ sea level.

Materials

HOUSING: 6/6 nylon (UL94V-2), black. ACTUATOR: 6/6 nylon (UL94V-2), black.

MOVABLE CONTACTS: DM14 and DM24 Models: Copper, silver plated. DM54 and DM64 Models: Coin silver, silver plated.

STATIONARY CONTACTS & TERMINALS: Copper or brass,

silver plated.

LED TERMINALS: Brass, unplated.

CONTACT SPRING: Music wire or stainless steel.

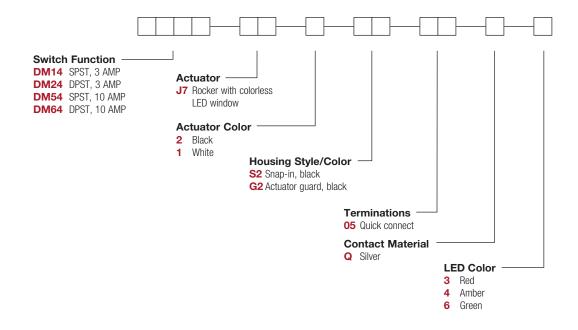
OPERATING TEMPERATURE: -20°C to +65°C

NOTE: Any models supplied with Q contact material are RoHS compliant.

NOTE: Specification and materials listed above are for standard switches. For information on specific and custom switches, consult Customer Service Center.

Build-A-Switch

To order, simply select desired option from each category and place in the appropriate box. Available options are shown and described on pages G-70 and G-72. For additional options not shown in catalog, consult Customer Service Center.



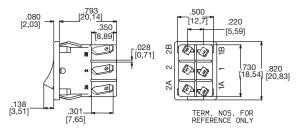


Dimensions are shown: Inches (mm) Specifications and dimensions subject to change

Miniature Illuminated Power Rocker Switches

			SWITCH FUNCTION		CONNECTED TERMINALS		
			POS. 1	POS. 2	POS. 1	POS. 2	
NO. POLES	MODEL NO.	AMP RATING*	4		4		SCHEMATIC
SP	DM14	3	ON	OFF	1-1A	OPEN	3
	DM54	10					SPST 1 1A 4
	DM24	3					1 2 3 J
DP	DM64	10	ON	OFF	1-1A, 2-2A	OPEN	DPST 1A 2A 4

DPDT



Actuator shown in pos. 1 – 'ON' position. SPST MODELS (D M14 & DM54) OMIT TERM INALS 2 & 2A.

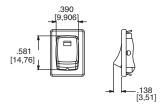
Part number shown: DM24J72S205Q3

^{*} RATINGS: see page G-69.



ACTUATOR ---

J7 ROCKER WITH COLORLESS LED WINDOW

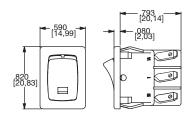


OPTION CODE	ACTUATOR COLOR				
2	BLACK				
1	WHITE				

NOTE: Other colors available, consult Customer Service Center.

HOUSING STYLE/COLOR

\$2 SNAP-IN, BLACK



NOTE: Housing finish: matte. Other colors available, consult Customer Service Center.

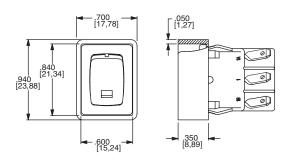


Dimensions are shown: Inches (mm) Specifications and dimensions subject to change

Miniature Illuminated Power Rocker Switches

HOUSING STYLE/COLOR

G2 ACTUATOR GUARD, BLACK





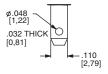
'S2' & 'G2' housing style

NOTE: Blank insert available for SP models only, see page H-80.

· ·		
PANEL THICKNESS	DIM 'A' 'S2' & 'G2' HOUSING STYLES	DIM 'A' with 'G2' option SP MODELS ONLY
.030049 (0,76) (1,24)	0.756 (19,20)	0.764 (19,41)
.049079 (1,24) (2,01)	0.764 (19,41)	0.780 (19,81)
.079118 (2,01) (3,00)	.780 (19,81)	n/a

TERMINATIONS

05 QUICK CONNECT



CONTACT MATERIAL

OPTION CODE	CONTACT AND TERMINAL MATERIAL	RATINGS					
	SILVER 1,2	SILVER 1,2		GP (general purpose)	3 AMPS @ 125 V AC; 2 AMPS @ 250 V AC.		
Q	G SIEVEIT	POWER		R (resistive)	3 AMPS 30 VDC 10,000 cycles		
			DM54, DM64:	GP (general purpose)	10 AMPS @ 125 V AC; 5 AMPS @ 250 V AC.		
				R (resistive)	10 AMPS 30 VDC 10,000 cycles		

^{*} Note: See Technical Data section of this catalog for RoHS compliant and compatible definitions and specifications.

² STATIONARY CONTACTS & TERMINALS: Copper or brass, silver plated.

NOTE: Any models supplied with Q contact material are RoHS compliant.



LED COLOR

						RECOMMENDED RESISTOR @ VOLTAGE		
OPTION CODE	LED COLOR	FORWARD V _{FD}	CURRENT L _{LED}	REVERSE V _R	INTENSITY M _{CD}	5V	12V	24V
3	Red	2.1	10	4V	1.6 typ.	270	1K	2.2K
4	Amber	2.2	20	4V	2.5 typ.	150	510	1.2K
6	Green	2.1	20	4V	2.0 typ.	150	510	1.2K



Dimensions are shown: Inches (mm)



Specifications and dimensions subject to change

¹ MOVABLE CONTACTS: DM14 and DM24 models: Copper, silver plated. DM54 and DM64 models: Coin silver, silver plated.

DM Series

PART NO.

057190200

Finish: Matte

Material: Zinc nylon 6/6

Miniature Illuminated Power Rocker Switches

AVAILABLE HARDWARE

-.589 -(14,96) - .820 -(20,83) .080 -.220 (5,59) .358 (9,09) 730 - .500 **-**(12**,**70) (18,54) - .822 -(20,88)

Recessed Bracket

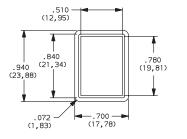


PART NO.

599D02000

Material: 6/6 Nylon Finish: Matte

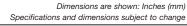
Actuator Guard



-.350 (8,89)

PART NO. 104C22000

Material: PBT thermoplastic Finish: Matte





G

Mouser Electronics

Authorized Distributor

Click to View Pricing, Inventory, Delivery & Lifecycle Information:

C&K Components:

DM61J1TB205Q

C&K Switches:

<u>DM61-J1-2-S2-05-Q</u> 104C22000 216C00000 599D02000 <u>DM54J72B205Q6</u> <u>DM24J72B205Q6</u> <u>DM64J72B205Q3</u> DM54J72G205Q6 DM22J12G205DQ DM24J71G205Q4 DM14J72G205Q6