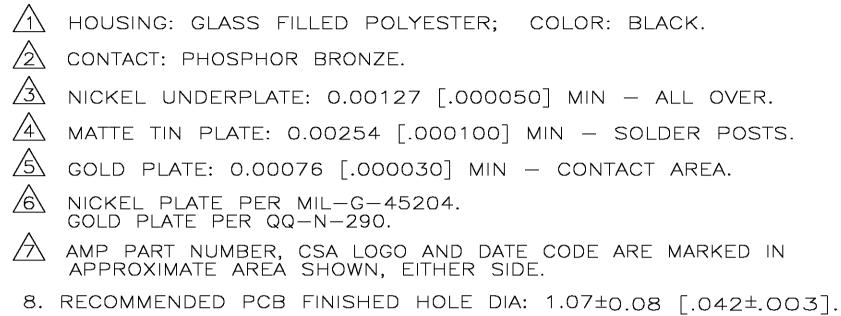
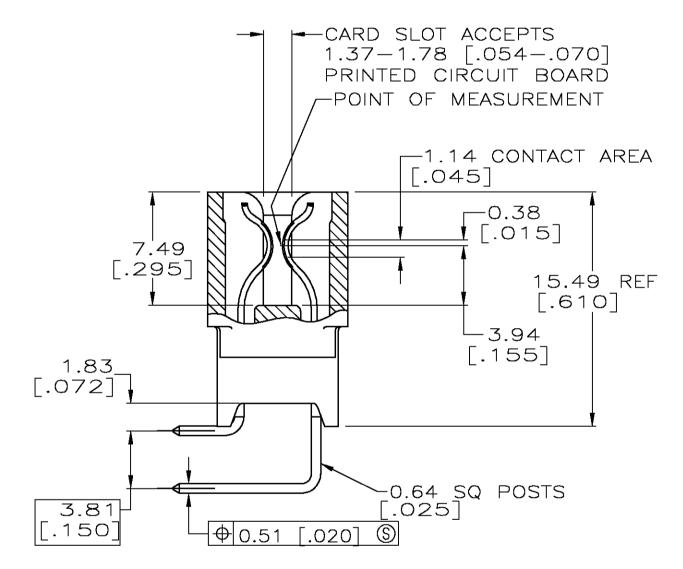
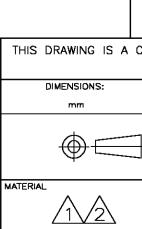


AMP 4805 REV 31MAR2000



3





|    | 2  |           |     | 1                            |    |      |    |     |      |
|----|----|-----------|-----|------------------------------|----|------|----|-----|------|
|    |    | REVISIONS |     |                              |    |      |    |     |      |
| GP | 00 | Р         | LTR | DESCRIPTION                  |    | DATE |    | DWN | APVD |
|    |    |           | А   | RELEASED PER EC 0S12-0473-04 | 14 | JUN  | 05 | AWF | AWF  |

 $\triangle$  NICKEL UNDERPLATE: 0.00127 [.000050] MIN – ALL OVER. A MATTE TIN PLATE: 0.00254 [.000100] MIN - SOLDER POSTS. ▲ GOLD PLATE: 0.00076 [.000030] MIN - CONTACT AREA.

> 12.70 17.78 19.05 21.84 5650118-3 5 6 [.750] [.860] [.500] [.700] 29.21 27.94 22.96 32.00 5650118-2 9 10 [1.100] [.900] [1.150] [1.260] 41.91 35.56 40.64 44.70 5650118-1 14 15 [1.400] [1.600] [1.650] [1.760] NO OF POSN PART Х С В D А NUMBER JWN AL FRANTUM 14 JUN 05 THIS DRAWING IS A CONTROLLED DOCUMENT. **tyco** Electronics Tyco Electronics Corporation AL FRANTUM Harrisburg, Pa 17105—3608 TOLERANCES UNLESS OTHERWISE SPECIFIED: CONNECTOR ASSEMBLY, PRODUCT SPEC STANDARD EDGE II, 108-9039 APPLICATION SPEC 2.54 [.100] SIZE CAGE CODE DRAWING NO RESTRICTED TO A1 00779 **C=**5650118 \_\_\_\_ 3 4 5 6 CUSTOMER DRAWING

Α

SCALE 4:1 SHEET OF 1 REV A

В

С

## **Mouser Electronics**

Authorized Distributor

Click to View Pricing, Inventory, Delivery & Lifecycle Information:

TE Connectivity: 5650118-2