

Size $10.4 \times 10.4 \times 4.8$ (mm)

Series/Type: B82464G4 Date: June 2012

© EPCOS AG 2015. Reproduction, publication and dissemination of this publication, enclosures hereto and the information contained therein without EPCOS' prior express consent is prohibited.

EPCOS AG is a TDK Group Company.

Size 10.4 x 10.4 x 4.8 (mm)

Rated inductance 0.82 ... 1000 µH Rated current 0.34 ... 7.6 A

Construction

- Ferrite core
- Magnetically shielded
- Winding: enamel copper wire
- Winding welded to terminals

Features

- Temperature range up to +150 °C
- High rated current
- Low DC resistance
- Suitable for lead-free reflow soldering as referenced in JEDEC J-STD 020D
- Qualified to AEC-Q200
- RoHS-compatible

Applications

- Filtering of supply voltages
- Coupling, decoupling
- DC/DC converters
- Automotive electronics
- Industrial electronics

Terminals

- Base material CuFe2P
- Layer composition Ag, Sn (lead-free)
- Electro-plated

Marking

- Marking on component: Manufacturer, L value (nH, coded), L tolerance (coded), manufacturing date (YWWD), two last digits of work order
- Minimum data on reel: Manufacturer, ordering code, L value, quantity, date of packing

Delivery mode and packing unit

- 16-mm blister tape, wound on 330-mm Ø reel
- Packing unit: 750 pcs./reel





B82464G4

2 06/12

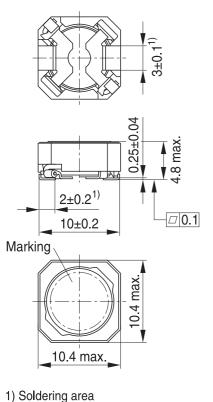
SMD

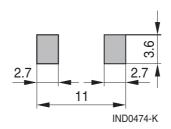


Size 10.4 x 10.4 x 4.8 (mm)

<u>SMD</u>

Dimensional drawing and layout recommendation





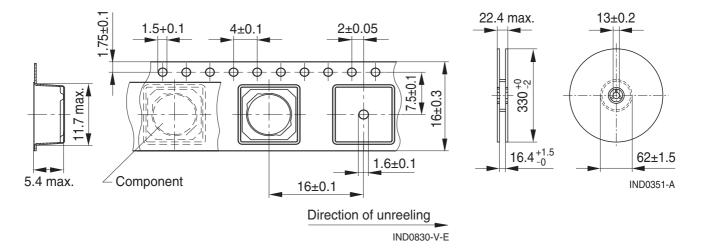
IND0477-H-E

Dimensions in mm

Taping and packing

Blister tape





Dimensions in mm

B82464G4



B82464G4

SMT power inductors

Size 10.4 x 10.4 x 4.8 (mm)

<u>SMD</u>

Technical data and measuring conditions

Rated inductance L _R	Measured with impedance analyzer Agilent 4294A at frequency f_L , 0.1 V, +20 °C			
Rated temperature T _R	+85 °C			
Rated current I _R	Max. permissible DC with temperature increase of \leq 40 K at rated temperature			
Saturation current I _{sat}	Max. permissible DC with inductance decrease $\Delta L/L_0$ of approx. 10%			
DC resistance R _{max}	Measured at +20 °C			
Solderability (lead-free)	Dip and look method Sn95.5Ag3.8Cu0.7: +(245 \pm 5) °C, (5 \pm 0.3) s Wetting of soldering area \geq 90% (based on IEC 60068-2-58)			
Resistance to soldering heat	-260 °C, 40 s (as referenced in JEDEC J-STD 020D)			
Climatic category	55/150/56 (to IEC 60068-1)			
Storage conditions	Mounted: -55 °C +150 °C Packaged: -25 °C +40 °C, ≤ 75% RH			
Weight	Approx. 2 g			

4



B82464G4

SMT power inductors

Size 10.4 x 10.4 x 4.8 (mm)

<u>SMD</u>

Characteristics and ordering codes

L _R	Tolerance	fL	I _R	I _{sat}	R _{max}	Ordering code
μH		MHz	А	А	Ω	
0.82	±20% ≙ M	0.1	7.60	10.3	0.007	B82464G4821M000
1.0		0.1	7.50	10.0	0.007	B82464G4102M000
1.5		0.1	7.00	8.50	0.009	B82464G4152M000
2.2		0.1	6.50	7.00	0.010	B82464G4222M000
3.3		0.1	5.50	5.90	0.012	B82464G4332M000
4.7		0.1	4.90	5.20	0.015	B82464G4472M000
6.8		0.1	4.30	4.60	0.020	B82464G4682M000
10		0.1	3.40	3.50	0.030	B82464G4103M000
15		0.1	2.75	3.10	0.040	B82464G4153M000
22		0.1	2.25	2.50	0.052	B82464G4223M000
33		0.1	1.85	2.10	0.075	B82464G4333M000
47		0.1	1.55	1.80	0.095	B82464G4473M000
68		0.1	1.30	1.45	0.13	B82464G4683M000
100		0.1	1.05	1.15	0.22	B82464G4104M000
150		0.1	0.85	0.90	0.32	B82464G4154M000
220		0.1	0.70	0.75	0.44	B82464G4224M000
330		0.1	0.59	0.65	0.65	B82464G4334M000
470		0.1	0.50	0.55	0.93	B82464G4474M000
680		0.1	0.42	0.46	1.30	B82464G4684M000
1000		0.1	0.34	0.35	2.20	B82464G4105M000

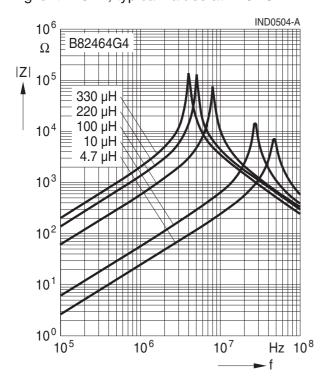
Sample kit available. Ordering code: B82464X004 For more information refer to chapter "Sample kits".



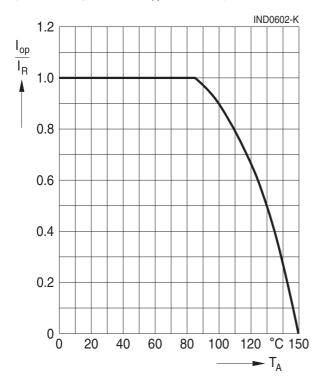
Size 10.4 x 10.4 x 4.8 (mm)

<u>SMD</u>

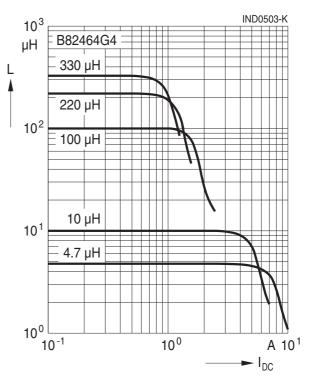
Impedance IZI versus frequency f measured with impedance analyzer Agilent 4294A, typical values at +20 °C



Current derating I_{op}/I_R versus ambient temperature T_A (rated temperature $T_B = +85 \ ^\circ C$)



Inductance L versus DC load current I_{DC} measured with LCR meter Agilent 4275A, typical values at +20 °C



6 06/12

B82464G4



Cautions and warnings

- Please note the recommendations in our Inductors data book (latest edition) and in the data sheets.
 - Particular attention should be paid to the derating curves given there.
 - The soldering conditions should also be observed. Temperatures quoted in relation to wave soldering refer to the pin, not the housing.
- If the components are to be washed varnished it is necessary to check whether the washing varnish agent that is used has a negative effect on the wire insulation, any plastics that are used, or on glued joints. In particular, it is possible for washing varnish agent residues to have a negative effect in the long-term on wire insulation.

Washing processes may damage the product due to the possible static or cyclic mechanical loads (e.g. ultrasonic cleaning). They may cause cracks to develop on the product and its parts, which might lead to reduced reliability or lifetime.

- The following points must be observed if the components are potted in customer applications:
 - Many potting materials shrink as they harden. They therefore exert a pressure on the plastic housing or core. This pressure can have a deleterious effect on electrical properties, and in extreme cases can damage the core or plastic housing mechanically.
 - It is necessary to check whether the potting material used attacks or destroys the wire insulation, plastics or glue.
 - The effect of the potting material can change the high-frequency behaviour of the components.
- Ferrites are sensitive to direct impact. This can cause the core material to flake, or lead to breakage of the core.
- Even for customer-specific products, conclusive validation of the component in the circuit can only be carried out by the customer.



The following applies to all products named in this publication:

- 1. Some parts of this publication contain statements about the suitability of our products for certain areas of application. These statements are based on our knowledge of typical requirements that are often placed on our products in the areas of application concerned. We nevertheless expressly point out that such statements cannot be regarded as binding statements about the suitability of our products for a particular customer application. As a rule, EPCOS is either unfamiliar with individual customer applications or less familiar with them than the customers themselves. For these reasons, it is always ultimately incumbent on the customer to check and decide whether an EPCOS product with the properties described in the product specification is suitable for use in a particular customer application.
- 2. We also point out that in individual cases, a malfunction of electronic components or failure before the end of their usual service life cannot be completely ruled out in the current state of the art, even if they are operated as specified. In customer applications requiring a very high level of operational safety and especially in customer applications in which the malfunction or failure of an electronic component could endanger human life or health (e.g. in accident prevention or life-saving systems), it must therefore be ensured by means of suitable design of the customer application or other action taken by the customer (e.g. installation of protective circuitry or redundancy) that no injury or damage is sustained by third parties in the event of malfunction or failure of an electronic component.
- 3. The warnings, cautions and product-specific notes must be observed.
- 4. In order to satisfy certain technical requirements, some of the products described in this publication may contain substances subject to restrictions in certain jurisdictions (e.g. because they are classed as hazardous). Useful information on this will be found in our Material Data Sheets on the Internet (www.epcos.com/material). Should you have any more detailed questions, please contact our sales offices.
- 5. We constantly strive to improve our products. Consequently, the products described in this publication may change from time to time. The same is true of the corresponding product specifications. Please check therefore to what extent product descriptions and specifications contained in this publication are still applicable before or when you place an order.

We also **reserve the right to discontinue production and delivery of products**. Consequently, we cannot guarantee that all products named in this publication will always be available. The aforementioned does not apply in the case of individual agreements deviating from the foregoing for customer-specific products.

- 6. Unless otherwise agreed in individual contracts, all orders are subject to the current version of the "General Terms of Delivery for Products and Services in the Electrical Industry" published by the German Electrical and Electronics Industry Association (ZVEI).
- 7. The trade names EPCOS, BAOKE, Alu-X, CeraDiode, CeraLink, CSMP, CSSP, CTVS, DeltaCap, DigiSiMic, DSSP, FilterCap, FormFit, MiniBlue, MiniCell, MKD, MKK, MLSC, MotorCap, PCC, PhaseCap, PhaseCube, PhaseMod, PhiCap, SIFERRIT, SIFI, SIKOREL, SilverCap, SIMDAD, SiMic, SIMID, SineFormer, SIOV, SIP5D, SIP5K, ThermoFuse, WindCap are trademarks registered or pending in Europe and in other countries. Further information will be found on the Internet at www.epcos.com/trademarks.

Mouser Electronics

Authorized Distributor

Click to View Pricing, Inventory, Delivery & Lifecycle Information:

EPCOS / TDK:

 B82464G4102M
 B82464G4103M
 B82464G4104M
 B82464G4105M
 B82464G2103M000
 B82464G2153M000

 B82464G2333M000
 B82464G2683M000
 B82464G2154M000
 B82464G2334M000
 B82464G4152M
 B82464G4152M
 B82464G4152M
 B82464G2473M

 B82464G4154M
 B82464G223M
 B82464G2224M
 B82464G2472M
 B82464G2473M

 B82464G4222M
 B82464G4223M
 B82464G4224M
 B82464G4332M
 B82464G4333M

 B82464G4472M
 B82464G4473M
 B82464G44682M
 B82464G4683M
 B82464G4684M

 B82464G2173M000
 B82464G2272M
 B82464G2152M
 B82464G2821M
 B82464G2821M
 B82464G2222M

 B82464G2122M
 B82464G2272M
 B82464G2152M
 B82464G2821M
 B82464G2821M
 B82464G2222M

 B82464G2122M
 B82464G2202M
 B82464G2332M
 B82464G2821M
 B82464G2102M

 B82464G2122M
 B82464G2682M
 B82464G2152M
 B82464G2102M
 B82464G2102M

 B82464G2752M
 B82464G2682M
 B82464G2152M000
 B82464G4102M000
 B82464G4105M000
 B82464G4332M000

 B82464G2752M
 B82464G2682M
 B82464G2682M