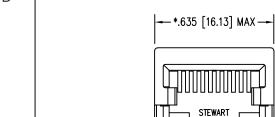
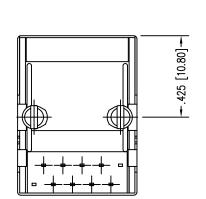
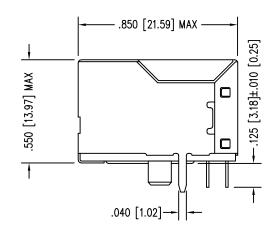
DATE	REV	ECN	APP'D. BY
3-8-16	A4	10596	TRM
8-25-17	A 5	11072	TRM

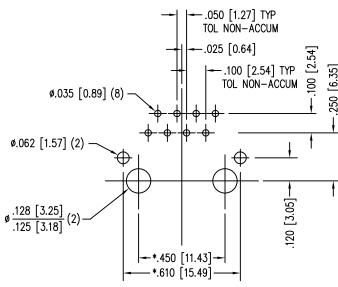
В

Α









P.C.B. RECOMMENDED HOLE LAYOUT SEEN FROM COMPONENT SIDE TOLERANCE ±.003 [0.08] UNLESS OTHERWISE SPECIFIED

NOTES:

- 1. CONNECTOR MATERIALS: HOUSING: THERMOPLASTIC UL94 V-0 CONTACTS/SHIELD: COPPER ALLOY SHIELD PLATING: NICKEL OR TIN CONTACT PLATING: SELECTIVE GOLD IN CONTACT AREA SEE CHART FOR PART NUMBER
- 2. FOR PRODUCT SPECIFICATIONS SEE PR022-01.
- 3. DIMENSIONS AND TOLERANCES COMPLY WITH TIA-1096 STANDARD.

30 MICRO-INCHES [0.76um]	SS-640810S-A-NF
CONTACT PLATING IN MATING AREA	PART NUMBER

DRAWING IS SUBJECT TO CHANGE WITHOUT NOTICE RoHS DIMENSIONS: INCHES [METRIC] UNLESS OTHERWISE SPECIFIED TOLERANCES ARE ±.005 [0.13] ANGLES ARE ± 1' SHEET NO.

THIRD ANGLE PROJECTION

DO NOT SCALE DRAWING

1 OF 1

	SIEWCI CONNECTOR
~%************************************	a bel group

11118 Susquehanna Trail South Glen Rock, PA 17327-9199 (717) 235-7512

http://www.stewartconnector.com

EIGHT POSITION, EIGHT CONTACT, SHIELDED JACK

NON-FLANGED THIS DRAWING AND THE SUBJECT MATTER SHOWN THEREON ARE CONFIDENTIAL AND THE PROPRIETARY PROPERTY OF

STEWART CONNECTOR AND SHALL NOT BE REPRODUCED, COPIED, OR USED IN ANY MANNER WITHOUT PRIOR WRITTEN CONSENT OF STEWART CONNECTOR. ONE OR MORE U.S. PATENT MAY APPLY TO THIS PRODUCT. FOR DETAILS, PLEASE VISIT: HTTP: //BELFUSE.COM/STEWART/STEWART_PATENTS/

1	DRN BY:	KRL	DATE 1/	30/0	06
N NTS	APPD BY:	JM	1-31-06		
,	DWG NO.	CT640203		REV.	A5

AutoCAD

Mouser Electronics

Authorized Distributor

Click to View Pricing, Inventory, Delivery & Lifecycle Information:

Bel:

SS-640810S-A-NF