
SURFACE MOUNT LED WHITE, 0805 PACKAGE

BIVAR



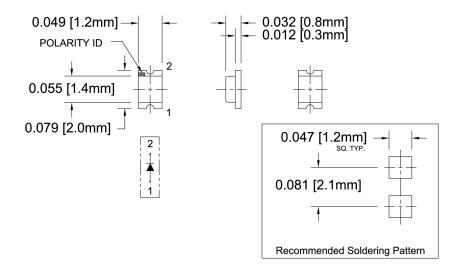
- Industry Standard 0805 Package
- **♦** RoHS Compliant
- Small Package and Footprint
- **♦ Diffused Lens**
- ♦ Wide Viewing Angle
- ♦ Ideal for Status Indication, Display, and Backlighting



Bivar Surface Mount 0805 package LED may be used in nearly any indication application. The miniature package is ideal for small scale applications such as general indication and backlighting. Low power consumption and excellent long life reliability are suitable for battery powered equipment. Bivar offers diffused LED lens for uniform light output. Wide variety of wavelength and intensity combinations are available to meet any illumination need. The SM0805 LED is packaged in standard tape and reels for pick and place assemblies.

Part Number	Material	Emitted Color	Chromaticity Coordinates	Lens Appearance	Luminous Intensity (mcd) TYP.	Viewing Angle	
SM0805UWC	InGaN	WHITE	X = .30, Y = .30	Diffused	450	130°	

Outline Dimensions



Outline Drawings Notes:

- 1. All dimensions are in inches [millimeters].
- 2. Standard tolerance: ±0.010" unless otherwise noted.







Bivar reserves the right to make changes at any time without notice

SURFACE MOUNT LED WHITE, 0805 PACKAGE



Absolute Maximum Ratings

T_A = 25°C unless otherwise noted

Power Dissipation	100 mW
Forward Current (DC)	25 mA
Peak Forward Current ¹	100 mA
Reverse Voltage	5 V
Operating Temperature Range	-30 ~ +80°C
Storage Temperature Range	-40 ~ +85°C
Lead Soldering Temperature (3 mm from the base of the epoxy bulb) ²	260°C

Notes: 1. 10% Duty Cycle, Pulse Width ≤ 0.1 msec.

2. Solder time less than 5 seconds at temperature extreme.

Electrical / Optical Characteristics

 $T_A = 25^{\circ}C \& I_F = 20 \text{ mA}$ unless otherwise noted

Part Number	Forward Voltage (V) ¹		Recommend Forward Current (mA)		Reverse Current (µA)	Dominant Wavelength (nm) ²		Luminous Intensity Iv (mcd)			Viewing Angle 2 O ½ (deg)			
	MIN	TYP	MAX	MIN	TYP	MAX	MAX	MIN	TYP	MAX	MIN	TYP	MAX	TYP
SM0805UWC	/	3.3	4.2	/	20	/	10	n/a	n/a	n/a	285	450	/	130

Notes: 1. Tolerance of forward voltage: ±0.05V. 2. Tolerance of dominant wavelength: ±1.0nm.

SURFACE MOUNT LED WHITE, 0805 PACKAGE



Typical Electrical / Optical Characteristics

 $T_A = 25$ °C unless otherwise noted

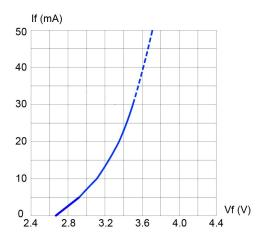


Fig. 1 Forward Current vs. Forward Voltage

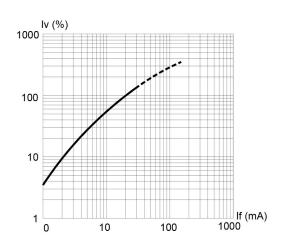


Fig. 2 Relative Luminous Intensity vs. Forward Current

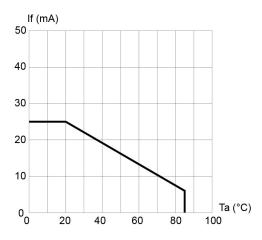


Fig. 3 Forward Current vs. Temperature

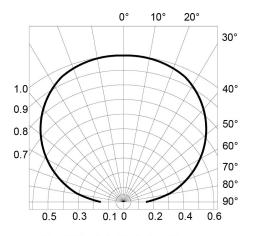


Fig. 4 Directivity Radiation Diagram

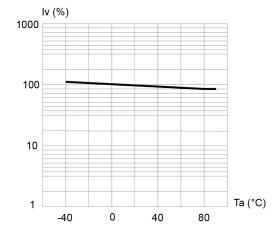


Fig. 5 Relative Luminous Intensity vs. Ambient Temperature

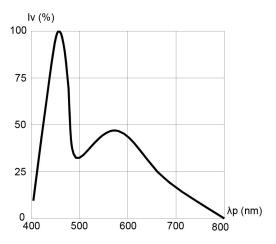
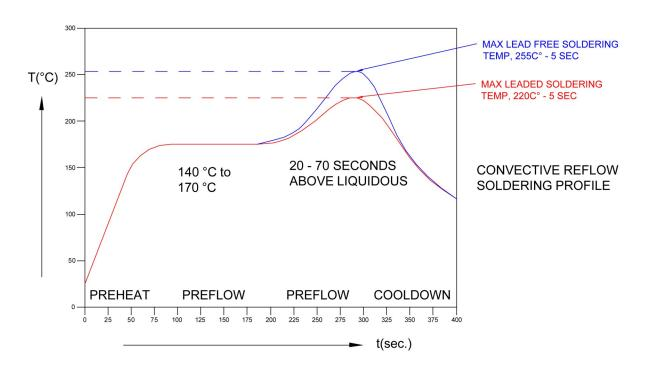


Fig. 6 Relative Luminous Intensity vs. Wavelength



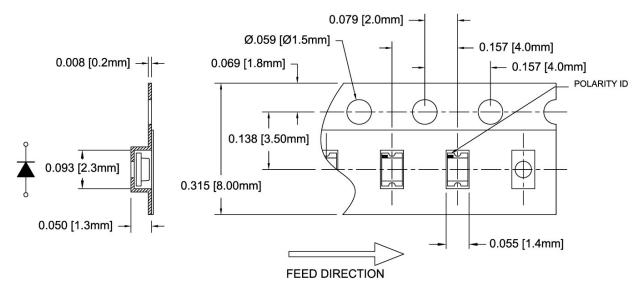
EREKERIA BERKERA B

Recommended Soldering Conditions



Tape and Reel Dimensions

Note: 4000 pcs/Reel

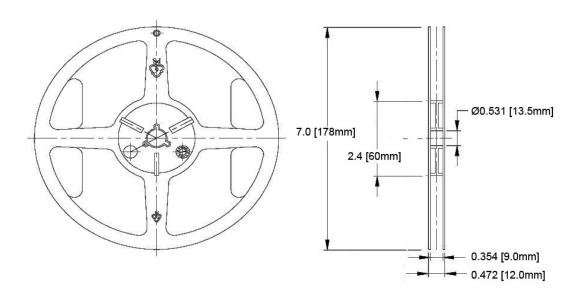


Outline Drawings Notes:

- All dimensions are in inches [millimeters].
 Standard tolerance: ±0.010" unless otherwise noted.

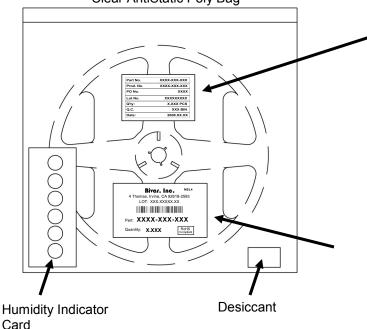
SURFACE MOUNT LED WHITE, 0805 PACKAGE





Packaging and Labeling Plan Note: 1 Reel / Bag

Vacuum and Heat Sealed Clear AntiStatic Poly Bag



Outline Drawings Notes:

1. All dimensions are in inches [millimeters]

2. Standard tolerance unless otherwise noted: X.XXX ± 0.010"

X.X ± 0.1

Part No.	XXXX-XXX-XXX
Prod. No.	XXXX-XXX-XXX
PO No.	XXXX
Lot No.	XXXXXXXX
Q'ty:	X.XXX PCS
Q.C.	XXX BIN
Date:	2008.XX.XX

Internal Quality Control

Bivar. Inc.

MSL4

4 Thomas, Irvine, CA 92618-2593 LOT: XXX.XXXXXXXX



Part: XXXX-XXX

Quantity: X.XXX

RoHS Compliant

Bivar Standard Packaging Label